SIEMENS

Data sheet US2:LCE04C202240A



Electrically held lighting contactor, (convertible to mech. held), Amp rating 30A (tungsten 20A), 2 N.C. / 2 N.O. poles, 230-240V 60Hz/220V 50Hz coil, Noncombination type, Encl NEMA type 4X 304 S-Steel, Water/dust tight noncorrosive

design of the product special product feature Electrically held lighting contactor (convertible to mechanically held) special product feature Electrically held convertible to mechanically held; Power poles convertible between NO and NC General technical data weight [Ib] Height x Width x Depth [in] 16 x 13 x 6 in NA for enclosed products Installation altitude [It] at height above sea level maximum ambient temperature [I*F] • during storage • during operation ambient temperature • during operation 2-2 +49 "F • during operation 2-3 +65 "C country of origin USA Contactor size of contactor number of NO contacts for main contacts 2 poparating voltage for main current circuit at AC at 60 Hz maximum Type of main contacts mechanical service life (operating cycles) of the main contacts stypical contact rating of the main contacts of lightling contactor • with electronic ballast [LED driver] (1 pole per 1 phase) rated value • at tungsten (2 poles per 4 phase) rated value • at tungsten (3 poles per 5 phase) rated value • at ballast (2 poles per 1 phase) rated value • at ballast (2 poles per 1 phase) rated value • at trunsitive load (3 poles per 5 phase) rated value • at tresistive load (2 poles per 1 phase) rated value • at resistive load (2 poles per 1 phase) rated value • at resistive load (2 poles per 1 phase) rated value • at resistive load (2 poles per 1 phase) rated value • at resistive load (3 poles per 3 phases) rated value • at resistive load (2 poles per 1 phase) rated value • at resistive load (3 poles per 3 phases) rated value • at resistive load (3 poles per 4 phase) rated value • at resistive load (3 poles per 4 phase) rated value • at resistive load (3 poles per 3 phases) rated value • at resistive load (3 poles per 4 phase) rated value • at resistive load (3 poles per 4 phase) rated value • at resistive load (3 poles per 4 phase) rated value • at resistive load (3 poles per 4 phase) r	product brand name	Class LC
Special product feature General technical data weight [tb] 20 lb Height x Width x Depth [in] 16 x 13 x 6 in touch protection against electrical shock NA for enclosed products installation altitude [ft] at height above sea level maximum 6560 ft ambient temperature [FF] -	design of the product	Electrically held lighting contactor (convertible to mechanically held)
weight [ib] 20 lb Height x Width x Depth [in] 16 x 13 x 6 in 10uch protection against electrical shock NA for enclosed products installation altitude [it] at height above sea level maximum 6560 ft ambient temperature [F] - • during storage - 22 + 149 °F • during operation13 + 104 °F ambient temperature • during storage - 30 + 65 °C • during operation - 25 + 40 °C country of origin USA Contactor Size of contactor Size of contactor and contacts for main contacts 2 number of NC contacts for main contacts 2 number of NC contacts for main contacts 3 Doparating voltage for main current circuit at AC at 60 Hz maximum Type of main contacts Silver alloy, double break mechanical service life (operating cycles) of the main contacts bypical contact rating of the main contacts of lighting contactor • with electronic ballast [LED driver] (1 pole per 1 phase) rated value • at tungsten (2 poles per 1 phase) rated value • at tungsten (2 poles per 1 phase) rated value • at tungsten (2 poles per 3 phases) rated value • at ballast (1 pole per 1 phase) rated value • at ballast (2 poles per 3 phases) rated value • at ballast (2 poles per 7 phase) rated value • at ballast (2 poles per 7 phase) rated value • at ballast (3 poles per 3 phases) rated value • at tresistive load (1 pole per 1 phase) rated value • at resistive load (1 pole per 1 phase) rated value • at resistive load (2 poles per 3 phases) rated value • at resistive load (2 poles per 7 phase) rated value • at resistive load (3 poles per 3 phases) rated value • at resistive load (3 poles per 3 phases) rated value • at resistive load (3 poles per 3 phases) rated value • at resistive load (3 poles per 3 phases) rated value • at resistive load (3 poles per 3 phases) rated value • at resistive load (3 poles per 3 phases) rated value • at resistive load (3 poles per 3 phases) rated value • at resistive load (3 poles per 3 phases) rated value • at resistive load (5 poles per 6 phases) rated value • at resistive load (5 poles per 6 phases) rated value • a	special product feature	
Height x Witht x Depth [in] touch protection against electrical shock	General technical data	
touch protection against electrical shock installation allitude [ft] at height above sea level maximum ambient temperature • during storage • during operation -13 +104 "F • during operation -25 +40 "C country of origin USA Contactor size of contactor number of NC contacts for main contacts 2 number of NC contacts for main contacts 2 number of NC contacts for main contacts 2 operating voltage for main current circuit at AC at 60 Hz maximum Type of main contacts silver alloy, double break 100000 100000 10000000000000000000	weight [lb]	20 lb
installation altitude [ft] at height above sea level maximum ambient temperature [*F] • during storage • during operation • 25 +40 °C country of origin USA Contactor size of contactor size of contacts for main contacts 2 number of NO contacts for main contacts 2 number of NC contacts for main current circuit at AC at 60 Hz maximum Type of main contacts silver alloy, double break contact rating of the main contacts of lighting contactor • with electronic ballast [LED driver] (1 pole per 1 phase) rated value • at tungsten (2 poles per 1 phase) rated value • at tungsten (3 poles per 3 phases) rated value • at ballast (1 pole per 1 phase) rated value • at ballast (2 poles per 1 phase) rated value • at ballast (3 poles per 1 phase) rated value • at ballast (1 pole per 1 phase) rated value • at ballast (2 poles per 1 phase) rated value • at ballast (3 poles per 3 phases) rated value • at ballast (3 poles per 1 phase) rated value • at ballast (3 poles per 1 phase) rated value • at ballast (3 poles per 1 phase) rated value • at tallast (3 poles per 1 phase) rated value • at ballast (3 poles per 1 phase) rated value • at ballast (3 poles per 1 phase) rated value • at tresistive load (1 pole per 1 phase) rated value • at resistive load (2 poles per 1 phase) rated value • at resistive load (3 poles per 3 phases) rated value • at resistive load (3 poles per 3 phases) rated value • at resistive load (3 poles per 3 phases) rated value • at resistive load (3 poles per 3 phases) rated value • at resistive load (3 poles per 3 phases) rated value • at resistive load (3 poles per 3 phases) rated value • at resistive load (3 poles per 3 phases) rated value • at resistive load (3 poles per 3 phases) rated value • at resistive load (3 poles per 3 phases) rated value • at resistive load (3 poles per 3 phases) rated value • at resistive load (3 poles per 4 phase) rated value	Height x Width x Depth [in]	16 × 13 × 6 in
ambient temperature ["F] • during storage • during storage • during operation ambient temperature • during storage • during operation ambient temperature • during storage • during operation country of origin USA USA Contactor size of contactor size of contacts for main contacts poerating voltage for main contacts 2 number of NC contacts for main contacts 2 number of NC contacts for main contacts 30 Amp contact side of contacts for main contacts 2 number of NC contacts for main contacts 30 V maximum Type of main contacts Silver alloy, double break mechanical service life (operating cycles) of the main contacts typical contact rating of the main contacts of lighting contactor • with electronic ballast [LED driver] (1 pole per 1 phase) rated value • at tungsten (1 pole per 1 phase) rated value • at tungsten (3 poles per 3 phases) rated value • at tungsten (3 poles per 3 phases) rated value • at ballast (1 pole per 1 phase) rated value • at ballast (2 poles per 1 phase) rated value • at ballast (2 poles per 1 phase) rated value • at ballast (3 poles per 3 phases) rated value • at ballast (2 poles per 1 phase) rated value • at resistive load (1 pole per 1 phase) rated value • at resistive load (2 poles per 1 phase) rated value • at resistive load (2 poles per 1 phase) rated value • at resistive load (2 poles per 1 phase) rated value • at resistive load (3 poles per 3 phases) rated value • at resistive load (3 poles per 3 phases) rated value • at resistive load (3 poles per 3 phases) rated value • at resistive load (3 poles per 3 phases) rated value • at resistive load (3 poles per 3 phases) rated value • at resistive load (6 poles per 1 phase) rated value • at resistive load (7 pole per 1 phase) rated value • at resistive load (8 poles per 1 phase) rated value • at resistive load (9 poles per 1 phase) rated value • at resistive load (9 poles per 1 phase) rated value • at resistive load (9 poles per 1 phase) rated value • at resistive load (9 poles per 1 phase) rated	touch protection against electrical shock	NA for enclosed products
• during storage • during operation ambient temperature • during storage • during operation 2-25 +40 °C country of origin USA Contactor size of contactor number of NC contacts for main contacts 2 coperating voltage for main current circuit at AC at 60 Hz maximum Type of main contacts sive of contactor 1000000	installation altitude [ft] at height above sea level maximum	6560 ft
 during operation -13 +104 "F ambient temperature during storage during operation -25 +40 "C country of origin USA Contactor size of contactor number of NC contacts for main contacts quering voltage for main current circuit at AC at 60 Hz maximum Type of main contacts mechanical service life (operating cycles) of the main contacts typical contact rating of the main contacts of lighting contactor with electronic ballast [LED driver] (1 pole per 1 phase) rated value at tungsten (1 pole per 1 phase) rated value at tungsten (2 poles per 1 phase) rated value at tungsten (3 poles per 3 phases) rated value at ballast (2 poles per 1 phase) rated value at ballast (1 pole per 1 phase) rated value at ballast (2 poles per 1 phase) rated value at ballast (1 pole per 1 phase) rated value at ballast (2 poles per 1 phase) rated value at ballast (3 poles per 3 phases) rated value at ballast (4 pole per 1 phase) rated value at ballast (5 poles per 1 phase) rated value at ballast (3 poles per 3 phases) rated value at resistive load (1 pole per 1 phase) rated value at resistive load (2 poles per 1 phase) rated value at resistive load (3 poles per 3 phases) rated value at resistive load (3 poles per 3 phases) rated value at resistive load (3 poles per 3 phases) rated value and 6600V 2p 1ph at resistive load (3 poles per 3 phases) rated value and 6600V 2p 1ph at resistive load (3 poles per 3 phases) rated value and 6600V 2p 1ph at resistive load (3 poles per 3 phases) rated value and 6600V 2p 1ph at resistive load (3 poles per 3 phases) rated value and 6600V 2p 1ph and 6600V 2p 1ph and 700V 200V 2ph and 700V 20	ambient temperature [°F]	
ambient temperature • during storage • during operation -25 +40 °C country of origin USA Contactor size of contactor number of NO contacts for main contacts 2 number of NC contacts for main current circuit at AC at 60 Hz maximum Type of main contacts size of contactor size of contacts for main contacts 2 number of NC contacts for main current circuit at AC at 60 Hz maximum Type of main contacts silver alloy, double break 100000 Silver alloy, double break 100000 100000 10000000000000000000	during storage	-22 +149 °F
• during storage • during operation • during operation • during operation USA Contactor	 during operation 	-13 +104 °F
 • during operation -25 +40 °C country of origin USA Contactor size of contactor number of NO contacts for main contacts 2 number of NC contacts for main contacts 2 operating voltage for main current circuit at AC at 60 Hz maximum Type of main contacts mechanical service life (operating cycles) of the main contacts independent of the main contacts of lighting contacts with electronic ballast [LED driver] (1 pole per 1 phase) rated value at tungsten (1 pole per 1 phase) rated value at tungsten (2 poles per 1 phase) rated value at tungsten (3 poles per 3 phases) rated value at ballast (1 pole per 1 phase) rated value at ballast (2 poles per 1 phase) rated value at ballast (3 poles per 3 phases) rated value at the allast (3 poles per 3 phases) rated value at resistive load (1 pole per 1 phase) rated value at resistive load (2 poles per 1 phase) rated value at resistive load (3 poles per 3 phases) rated value at resistive load (3 poles per 3 phases) rated value at resistive load (3 poles per 3 phases) rated value at resistive load (3 poles per 3 phases) rated value at resistive load (3 poles per 3 phases) rated value and 6600V 2p 1ph at resistive load (3 poles per 3 phases) rated value and 6600V 2p 1ph at resistive load (3 poles per 3 phases) rated value and 6600V 3p 3ph Auxiliary contact number of NC contacts for auxiliary contacts 0 0 	ambient temperature	
country of origin Contactor size of contactor size of contacts size of contacts size of contacts for main contacts coperating voltage for main current circuit at AC at 60 Hz maximum Type of main contacts mechanical service life (operating cycles) of the main contacts with electronic ballast [LED driver] (1 pole per 1 phase) rated value at tungsten (1 pole per 1 phase) rated value at tungsten (2 poles per 3 phases) rated value at ballast (2 poles per 1 phase) rated value at ballast (3 poles per 3 phases) rated value at resistive load (1 pole per 1 phase) rated value at resistive load (2 poles per 1 phase) rated value at resistive load (2 poles per 3 phases) rated value at resistive load (3 poles per 3 phases) rated value at resistive load (3 poles per 3 phases) rated value at resistive load (3 poles per 3 phases) rated value at resistive load (3 poles per 3 phases) rated value at resistive load (3 poles per 3 phases) rated value at resistive load (3 poles per 3 phases) rated value at resistive load (3 poles per 3 phases) rated value at resistive load (3 poles per 3 phases) rated value at resistive load (3 poles per 3 phases) rated value at resistive load (3 poles per 3 phases) rated value at resistive load (3 poles per 3 phases) rated value at resistive load (3 poles per 3 phases) rated value at resistive load (3 poles per 3 phases) rated value at resistive load (3 poles per 3 phases) rated value at resistive load (5 poles per 3 phases) rated value at resistive load (6 poles per 3 phases) rated value at resistive load (7 pole per 1 phase) rated value at resistive load (8 poles per 3 phases) rated value at resistive load (8 poles per 3 phases) rated value at resistive load (8 poles per 3 phases) rated value at resistive load (8 poles per 3 phases) rated value at resistive load (8 poles per 3 phases) rated value at resistive load (9 poles per 1 phase) rated value at resistive load (9 poles per 1 phase) rated value at resistive load (9 poles per 1 phase) rated value at resi	during storage	-30 +65 °C
size of contactor size of contacts for main contacts 2 number of NC contacts for main contacts 2 operating voltage for main current circuit at AC at 60 Hz maximum Type of main contacts mechanical service life (operating cycles) of the main contacts typical contact rating of the main contacts of lighting contactor • with electronic ballast [LED driver] (1 pole per 1 phase) rated value • at tungsten (1 pole per 1 phase) rated value • at tungsten (2 poles per 1 phase) rated value • at tungsten (3 poles per 3 phases) rated value • at ballast (1 pole per 1 phase) rated value • at ballast (2 poles per 1 phase) rated value • at ballast (2 poles per 1 phase) rated value • at tatingstive load (1 pole per 1 phase) rated value • at resistive load (1 pole per 1 phase) rated value • at resistive load (2 poles per 3 phases) rated value • at resistive load (3 poles per 3 phases) rated value • at resistive load (3 poles per 3 phases) rated value • at resistive load (3 poles per 3 phases) rated value • at resistive load (3 poles per 3 phases) rated value • at resistive load (3 poles per 3 phases) rated value • at resistive load (3 poles per 3 phases) rated value • at resistive load (3 poles per 3 phases) rated value • at resistive load (3 poles per 3 phases) rated value • at resistive load (3 poles per 3 phases) rated value • at resistive load (5 poles per 3 phases) rated value • at resistive load (6 poles per 3 phases) rated value • at resistive load (7 pole per 1 phase) rated value • at resistive load (8 poles per 3 phases) rated value number of NC contacts for auxiliary contacts 0 number of NC contacts for auxiliary contacts 0	 during operation 	-25 +40 °C
size of contactor number of NO contacts for main contacts number of NC contacts for main contacts 2 number of NC contacts for main current circuit at AC at 60 Hz maximum Type of main contacts mechanical service life (operating cycles) of the main contacts typical contact rating of the main contacts of lighting contactor • with electronic ballast [LED driver] (1 pole per 1 phase) rated value • at tungsten (1 pole per 1 phase) rated value • at tungsten (2 poles per 1 phase) rated value • at tungsten (3 poles per 3 phases) rated value • at ballast (4 pole per 1 phase) rated value • at ballast (2 poles per 1 phase) rated value • at tesistive load (1 pole per 1 phase) rated value • at resistive load (2 poles per 1 phase) rated value • at resistive load (3 poles per 3 phases) rated value • at resistive load (3 poles per 3 phases) rated value • at resistive load (3 poles per 3 phases) rated value • at resistive load (3 poles per 3 phases) rated value • at resistive load (6 poles per 1 phase) rated value • at resistive load (7 pole per 1 phase) rated value • at resistive load (8 poles per 3 phases) rated value • at resistive load (9 poles per 3 phases) rated value • at resistive load (1 pole per 1 phase) rated value • at resistive load (7 pole per 1 phase) rated value • at resistive load (8 poles per 3 phases) rated value • at resistive load (9 poles per 3 phases) rated value • at resistive load (7 pole per 1 phase) rated value • at resistive load (8 poles per 3 phases) rated value • at resistive load (7 pole per 1 phase) rated value • at resistive load (8 poles per 3 phases) rated value • at resistive load (8 poles per 3 phases) rated value • at resistive load (9 poles per 3 phases) rated value • at resistive load (9 poles per 3 phases) rated value • at resistive load (9 poles per 3 phases) rated value • at resistive load (9 poles per 3 phases) rated value • at resistive load (9 poles per 3 phases) rated value • at resistive load (9 poles per 3 phases) rated value • at resistive	country of origin	USA
number of NO contacts for main contacts number of NC contacts for main current circuit at AC at 60 Hz maximum Type of main contacts mechanical service life (operating cycles) of the main contacts typical contact rating of the main contacts of lighting contactor • with electronic ballast [LED driver] (1 pole per 1 phase) rated value • at tungsten (1 pole per 1 phase) rated value • at tungsten (2 poles per 1 phase) rated value • at tungsten (3 poles per 3 phases) rated value • at ballast (1 pole per 1 phase) rated value • at ballast (1 pole per 1 phase) rated value • at ballast (3 poles per 3 phases) rated value • at ballast (3 poles per 3 phases) rated value • at ballast (3 poles per 1 phase) rated value • at ballast (3 poles per 3 phases) rated value • at ballast (3 poles per 3 phases) rated value • at resistive load (1 pole per 1 phase) rated value • at resistive load (2 poles per 1 phase) rated value • at resistive load (3 poles per 3 phases) rated value • at resistive load (3 poles per 3 phases) rated value • at resistive load (3 poles per 3 phases) rated value • at resistive load (5 poles per 3 phases) rated value • at resistive load (6 poles per 3 phases) rated value • at resistive load (7 poles per 3 phases) rated value • at resistive load (8 poles per 3 phases) rated value • at resistive load (9 poles per 3 phases) rated value • at resistive load (7 poles per 3 phases) rated value • at resistive load (8 poles per 3 phases) rated value • at resistive load (9 poles per 3 phases) rated value • at resistive load (9 poles per 3 phases) rated value • at resistive load (8 poles per 3 phases) rated value • at resistive load (9 poles per 3 phases) rated value • at resistive load (8 poles per 3 phases) rated value • at resistive load (8 poles per 3 phases) rated value	Contactor	
number of NC contacts for main contacts operating voltage for main current circuit at AC at 60 Hz maximum Type of main contacts mechanical service life (operating cycles) of the main contacts typical contact rating of the main contacts of lighting contactor • with electronic ballast [LED driver] (1 pole per 1 phase) rated value • at tungsten (1 pole per 1 phase) rated value • at tungsten (2 poles per 1 phase) rated value • at tungsten (3 poles per 3 phases) rated value • at ballast (1 pole per 1 phase) rated value • at ballast (2 poles per 1 phase) rated value • at ballast (2 poles per 1 phase) rated value • at ballast (3 poles per 3 phases) rated value • at resistive load (1 pole per 1 phase) rated value • at resistive load (2 poles per 1 phase) rated value • at resistive load (2 poles per 1 phase) rated value • at resistive load (3 poles per 3 phases) rated value • at resistive load (3 poles per 3 phases) rated value • at resistive load (3 poles per 3 phases) rated value • at resistive load (5 poles per 1 phase) rated value • at resistive load (6 poles per 1 phase) rated value • at resistive load (7 poles per 1 phase) rated value • at resistive load (8 poles per 3 phases) rated value • at resistive load (9 poles per 3 phases) rated value • at resistive load (9 poles per 3 phases) rated value • at resistive load (9 poles per 3 phases) rated value • at resistive load (1 pole per 1 phase) rated value • at resistive load (1 pole per 1 phase) rated value • at resistive load (1 pole per 1 phase) rated value • at resistive load (1 poles per 1 phase) rated value • at resistive load (1 poles per 1 phase) rated value • at resistive load (1 poles per 1 phase) rated value • at resistive load (1 poles per 1 phase) rated value • at resistive load (1 poles per 1 phase) rated value • at resistive load (1 poles per 1 phase) rated value • at resistive load (1 poles per 1 phase) rated value • at resistive load (2 poles per 1 phase) rated value	size of contactor	30 Amp
operating voltage for main current circuit at AC at 60 Hz maximum Type of main contacts mechanical service life (operating cycles) of the main contacts typical contact rating of the main contacts of lighting contactor • with electronic ballast [LED driver] (1 pole per 1 phase) rated value • at tungsten (1 pole per 1 phase) rated value • at tungsten (2 poles per 1 phase) rated value • at tungsten (3 poles per 3 phases) rated value • at ballast (1 pole per 1 phase) rated value • at ballast (2 poles per 1 phase) rated value • at ballast (3 poles per 3 phases) rated value • at ballast (2 poles per 1 phase) rated value • at tablast (2 poles per 1 phase) rated value • at ballast (3 poles per 3 phases) rated value • at ballast (2 poles per 1 phase) rated value • at resistive load (1 pole per 1 phase) rated value • at resistive load (1 pole per 1 phase) rated value • at resistive load (2 poles per 1 phase) rated value • at resistive load (3 poles per 3 phases) rated value • at resistive load (3 poles per 3 phases) rated value • at resistive load (3 poles per 3 phases) rated value • at resistive load (3 poles per 3 phases) rated value • at resistive load (3 poles per 3 phases) rated value • at resistive load (3 poles per 3 phases) rated value • at resistive load (3 poles per 3 phases) rated value • at resistive load (3 poles per 3 phases) rated value • at resistive load (3 poles per 3 phases) rated value • at resistive load (3 poles per 3 phases) rated value • at resistive load (3 poles per 3 phases) rated value • at resistive load (5 poles per 3 phases) rated value • at resistive load (6 poles per 3 phases) rated value • at resistive load (7 pole per 1 phase) rated value • at resistive load (8 poles per 1 phase) rated value • at resistive load (8 poles per 1 phase) rated value • at resistive load (8 poles per 1 phase) rated value • at resistive load (8 poles per 1 phase) rated value • at resistive load (8 poles per 1 phase) rated value • at resistive load (8 poles per 1 phase) rated	number of NO contacts for main contacts	2
Type of main contacts mechanical service life (operating cycles) of the main contacts typical contact rating of the main contacts of lighting contactor • with electronic ballast [LED driver] (1 pole per 1 phase) rated value • at tungsten (1 pole per 1 phase) rated value • at tungsten (2 poles per 1 phase) rated value • at tungsten (3 poles per 3 phases) rated value • at ballast (1 pole per 1 phase) rated value • at ballast (1 pole per 1 phase) rated value • at ballast (2 poles per 1 phase) rated value • at ballast (2 poles per 1 phase) rated value • at ballast (2 poles per 1 phase) rated value • at ballast (3 poles per 3 phases) rated value • at contact rating of the main contacts • with electronic ballast (1 pole per 1 phase) rated value • at tungsten (3 poles per 3 phases) rated value 30A @480V 2p 1ph • at ballast (2 poles per 1 phase) rated value • at resistive load (1 pole per 1 phase) rated value • at resistive load (2 poles per 1 phase) rated value • at resistive load (3 poles per 3 phases) rated value • at resistive load (3 poles per 3 phases) rated value • at resistive load (3 poles per 3 phases) rated value • at resistive load (3 poles per 3 phases) rated value • at resistive load (3 poles per 3 phases) rated value • at resistive load (3 poles per 3 phases) rated value • at resistive load (5 poles per 1 phase) rated value • at resistive load (6 poles per 1 phase) rated value • at resistive load (7 poles per 1 phase) rated value • at resistive load (8 poles per 1 phase) rated value • at resistive load (7 poles per 1 phase) rated value • at resistive load (8 poles per 1 phase) rated value • at resistive load (7 poles per 1 phase) rated value • at resistive load (8 poles per 1 phase) rated value • at resistive load (7 poles per 1 phase) rated value • at resistive load (8 poles per 1 phase) rated value • at resistive load (8 poles per 1 phase) rated value • at resistive load (8 poles per 1 phase) rated value • at resistive load (8 poles per 1 phase) rated value • at r	number of NC contacts for main contacts	2
mechanical service life (operating cycles) of the main contacts typical contact rating of the main contacts of lighting contactor • with electronic ballast [LED driver] (1 pole per 1 phase) rated value • at tungsten (1 pole per 1 phase) rated value • at tungsten (2 poles per 1 phase) rated value • at tungsten (3 poles per 3 phases) rated value • at ballast (1 pole per 1 phase) rated value • at ballast (1 pole per 1 phase) rated value • at ballast (2 poles per 1 phase) rated value • at ballast (2 poles per 1 phase) rated value • at ballast (3 poles per 3 phases) rated value • at ballast (3 poles per 3 phases) rated value • at resistive load (1 pole per 1 phase) rated value • at resistive load (2 poles per 1 phase) rated value • at resistive load (3 poles per 3 phases) rated value • at resistive load (3 poles per 3 phases) rated value • at resistive load (3 poles per 3 phases) rated value • at resistive load (3 poles per 3 phases) rated value • at resistive load (3 poles per 3 phases) rated value • at resistive load (3 poles per 3 phases) rated value • at resistive load (5 poles per 3 phases) rated value • at resistive load (6 poles per 3 phases) rated value • at resistive load (7 poles per 3 phases) rated value • at resistive load (7 poles per 3 phases) rated value • at resistive load (8 poles per 3 phases) rated value • at resistive load (8 poles per 3 phases) rated value • at resistive load (8 poles per 3 phases) rated value • at resistive load (8 poles per 3 phases) rated value • at resistive load (8 poles per 3 phases) rated value • at resistive load (8 poles per 3 phases) rated value • at resistive load (8 poles per 3 phases) rated value • at resistive load (8 poles per 3 phases) rated value • at resistive load (8 poles per 3 phases) rated value • at resistive load (8 poles per 3 phases) rated value • at resistive load (8 poles per 3 phases) rated value • at resistive load (9 poles per 3 phases) rated value • at resistive load (9 poles per 3 phases) rated value • at resi		600 V
contact rating of the main contacts of lighting contactor • with electronic ballast [LED driver] (1 pole per 1 phase) rated value • at tungsten (1 pole per 1 phase) rated value • at tungsten (2 poles per 1 phase) rated value • at tungsten (3 poles per 3 phases) rated value • at tungsten (3 poles per 3 phases) rated value • at ballast (1 pole per 1 phase) rated value • at ballast (2 poles per 1 phase) rated value • at ballast (2 poles per 1 phase) rated value • at ballast (3 poles per 3 phases) rated value • at resistive load (1 pole per 1 phase) rated value • at resistive load (2 poles per 1 phase) rated value • at resistive load (3 poles per 3 phases) rated value • at resistive load (3 poles per 3 phases) rated value • at resistive load (3 poles per 3 phases) rated value • at resistive load (3 poles per 3 phases) rated value • at resistive load (5 poles per 1 phase) rated value • at resistive load (7 poles per 1 phase) rated value • at resistive load (8 poles per 1 phase) rated value • at resistive load (9 poles per 1 phase) rated value • at resistive load (1 pole per 1 phase) rated value • at resistive load (1 poles per 1 phase) rated value • at resistive load (1 poles per 1 phase) rated value • at resistive load (1 poles per 1 phase) rated value • at resistive load (1 poles per 1 phase) rated value • at resistive load (1 poles per 1 phase) rated value • at resistive load (1 poles per 1 phase) rated value • at resistive load (1 poles per 1 phase) rated value • at resistive load (1 poles per 1 phase) rated value • at resistive load (1 poles per 1 phase) rated value • at resistive load (1 poles per 1 phase) rated value • at resistive load (2 poles per 1 phase) rated value • at resistive load (2 poles per 1 phase) rated value • at resistive load (1 poles per 1 phase) rated value • at resistive load (1 poles per 1 phase) rated value • at resistive load (1 poles per 1 phase) rated value • at resistive load (1 poles per 1 phase) rated value • at resistive load (1 poles per 1 pha	Type of main contacts	Silver alloy, double break
 with electronic ballast [LED driver] (1 pole per 1 phase) rated value at tungsten (1 pole per 1 phase) rated value at tungsten (2 poles per 1 phase) rated value at tungsten (3 poles per 3 phases) rated value at ballast (1 pole per 1 phase) rated value at ballast (2 poles per 1 phase) rated value at ballast (2 poles per 1 phase) rated value at ballast (3 poles per 3 phases) rated value at ballast (3 poles per 3 phases) rated value at resistive load (1 pole per 1 phase) rated value at resistive load (2 poles per 1 phase) rated value at resistive load (3 poles per 3 phases) rated value at resistive load (3 poles per 3 phases) rated value at resistive load (3 poles per 3 phases) rated value at resistive load (3 poles per 3 phases) rated value at resistive load (5 poles per 3 phases) rated value at resistive load (6 poles per 3 phases) rated value at resistive load (7 poles per 3 phases) rated value at resistive load (8 poles per 3 phases) rated value at resistive load (8 poles per 3 phases) rated value at resistive load (8 poles per 3 phases) rated value at resistive load (8 poles per 3 phases) rated value at resistive load (8 poles per 3 phases) rated value at resistive load (8 poles per 3 phases) rated value at resistive load (8 poles per 3 phases) rated value at resistive load (8 poles per 3 phases) rated value at resistive load (8 poles per 3 phases) rated value at resistive load (8 poles per 3 phases) rated value at resistive load (8 poles per 3 phases) rated value at resistive load (8 poles per 3 phases) rated value at resistive load (8 poles per 3 phases) rated value at resistive load (8 poles per 3 phases) rated value at resistive load (8 poles per 3 phases) rated value at resistive load (8 poles per 3 phas	· · · · · · · · · · · · · · · · · · ·	100000
rated value • at tungsten (1 pole per 1 phase) rated value • at tungsten (2 poles per 1 phase) rated value • at tungsten (3 poles per 3 phases) rated value • at tungsten (3 poles per 3 phases) rated value • at ballast (1 pole per 1 phase) rated value • at ballast (2 poles per 1 phase) rated value • at ballast (2 poles per 1 phase) rated value • at ballast (3 poles per 3 phases) rated value • at resistive load (1 pole per 1 phase) rated value • at resistive load (2 poles per 1 phase) rated value • at resistive load (3 poles per 3 phases) rated value • at resistive load (3 poles per 3 phases) rated value • at resistive load (5 poles per 1 phase) rated value • at resistive load (6 poles per 3 phases) rated value • at resistive load (7 poles per 1 phase) rated value • at resistive load (8 poles per 3 phases) rated value • at resistive load (7 poles per 3 phases) rated value • at resistive load (8 poles per 3 phases) rated value • at resistive load (8 poles per 3 phases) rated value • at resistive load (8 poles per 3 phases) rated value • at resistive load (8 poles per 3 phases) rated value • at resistive load (8 poles per 3 phases) rated value • at resistive load (8 poles per 3 phases) rated value • at resistive load (8 poles per 3 phases) rated value • at resistive load (8 poles per 3 phases) rated value • at resistive load (8 poles per 3 phases) rated value • at resistive load (9 poles per 3 phases) rated value • at resistive load (9 poles per 1 phase) rated value • at resistive load (1 pole per 1 phase) rated value • at resistive load (1 pole per 1 phase) rated value • at resistive load (1 pole per 1 phase) rated value • at resistive load (1 pole per 1 phase) rated value • at resistive load (1 pole per 1 phase) rated value • at resistive load (1 pole per 1 phase) rated value • at resistive load (1 pole per 1 phase) rated value • at resistive load (1 pole per 1 phase) rated value • at resistive load (1 pole per 1 phase) rated value • at resistive load (1 pole per 1 phase) rat	contact rating of the main contacts of lighting contactor	
 at tungsten (2 poles per 1 phase) rated value at tungsten (3 poles per 3 phases) rated value at ballast (1 pole per 1 phase) rated value at ballast (2 poles per 1 phase) rated value at ballast (2 poles per 1 phase) rated value at ballast (3 poles per 3 phases) rated value at resistive load (1 pole per 1 phase) rated value at resistive load (2 poles per 1 phase) rated value at resistive load (3 poles per 3 phases) rated value at resistive load (3 poles per 3 phases) rated value at resistive load (5 poles per 3 phases) rated value at resistive load (6 poles per 3 phases) rated value at resistive load (7 poles per 3 phases) rated value at resistive load (8 poles per 3 phases) rated value at resistive load (7 poles per 3 phases) rated value at resistive load (8 poles per 3 phases) rated value at resistive load (8 poles per 3 phases) rated value at resistive load (8 poles per 3 phases) rated value at resistive load (9 poles per 3 phases) rated value at resistive load (9 poles per 3 phases) rated value at resistive load (9 poles per 3 phases) rated value at resistive load (9 poles per 3 phases) rated value at resistive load (9 poles per 3 phases) rated value at resistive load (9 poles per 3 phases) rated value at resistive load (9 poles per 3 phases) rated value at resistive load (9 poles per 3 phases) rated value at resistive load (9 poles per 3 phases) rated value at resistive load (9 poles per 3 phases) rated value at resistive load (9 poles per 3 phases) rated value at resistive load (9 poles per 3 phases) rated value at resistive load (9 poles per 3 phases) rated value at resistive load (9 poles per 3 phases) rated value at resistive load (9 poles per 3 phases) rated value at resistive load (9 poles per 3 phases		10A @120V / 3A @277V 1p 1ph
 at tungsten (3 poles per 3 phases) rated value at ballast (1 pole per 1 phase) rated value at ballast (2 poles per 1 phase) rated value at ballast (2 poles per 1 phase) rated value at ballast (3 poles per 3 phases) rated value at resistive load (1 pole per 1 phase) rated value at resistive load (2 poles per 1 phase) rated value at resistive load (3 poles per 3 phases) rated value at resistive load (3 poles per 3 phases) rated value at resistive load (5 poles per 3 phases) rated value at resistive load (600V 3p 3ph Auxiliary contact number of NC contacts for auxiliary contacts number of NO contacts for auxiliary contacts 0 	• at tungsten (1 pole per 1 phase) rated value	20A @277V 1p 1ph
 at ballast (1 pole per 1 phase) rated value at ballast (2 poles per 1 phase) rated value at ballast (2 poles per 3 phases) rated value at ballast (3 poles per 3 phases) rated value at resistive load (1 pole per 1 phase) rated value at resistive load (2 poles per 1 phase) rated value at resistive load (3 poles per 3 phases) rated value at resistive load (3 poles per 3 phases) rated value at resistive load (5 poles per 3 phases) rated value at resistive load (6 poles per 3 phases) rated value at resistive load (7 poles per 3 phases) rated value at resistive load (8 poles per 3 phases) rated value at resistive load (8 poles per 3 phases) rated value at resistive load (8 poles per 3 phases) rated value at resistive load (9 poles per 3 phases) rated value at resistive load (9 poles per 3 phases) rated value at resistive load (9 poles per 3 phases) rated value at resistive load (9 poles per 3 phases) rated value at resistive load (9 poles per 3 phases) rated value at resistive load (9 poles per 3 phases) rated value at resistive load (9 poles per 3 phases) rated value at resistive load (9 poles per 3 phases) rated value at resistive load (9 poles per 3 phases) rated value at resistive load (9 poles per 3 phases) rated value at resistive load (9 poles per 3 phases) rated value at resistive load (9 poles per 3 phases) rated value at resistive load (9 poles per 3 phases) rated value at resistive load (9 poles per 3 phases) rated value at resistive load (9 poles per 1 phase) rated value at resistive load (9 poles per 1 phase) rated value at resistive load (9 poles per 1 phase) rated value at resistive load (9 poles per 1 phase) rated value at resistive load (9 poles per 1 phase) rated value at resistive load (9 poles per	• at tungsten (2 poles per 1 phase) rated value	20A @480V 2p 1ph
 at ballast (2 poles per 1 phase) rated value at ballast (3 poles per 3 phases) rated value at resistive load (1 pole per 1 phase) rated value at resistive load (2 poles per 1 phase) rated value at resistive load (2 poles per 1 phase) rated value at resistive load (3 poles per 3 phases) rated value at resistive load (3 poles per 3 phases) rated value auxiliary contact number of NC contacts for auxiliary contacts number of NO contacts for auxiliary contacts 0 	 at tungsten (3 poles per 3 phases) rated value 	20A @480V 3p 3ph
at ballast (3 poles per 3 phases) rated value at resistive load (1 pole per 1 phase) rated value at resistive load (2 poles per 1 phase) rated value at resistive load (2 poles per 1 phase) rated value at resistive load (3 poles per 3 phases) rated value 30A @600V 2p 1ph at resistive load (3 poles per 3 phases) rated value 30A @600V 3p 3ph Auxiliary contact number of NC contacts for auxiliary contacts 0 number of NO contacts for auxiliary contacts 0	 at ballast (1 pole per 1 phase) rated value 	30A @347V 1p 1ph
at resistive load (1 pole per 1 phase) rated value at resistive load (2 poles per 1 phase) rated value at resistive load (2 poles per 3 phases) rated value at resistive load (3 poles per 3 phases) rated value Auxiliary contact number of NC contacts for auxiliary contacts number of NO contacts for auxiliary contacts 0 0	 at ballast (2 poles per 1 phase) rated value 	30A @600V 2p 1ph
 at resistive load (2 poles per 1 phase) rated value at resistive load (3 poles per 3 phases) rated value 30A @600V 2p 1ph 30A @600V 3p 3ph Auxiliary contact number of NC contacts for auxiliary contacts number of NO contacts for auxiliary contacts 0 	• at ballast (3 poles per 3 phases) rated value	30A @600V 3p 3ph
at resistive load (3 poles per 3 phases) rated value 30A @600V 3p 3ph Auxiliary contact number of NC contacts for auxiliary contacts number of NO contacts for auxiliary contacts 0 0	• at resistive load (1 pole per 1 phase) rated value	30A @600V 1p 1ph
Auxiliary contact number of NC contacts for auxiliary contacts number of NO contacts for auxiliary contacts 0 0	• at resistive load (2 poles per 1 phase) rated value	30A @600V 2p 1ph
number of NC contacts for auxiliary contacts 0 number of NO contacts for auxiliary contacts 0	• at resistive load (3 poles per 3 phases) rated value	30A @600V 3p 3ph
number of NO contacts for auxiliary contacts 0	Auxiliary contact	
	number of NC contacts for auxiliary contacts	0
number of total auxiliary contacts maximum 4	number of NO contacts for auxiliary contacts	0
	number of total auxiliary contacts maximum	4

contact rating of auxiliary contacts of contactor according to UL	NA
Coil	
type of voltage of the control supply voltage	AC
control supply voltage	7.0
at AC at 50 Hz rated value	220 V
at AC at 60 Hz rated value	230 240 V
apparent pick-up power of magnet coil at AC	248 VA
apparent holding power of magnet coil at AC	28 VA
operating range factor control supply voltage rated value of	0.85 1.1
magnet coil Enclosure	
	NEMA 4. 004 stainless start smallessure
degree of protection NEMA rating of the enclosure	NEMA 4x 304 stainless steel enclosure
design of the housing	dustproof, waterproof & resistant to corrosion
Mounting/wiring	
mounting position	Vertical
fastening method	Surface mounting and installation
type of electrical connection for supply voltage line-side	Screw-type terminals
tightening torque [lbf·in] for supply	35 35 lbf·in
type of connectable conductor cross-sections at line-side for AWG cables single or multi-stranded	2x (14 8 AWG)
temperature of the conductor for supply maximum permissible	75 °C
material of the conductor for supply	CU
type of electrical connection for load-side outgoing feeder	Screw-type terminals
tightening torque [lbf-in] for load-side outgoing feeder	35 35 lbf·in
type of connectable conductor cross-sections for AWG cables for load-side outgoing feeder single or multi-stranded	2x (14 8 AWG)
temperature of the conductor for load-side outgoing feeder maximum permissible	75 °C
material of the conductor for load-side outgoing feeder	CU
type of electrical connection of magnet coil	Screw-type terminals
tightening torque [lbf·in] at magnet coil	15 15 lbf-in
type of connectable conductor cross-sections of magnet coil for AWG cables single or multi-stranded	2x (18 14 AWG)
temperature of the conductor at magnet coil maximum permissible	75 °C
material of the conductor at magnet coil	CU
Short-circuit current rating	
design of the fuse link for short-circuit protection of the main circuit required	100kA@600V (Class R or J 40A max)
design of the short-circuit trip	Thermal magnetic circuit breaker
maximum short-circuit current breaking capacity (Icu)	, and the second
• at 240 V	24 kA
• at 480 V	65 kA
• at 600 V	25 kA
certificate of suitability	NEMA ICS 2; UL 508
Further information	
Industrial Controls - Product Overview (Cotalogo - Producto	<u></u>

Industrial Controls - Product Overview (Catalogs, Brochures,...)

www.usa.siemens.com/iccatalog

Industry Mall (Online ordering system)

https://mall.industry.siemens.com/mall/en/us/Catalog/product?mlfb=US2:LCE04C202240A

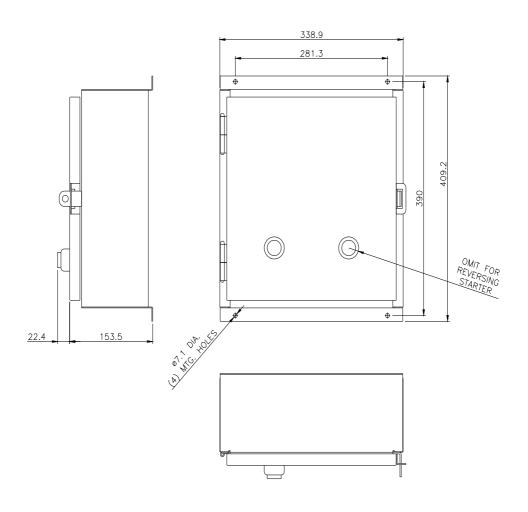
Service&Support (Manuals, Certificates, Characteristics, FAQs,...)

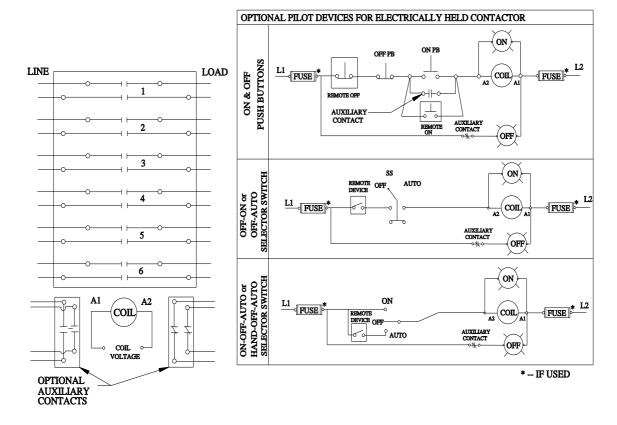
https://support.industry.siemens.com/cs/US/en/ps/US2:LCE04C202240A

Image database (product images, 2D dimension drawings, 3D models, device circuit diagrams, EPLAN macros, ...) http://www.automation.siemens.com/bilddb/cax_de.aspx?mlfb=US2:LCE04C202240A&lang=en

Certificates/approvals

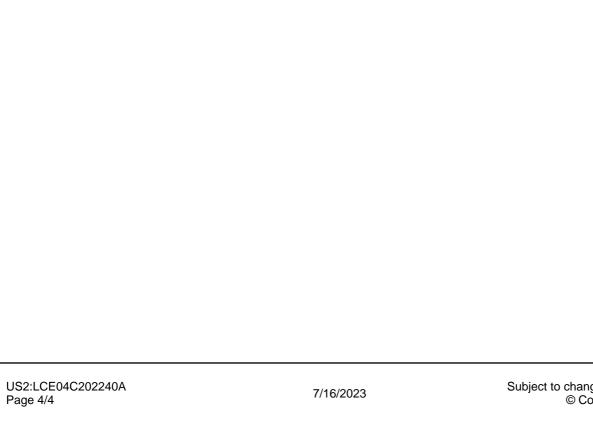
https://support.industry.siemens.com/cs/US/en/ps/US2:LCE04C202240A/certificate





D38297001

last modified: 4/5/2023 🖸



Mouser Electronics

Authorized Distributor

Click to View Pricing, Inventory, Delivery & Lifecycle Information:

Siemens:

LCE04C202240A