## **SIEMENS**

## Data sheet US2:LCE02C303240A



Electrically held lighting contactor, (convertible to mech. held), Amp rating 30A (tungsten 20A), 3 N.C. / 3 N.O. poles, 230-240V 60Hz/220V 50Hz coil, Noncombination type, Enclosure NEMA type 12, Dust/drip proof for indoors

product brand name	Class LC
design of the product	Electrically held lighting contactor (convertible to mechanically held)
special product feature	Electrically held convertible to mechanically held; Power poles convertible between NO and NC
General technical data	
weight [lb]	19 lb
Height x Width x Depth [in]	16 × 13 × 6 in
touch protection against electrical shock	NA for enclosed products
installation altitude [ft] at height above sea level maximum	6560 ft
ambient temperature [°F]	
during storage	-22 +149 °F
during operation	-13 +104 °F
ambient temperature	
during storage	-30 +65 °C
during operation	-25 +40 °C
country of origin	USA
Contactor	
size of contactor	30 Amp
number of NO contacts for main contacts	3
number of NC contacts for main contacts	3
operating voltage for main current circuit at AC at 60 Hz maximum	600 V
Type of main contacts	Silver alloy, double break
mechanical service life (operating cycles) of the main contacts typical	100000
contact rating of the main contacts of lighting contactor	
<ul> <li>with electronic ballast [LED driver] (1 pole per 1 phase) rated value</li> </ul>	10A @120V / 3A @277V 1p 1ph
<ul> <li>at tungsten (1 pole per 1 phase) rated value</li> </ul>	20A @277V 1p 1ph
<ul> <li>at tungsten (2 poles per 1 phase) rated value</li> </ul>	20A @480V 2p 1ph
<ul> <li>at tungsten (3 poles per 3 phases) rated value</li> </ul>	20A @480V 3p 3ph
<ul> <li>at ballast (1 pole per 1 phase) rated value</li> </ul>	30A @347V 1p 1ph
<ul> <li>at ballast (2 poles per 1 phase) rated value</li> </ul>	30A @600V 2p 1ph
<ul> <li>at ballast (3 poles per 3 phases) rated value</li> </ul>	30A @600V 3p 3ph
<ul> <li>at resistive load (1 pole per 1 phase) rated value</li> </ul>	30A @600V 1p 1ph
<ul> <li>at resistive load (2 poles per 1 phase) rated value</li> </ul>	30A @600V 2p 1ph
• at resistive load (3 poles per 3 phases) rated value	30A @600V 3p 3ph
Auxiliary contact	
number of NC contacts for auxiliary contacts	0
number of NO contacts for auxiliary contacts	0
number of total auxiliary contacts maximum	4

contact rating of auxiliary contacts of contactor according to UL  coil  type of voltage of the control supply voltage  control supply voltage  at AC at 50 Hz rated value  at AC at 60 Hz rated value  apparent pick-up power of magnet coil at AC  apparent holding power of magnet coil at AC  operating range factor control supply voltage rated value of magnet coil  enclosure	AC  220 V  230 240 V  248 VA  28 VA  0.85 1.1  NEMA Type 12 dustproof and drip-proof for indoor use
type of voltage of the control supply voltage  control supply voltage  at AC at 50 Hz rated value  at AC at 60 Hz rated value  apparent pick-up power of magnet coil at AC  apparent holding power of magnet coil at AC  operating range factor control supply voltage rated value of magnet coil	220 V 230 240 V 248 VA 28 VA 0.85 1.1  NEMA Type 12 dustproof and drip-proof for indoor use
control supply voltage  • at AC at 50 Hz rated value  • at AC at 60 Hz rated value  apparent pick-up power of magnet coil at AC  apparent holding power of magnet coil at AC  operating range factor control supply voltage rated value of magnet coil	220 V 230 240 V 248 VA 28 VA 0.85 1.1  NEMA Type 12 dustproof and drip-proof for indoor use
at AC at 50 Hz rated value     at AC at 60 Hz rated value  apparent pick-up power of magnet coil at AC  apparent holding power of magnet coil at AC  operating range factor control supply voltage rated value of magnet coil	230 240 V 248 VA 28 VA 0.85 1.1  NEMA Type 12 dustproof and drip-proof for indoor use
at AC at 60 Hz rated value  apparent pick-up power of magnet coil at AC  apparent holding power of magnet coil at AC  operating range factor control supply voltage rated value of magnet coil	230 240 V 248 VA 28 VA 0.85 1.1  NEMA Type 12 dustproof and drip-proof for indoor use
apparent pick-up power of magnet coil at AC apparent holding power of magnet coil at AC operating range factor control supply voltage rated value of magnet coil	248 VA 28 VA 0.85 1.1  NEMA Type 12 dustproof and drip-proof for indoor use
apparent holding power of magnet coil at AC operating range factor control supply voltage rated value of magnet coil	28 VA 0.85 1.1  NEMA Type 12 dustproof and drip-proof for indoor use
operating range factor control supply voltage rated value of magnet coil	0.85 1.1  NEMA Type 12  dustproof and drip-proof for indoor use
ů .	dustproof and drip-proof for indoor use
	dustproof and drip-proof for indoor use
degree of protection NEMA rating of the enclosure	
design of the housing	Vertical
Mounting/wiring	Vertical
mounting position	7 01 11041
fastening method	Surface mounting and installation
type of electrical connection for supply voltage line-side	Screw-type terminals
tightening torque [lbf·in] for supply	35 35 lbf-in
type of connectable conductor cross-sections at line-side for AWG cables single or multi-stranded	2x (14 8 AWG)
temperature of the conductor for supply maximum permissible	75 °C
material of the conductor for supply	CU
type of electrical connection for load-side outgoing feeder	Screw-type terminals
tightening torque [lbf·in] for load-side outgoing feeder	35 35 lbf·in
type of connectable conductor cross-sections for AWG cables for load-side outgoing feeder single or multi-stranded	2x (14 8 AWG)
temperature of the conductor for load-side outgoing feeder maximum permissible	75 °C
material of the conductor for load-side outgoing feeder	CU
type of electrical connection of magnet coil	Screw-type terminals
tightening torque [lbf·in] at magnet coil	15 15 lbf·in
type of connectable conductor cross-sections of magnet coil for AWG cables single or multi-stranded	2x (18 14 AWG)
temperature of the conductor at magnet coil maximum permissible	75 °C
material of the conductor at magnet coil	CU
Short-circuit current rating	
design of the fuse link for short-circuit protection of the main circuit required	100kA@600V (Class R or J 40A max)
design of the short-circuit trip	Thermal magnetic circuit breaker
maximum short-circuit current breaking capacity (lcu)	
• at 240 V	24 kA
• at 480 V	65 kA
• at 600 V	25 kA
certificate of suitability	NEMA ICS 2; UL 508
urther information	

Industrial Controls - Product Overview (Catalogs, Brochures,...)

www.usa.siemens.com/iccatalog

Industry Mall (Online ordering system)

https://mall.industry.siemens.com/mall/en/us/Catalog/product?mlfb=US2:LCE02C303240A

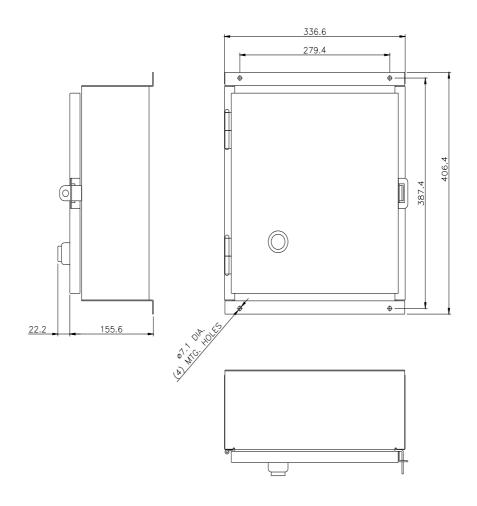
Service&Support (Manuals, Certificates, Characteristics, FAQs,...)

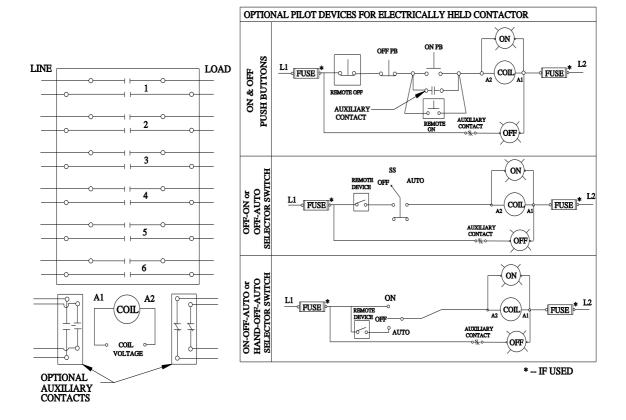
https://support.industry.siemens.com/cs/US/en/ps/US2:LCE02C303240A

Image database (product images, 2D dimension drawings, 3D models, device circuit diagrams, EPLAN macros, ...) <a href="http://www.automation.siemens.com/bilddb/cax\_de.aspx?mlfb=US2:LCE02C303240A&lang=en">http://www.automation.siemens.com/bilddb/cax\_de.aspx?mlfb=US2:LCE02C303240A&lang=en</a>

Certificates/approvals

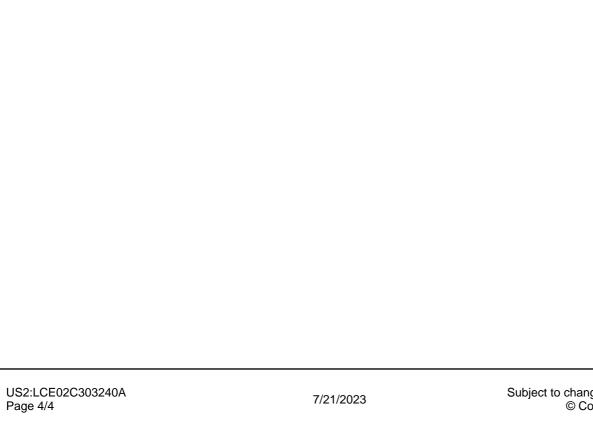
https://support.industry.siemens.com/cs/US/en/ps/US2:LCE02C303240A/certificate





D38297001

last modified: 4/5/2023 🖸



## **Mouser Electronics**

**Authorized Distributor** 

Click to View Pricing, Inventory, Delivery & Lifecycle Information:

Siemens:

LCE02C303240A