SIEMENS

Data sheet LZX:PT570524



Plug-in relay, 4 changeover contacts 24 V AC, 6 A, Width 22.5 mm for LZS sockets

product designation product type designation LZX General technical data percental drop-out voltage related to the input voltage shock resistance according to IEC 60068-2-27 vibration resistance according to IEC 60068-2-6 operating frequency without load operating frequency with load switching behavior design of the switching function design of the switching function positively driven mechanical service life (operating cycles) typical thermal current 6 A reference code according to IEC 81346-2 R Plug-in relay LZX Plug-in relay LZX Solution Aux Solution Solution Solution Aux Solution Aux Solution Aux Solution Aux Solution Solution Aux Solution Solut	
product type designation General technical data percental drop-out voltage related to the input voltage 30 % shock resistance according to IEC 60068-2-27 5g / 11 ms vibration resistance according to IEC 60068-2-6 30 150 Hz: 4g operating frequency without load 36 000 1/h operating frequency with load 360 1/h switching behavior monostable design of the switching function changeover switch design of the switching function positively driven No mechanical service life (operating cycles) typical 20 000 000 electrical endurance (operating cycles) at AC-15 at 230 V typical thermal current 6 A	
percental drop-out voltage related to the input voltage shock resistance according to IEC 60068-2-27 5g / 11 ms vibration resistance according to IEC 60068-2-6 30 150 Hz: 4g operating frequency without load 36 000 1/h operating frequency with load 360 1/h switching behavior monostable design of the switching function design of the switching function positively driven mechanical service life (operating cycles) typical electrical endurance (operating cycles) at AC-15 at 230 V typical thermal current 30 % 5g / 11 ms 30 150 Hz: 4g 30 00 1/h 50 000 1/	
percental drop-out voltage related to the input voltage shock resistance according to IEC 60068-2-27 5g / 11 ms vibration resistance according to IEC 60068-2-6 30 150 Hz: 4g operating frequency without load 36 000 1/h operating frequency with load 360 1/h switching behavior monostable design of the switching function design of the switching function positively driven mechanical service life (operating cycles) typical electrical endurance (operating cycles) at AC-15 at 230 V typical thermal current 5g / 11 ms 30 150 Hz: 4g 36 000 1/h 060 1/h 070 1/h 080 1/h 08	
vibration resistance according to IEC 60068-2-6 30 150 Hz: 4g operating frequency without load 36 000 1/h operating frequency with load 360 1/h switching behavior monostable design of the switching function design of the switching function positively driven mechanical service life (operating cycles) typical electrical endurance (operating cycles) at AC-15 at 230 V typical thermal current 30 150 Hz: 4g 36 000 1/h 50 00 1/h 50 00 00 00 00 00 00 00 00 00 00 00 00 0	
operating frequency without load operating frequency with load 36 000 1/h switching behavior monostable design of the switching function changeover switch design of the switching function positively driven mechanical service life (operating cycles) typical electrical endurance (operating cycles) at AC-15 at 230 V typical thermal current 36 000 1/h monostable changeover switch No 20 000 000 25 000 25 000 4 6 A	
operating frequency with load switching behavior design of the switching function design of the switching function positively driven mechanical service life (operating cycles) typical electrical endurance (operating cycles) at AC-15 at 230 V typical thermal current 360 1/h monostable changeover switch No 20 000 000 250 000 250 000 6 A	
switching behavior monostable design of the switching function changeover switch design of the switching function positively driven No mechanical service life (operating cycles) typical 20 000 000 electrical endurance (operating cycles) at AC-15 at 230 V typical thermal current 6 A	
design of the switching function changeover switch design of the switching function positively driven No mechanical service life (operating cycles) typical 20 000 000 electrical endurance (operating cycles) at AC-15 at 230 V typical 250 000 thermal current 6 A	
design of the switching function positively driven mechanical service life (operating cycles) typical electrical endurance (operating cycles) at AC-15 at 230 V typical thermal current No 20 000 000 250 000 6 A	
mechanical service life (operating cycles) typical 20 000 000 electrical endurance (operating cycles) at AC-15 at 230 V typical 250 000 thermal current 6 A	
electrical endurance (operating cycles) at AC-15 at 230 V typical thermal current 6 A	
typical thermal current 6 A	
reference code according to IEC 81346-2 K	
Substance Prohibitance (Date) 05/01/2012	
Control circuit/ Control	
control supply voltage at AC	
• at 50 Hz rated value 24 V	
• at 60 Hz rated value 24 V	
control supply voltage frequency	
• 1 rated value 50 Hz	
• 2 rated value 60 Hz	
supply voltage frequency for auxiliary and control circuit rated value 50 60 Hz	
operating range factor control supply voltage rated value at AC at 50 Hz	
• initial value 0.9	
• full-scale value 1.1	
operating range factor control supply voltage rated value at AC at 60 Hz	
• initial value 0.9	
• full-scale value 1.1	
design of the relay operating mechanism poled	
product component plug-in socket No	
Auxiliary circuit	
type of switching contact Changeover contact	
material of switching contacts AgNi 90/10	
number of NC contacts for auxiliary contacts 0	

Certificates/ approvals		
during transport	-40 +70 °C	
during storage	-40 +70 °C	
during operation	-40 +70 °C	
ambient temperature		
Ambient conditions		
depth	35 mm	
width	22.5 mm	
height	28 mm	
fastening method	base mounting	
mounting position	any	
Installation/ mounting/ dimensions		
product function removable terminal	No	
Connections/ Terminals		
• at 24 V	4 A	
ampacity of the output relay at DC-13		
ampacity of the output relay at AC-15 at 250 V at 50/60 Hz	2 A	
type of voltage	AC	
Main circuit		
• at 24 V	4 A	
operational current of auxiliary contacts at DC-13	7.0	
operational current at DC-13 at 24 V rated value	4 A	
• at 250 V	2 A	
operational current of auxiliary contacts at AC-15	-	
number of NO contacts for auxiliary contacts number of CO contacts for auxiliary contacts	0 4	

Confirmation











Marine / Shipping

other



Confirmation

Further information

Siemens has decided to exit the Russian market (see here).

https://press.siemens.com/global/en/pressrelease/siemens-wind-down-russian-business

Siemens is working on the renewal of the current EAC certificates.

Please contact your local Siemens office on the status of validity of the EAC certification if you intend to import or offer to supply these products to an EAC relevant market (other than the sanctioned EAEU member states Russia or Belarus).

Information on the packaging

https://support.industry.siemens.com/cs/ww/en/view/109813875

Information- and Downloadcenter (Catalogs, Brochures,...)

https://www.siemens.com/ic10

Industry Mall (Online ordering system)

https://mall.industry.siemens.com/mall/en/en/Catalog/product?mlfb=LZX:PT570524

Cax online generator

 $\underline{http://support.automation.siemens.com/WW/CAXorder/default.aspx?lang=en\&mlfb=LZX:PT570524}$

Service&Support (Manuals, Certificates, Characteristics, FAQs,...)

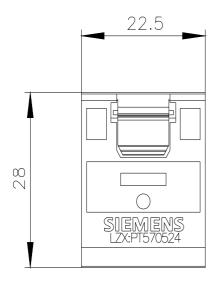
https://support.industry.siemens.com/cs/ww/en/ps/LZX:PT570524

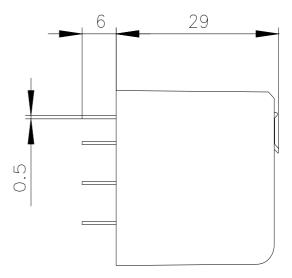
 $Image\ database\ (product\ images,\ 2D\ dimension\ drawings,\ 3D\ models,\ device\ circuit\ diagrams,\ EPLAN\ macros,\ ...)$

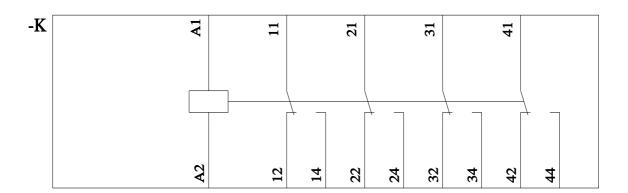
http://www.automation.siemens.com/bilddb/cax_de.aspx?mlfb=LZX:PT570524&lang=en

Characteristic: Derating

https://support.industry.siemens.com/cs/ww/en/ps/LZX:PT570524/manual







last modified: 12/23/2020 🖸

	_
LZX:PT570524 Page 4/4	

Mouser Electronics

Authorized Distributor

Click to View Pricing, Inventory, Delivery & Lifecycle Information:

Siemens:

LZX:PT570524