## **SIEMENS**

Data sheet LZS:PT3A5L24



Plug-in relay complete unit 3 W, 24 V DC LED module red Standard plug-in socket screw terminal 3.5 mm pinning

product brand name	SIRIUS
product designation	Coupling relay with plug-in relay
product type designation	LZS
General technical data	
display version LED	Yes
consumed active power	0.75 W
percental drop-out voltage related to the input voltage	10 %
protection class IP	IP20
operating frequency without load	36 000 1/h
operating frequency with load	360 1/h
switching behavior	monostable
design of the switching function	changeover switch
design of the switching function positively driven	No
mechanical service life (operating cycles) typical	30 000 000
electrical endurance (operating cycles) at AC-15 at 230 V typical	180 000
thermal current	10 A
reference code according to IEC 81346-2	K
Substance Prohibitance (Date)	05/01/2012
Control circuit/ Control	
control supply voltage at DC	
rated value	24 V
operating range factor control supply voltage rated value at DC	
initial value	0.9
full-scale value	1.4
closing delay	
• at DC	15 ms
opening delay	
• at DC	18 ms
design of the relay operating mechanism	poled
product component plug-in socket	Yes
design of the snap-on socket base	Standard socket
Short-circuit protection	
design of the fuse link for short-circuit protection of the auxiliary switch required	fuse gG: 6 A
Auxiliary circuit	
type of switching contact	Changeover contact
material of switching contacts	AgNi 90/10
number of NC contacts for auxiliary contacts	0
number of NO contacts for auxiliary contacts	0

number of CO contacts for auxiliary contacts	3	
operational current of auxiliary contacts at AC-15		
• at 250 V	4 A	
operational current at DC-13 at 24 V rated value	4 A	
operational current of auxiliary contacts at DC-13		
• at 24 V	4 A	
Main circuit		
type of voltage	DC	
ampacity of the output relay at DC-13		
• at 24 V	4 A	
Display		
display version as status display by LED	LED red	
Connections/ Terminals		
product function removable terminal	No	
type of electrical connection	screw-type terminals	
type of connectable conductor cross-sections		
• solid	1x (1,0 2,5), 2x 1,0, 2x 1,5, 2x 2,5	
<ul> <li>finely stranded with core end processing</li> </ul>	1x (1.0 1.5), 2x 1.0, 2x 1.5	
for AWG cables solid	1x (18 14), 2x 18, 2x 16, 2x 14	
connectable conductor cross-section		
• solid	1 2.5 mm²	
<ul> <li>finely stranded with core end processing</li> </ul>	1 1.5 mm²	
AWG number as coded connectable conductor cross section		
• solid	18 14	
tightening torque with screw-type terminals	0.5 0.7 N·m	
nstallation/ mounting/ dimensions		
mounting position	any	
fastening method	snap-on mounting	
height	74 mm	
width	27 mm	
depth	72 mm	
Ambient conditions		
ambient temperature		
during operation	-40 +70 °C	
during storage	-25 +70 °C	
during transport	-25 +70 °C	
Certificates/ approvals		
General Product Approval	Declaration of Conformity	other

Confirmation









Confirmation

## Further information

Siemens has decided to exit the Russian market (see here).

https://press.siemens.com/global/en/pressrelease/siemens-wind-down-russian-business

Siemens is working on the renewal of the current EAC certificates.

Please contact your local Siemens office on the status of validity of the EAC certification if you intend to import or offer to supply these products to an EAC relevant market (other than the sanctioned EAEU member states Russia or Belarus).

Information on the packaging

https://support.industry.siemens.com/cs/ww/en/view/109813875

Information- and Downloadcenter (Catalogs, Brochures,...)

https://www.siemens.com/ic10

Industry Mall (Online ordering system)

 $\underline{https://mall.industry.siemens.com/mall/en/en/Catalog/product?mlfb=LZS:PT3A5L24}$ 

Cax online generator

 $\underline{\text{http://support.automation.siemens.com/WW/CAXorder/default.aspx?lang=en\&mlfb=LZS:PT3A5L24}$ 

Service&Support (Manuals, Certificates, Characteristics, FAQs,...)

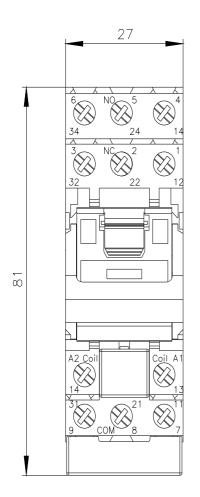
https://support.industry.siemens.com/cs/ww/en/ps/LZS:PT3A5L24

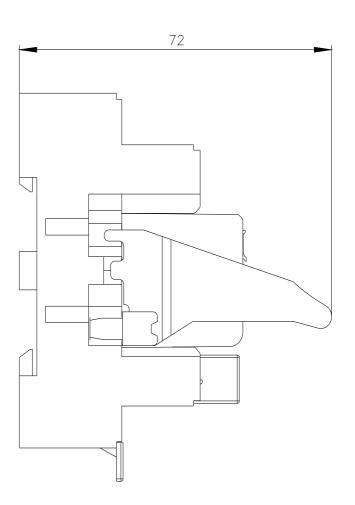
Image database (product images, 2D dimension drawings, 3D models, device circuit diagrams, EPLAN macros, ...)

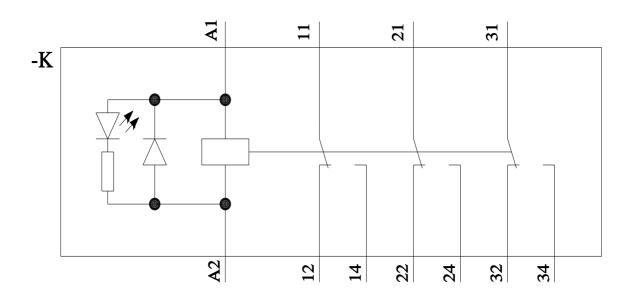
 $\underline{\text{http://www.automation.siemens.com/bilddb/cax\_de.aspx?mlfb=LZS:PT3A5L24\&lang=enders.com/bilddb/cax\_de.aspx?mlfb=LZS:PT3A5L24\&lang=enders.com/bilddb/cax\_de.aspx?mlfb=LZS:PT3A5L24&lang=enders.com/bilddb/cax\_de.aspx?mlfb=LZS:PT3A5L24&lang=enders.com/bilddb/cax\_de.aspx?mlfb=LZS:PT3A5L24&lang=enders.com/bilddb/cax\_de.aspx?mlfb=LZS:PT3A5L24&lang=enders.com/bilddb/cax\_de.aspx?mlfb=LZS:PT3A5L24&lang=enders.com/bilddb/cax\_de.aspx?mlfb=LZS:PT3A5L24&lang=enders.com/bilddb/cax\_de.aspx?mlfb=LZS:PT3A5L24&lang=enders.com/bilddb/cax\_de.aspx?mlfb=LZS:PT3A5L24&lang=enders.com/bilddb/cax\_de.aspx?mlfb=LZS:PT3A5L24&lang=enders.com/bilddb/cax\_de.aspx?mlfb=LZS:PT3A5L24&lang=enders.com/bilddb/cax\_de.aspx?mlfb=LZS:PT3A5L24&lang=enders.com/bilddb/cax\_de.aspx?mlfb=LZS:PT3A5L24&lang=enders.com/bilddb/cax\_de.aspx.com/bilddb/cax_de.aspx.com$ 

**Characteristic: Derating** 

https://support.industry.siemens.com/cs/ww/en/ps/LZS:PT3A5L24/manual







last modified: 10/13/2021 🖸

LZS:PT3A5L24 Page 4/4

## **Mouser Electronics**

**Authorized Distributor** 

Click to View Pricing, Inventory, Delivery & Lifecycle Information:

Siemens:

LZS:PT3A5L24