SIEMENS

Data sheet 7PV1540-1AW30



Timing relay, electronic OFF delay without control signal, 1 change-over contact 7 time ranges 0.05...100 s 12-240 V AC/DC with LED, Screw terminal

product brand name	SIRIUS			
product designation	timing relay			
design of the product	With OFF-delay			
product type designation	7PV15			
General technical data				
product component semi-conductor output	No			
product extension required remote control	No			
product extension optional remote control	No			
insulation voltage for overvoltage category III according to IEC 60664 with degree of pollution 3 rated value	300 V			
test voltage for isolation test	2.2 kV			
degree of pollution	2			
surge voltage resistance rated value	4 000 V			
test voltage for surge voltage test	4 800 V			
protection class IP	IP20			
shock resistance according to IEC 60068-2-27	11g / 15 ms			
vibration resistance according to IEC 60068-2-6	10 55 Hz: 0.35 mm			
mechanical service life (operating cycles) typical	10 000 000			
electrical endurance (operating cycles) at AC-15 at 230 V typical	100 000			
adjustable time	0.05 100 s			
relative setting accuracy relating to full-scale value	5 %; +/-			
minimum ON period	35 ms			
recovery time	500 ms			
reference code according to IEC 81346-2	К			
relative repeat accuracy	2 %; +/-			
influence of the surrounding temperature	2% in complete temperature range for the set duration			
power supply influence	2% in complete voltage range for the set duration			
Substance Prohibitance (Date)	05/01/2012			
Control circuit/ Control				
type of voltage of the control supply voltage	AC/DC			
control supply voltage 1 at AC				
• at 50 Hz	12 240 V			
• at 60 Hz	12 240 V			
control supply voltage frequency 1	50 60 Hz			
control supply voltage 1				
• at DC	12 240 V			
operating range factor control supply voltage rated value at DC				
• initial value	0.85			
• full-scale value	1.1			

operating range factor control supply voltage rated value at AC at 50 Hz	
• initial value	0.85
• full-scale value	1.1
operating range factor control supply voltage rated value at	
AC at 60 Hz	
initial value	0.85
• full-scale value	1.1
Switching Function	
switching function	
ON-delay	No
ON-delay/instantaneous contact	No
passing make contact	No
passing make contact/instantaneous contact	No
OFF delay	Yes
switching function	
flashing symmetrically with interval start/instantaneous	No
 flashing symmetrically with interval start 	No
flashing symmetrically with pulse start/instantaneous	No
flashing symmetrically with pulse start	No
 flashing asymmetrically with interval start 	No
flashing asymmetrically with pulse start	No
switching function	
 star-delta circuit with delay time 	No
star-delta circuit	No
switching function with control signal	
 additive ON-delay 	No
 passing break contact 	No
 passing break contact/instantaneous 	No
OFF delay	No
 OFF delay/instantaneous 	No
pulse delayed	No
 pulse delayed/instantaneous 	No
pulse-shaping	No
pulse-shaping/instantaneous	No
 additive ON-delay/instantaneous 	No
 ON-delay/OFF-delay 	No
 ON-delay/OFF-delay/instantaneous 	No
passing make contact	No
passing make contact/instantaneous contact	No
switching function of interval relay with control signal	
 retrotriggerable with deactivated control signal/instantaneous contact 	No
 retrotriggerable with switched-on control signal 	No
 retrotriggerable with switched-on control signal/instantaneous contact 	No
retriggerable with deactivated control signal	No
design of the control terminal non-floating	No
Short-circuit protection	
design of the fuse link for short-circuit protection of the auxiliary switch required	fuse gL/gG: 4 A
Auxiliary circuit	
material of switching contacts	AgSnO2
number of NC contacts	
delayed switching	0
instantaneous contact	0
number of NO contacts	
delayed switching	0
instantaneous contact	0
number of CO contacts	
delayed switching	1
instantaneous contact	0

operational current of auxiliary contacts at AC-15			
• maximum	3 A		
• at 24 V	3 A		
● at 250 V	3 A		
operational current of auxiliary contacts as NC contact at AC-15			
• at 24 V	3 A		
● at 250 V	3 A		
operational current of auxiliary contacts as NO contact at AC-15			
• at 24 V	3 A		
● at 250 V	3 A		
operational current of auxiliary contacts at DC-13	1 0.01		
operational current of auxiliary contacts at DC-13			
• at 24 V	1 A		
● at 125 V	0.22 A		
• at 250 V	0.1 A		
operating frequency with 3RT2 contactor maximum	5 000 1/h		
contact reliability of auxiliary contacts	one incorrect switching operation of 100 million switching operations (17 V, 5 mA) $$		
contact rating of auxiliary contacts according to UL	R150 / B300		
switching capacity current with inductive load	0.01 3 A		
Inputs/ Outputs			
product function			
 at the relay outputs switchover delayed/without delay 	No		
• non-volatile	Yes		
Electromagnetic compatibility			
EMC immunity according to IEC 61812-1	EN 61000-6-2		
conducted interference			
 due to burst according to IEC 61000-4-4 	2 kV network connection / 1 kV control connection		
 due to conductor-earth surge according to IEC 61000-4-5 	2 kV		
due to conductor-conductor surge according to IEC	1 kV		
61000-4-5			
field-based interference according to IEC 61000-4-3	10 V/m		
electrostatic discharge according to IEC 61000-4-2	4 kV contact discharge / 8 kV air discharge		
	4 kV contact discharge / 8 kV air discharge		
electrostatic discharge according to IEC 61000-4-2 Safety related data type of insulation	4 kV contact discharge / 8 kV air discharge Basic insulation		
electrostatic discharge according to IEC 61000-4-2 Safety related data type of insulation category according to EN 954-1			
electrostatic discharge according to IEC 61000-4-2 Safety related data type of insulation category according to EN 954-1 Connections/ Terminals	Basic insulation		
electrostatic discharge according to IEC 61000-4-2 Safety related data type of insulation category according to EN 954-1 Connections/ Terminals product component removable terminal for auxiliary and control circuit	Basic insulation none		
electrostatic discharge according to IEC 61000-4-2 Safety related data type of insulation category according to EN 954-1 Connections/ Terminals product component removable terminal for auxiliary and control circuit type of electrical connection for auxiliary and control circuit	Basic insulation none		
electrostatic discharge according to IEC 61000-4-2 Safety related data type of insulation category according to EN 954-1 Connections/ Terminals product component removable terminal for auxiliary and control circuit type of electrical connection for auxiliary and control circuit type of connectable conductor cross-sections	Basic insulation none No screw-type terminals		
electrostatic discharge according to IEC 61000-4-2 Safety related data type of insulation category according to EN 954-1 Connections/ Terminals product component removable terminal for auxiliary and control circuit type of electrical connection for auxiliary and control circuit type of connectable conductor cross-sections • solid	Basic insulation none No screw-type terminals 1x (0.2 2.5 mm²)		
electrostatic discharge according to IEC 61000-4-2 Safety related data type of insulation category according to EN 954-1 Connections/ Terminals product component removable terminal for auxiliary and control circuit type of electrical connection for auxiliary and control circuit type of connectable conductor cross-sections • solid • finely stranded with core end processing	Basic insulation none No screw-type terminals 1x (0.2 2.5 mm²) 1x (0.25 1.5 mm²)		
electrostatic discharge according to IEC 61000-4-2 Safety related data type of insulation category according to EN 954-1 Connections/ Terminals product component removable terminal for auxiliary and control circuit type of electrical connection for auxiliary and control circuit type of connectable conductor cross-sections • solid • finely stranded with core end processing • finely stranded without core end processing	Basic insulation none No screw-type terminals 1x (0.2 2.5 mm²) 1x (0.25 1.5 mm²) 1x (0.2 1.5 mm²)		
electrostatic discharge according to IEC 61000-4-2 Safety related data type of insulation category according to EN 954-1 Connections/ Terminals product component removable terminal for auxiliary and control circuit type of electrical connection for auxiliary and control circuit type of connectable conductor cross-sections • solid • finely stranded with core end processing • finely stranded without core end processing • for AWG cables solid	Basic insulation none No screw-type terminals 1x (0.2 2.5 mm²) 1x (0.25 1.5 mm²) 1x (0.2 1.5 mm²) 1x (0.2 1.5 mm²)		
electrostatic discharge according to IEC 61000-4-2 Safety related data type of insulation category according to EN 954-1 Connections/ Terminals product component removable terminal for auxiliary and control circuit type of electrical connection for auxiliary and control circuit type of connectable conductor cross-sections • solid • finely stranded with core end processing • finely stranded without core end processing • for AWG cables solid • for AWG cables stranded	Basic insulation none No screw-type terminals 1x (0.2 2.5 mm²) 1x (0.25 1.5 mm²) 1x (0.2 1.5 mm²)		
electrostatic discharge according to IEC 61000-4-2 Safety related data type of insulation category according to EN 954-1 Connections/ Terminals product component removable terminal for auxiliary and control circuit type of electrical connection for auxiliary and control circuit type of connectable conductor cross-sections • solid • finely stranded with core end processing • finely stranded without core end processing • for AWG cables solid • for AWG cables stranded connectable conductor cross-section	Basic insulation none No screw-type terminals 1x (0.2 2.5 mm²) 1x (0.25 1.5 mm²) 1x (0.2 1.5 mm²) 1x (24 14) 1x (24 14)		
electrostatic discharge according to IEC 61000-4-2 Safety related data type of insulation category according to EN 954-1 Connections/ Terminals product component removable terminal for auxiliary and control circuit type of electrical connection for auxiliary and control circuit type of connectable conductor cross-sections • solid • finely stranded with core end processing • finely stranded without core end processing • for AWG cables solid • for AWG cables stranded connectable conductor cross-section • solid	Basic insulation none No screw-type terminals 1x (0.2 2.5 mm²) 1x (0.25 1.5 mm²) 1x (0.2 1.5 mm²) 1x (24 14) 1x (24 14)		
electrostatic discharge according to IEC 61000-4-2 Safety related data type of insulation category according to EN 954-1 Connections/ Terminals product component removable terminal for auxiliary and control circuit type of electrical connection for auxiliary and control circuit type of connectable conductor cross-sections • solid • finely stranded with core end processing • for AWG cables solid • for AWG cables stranded connectable conductor cross-section • solid • finely stranded with core end processing	Basic insulation none No screw-type terminals 1x (0.2 2.5 mm²) 1x (0.25 1.5 mm²) 1x (0.2 1.5 mm²) 1x (24 14) 1x (24 14) 0.2 2.5 m² 0.25 1.5 m²		
electrostatic discharge according to IEC 61000-4-2 Safety related data type of insulation category according to EN 954-1 Connections/ Terminals product component removable terminal for auxiliary and control circuit type of electrical connection for auxiliary and control circuit type of connectable conductor cross-sections • solid • finely stranded with core end processing • for AWG cables solid • for AWG cables stranded connectable conductor cross-section • solid • finely stranded with core end processing • finely stranded with core end processing	Basic insulation none No screw-type terminals 1x (0.2 2.5 mm²) 1x (0.25 1.5 mm²) 1x (0.2 1.5 mm²) 1x (24 14) 1x (24 14)		
electrostatic discharge according to IEC 61000-4-2 Safety related data type of insulation category according to EN 954-1 Connections/ Terminals product component removable terminal for auxiliary and control circuit type of electrical connection for auxiliary and control circuit type of connectable conductor cross-sections • solid • finely stranded with core end processing • for AWG cables solid • for AWG cables stranded connectable conductor cross-section • solid • finely stranded with core end processing • finely stranded with core end processing • finely stranded with core end processing • finely stranded without core end processing • finely stranded without core end processing	Basic insulation none No screw-type terminals 1x (0.2 2.5 mm²) 1x (0.25 1.5 mm²) 1x (0.2 1.5 mm²) 1x (24 14) 1x (24 14) 0.2 2.5 m² 0.25 1.5 m²		
electrostatic discharge according to IEC 61000-4-2 Safety related data type of insulation category according to EN 954-1 Connections/ Terminals product component removable terminal for auxiliary and control circuit type of electrical connection for auxiliary and control circuit type of connectable conductor cross-sections • solid • finely stranded with core end processing • finely stranded without core end processing • for AWG cables solid • for AWG cables stranded connectable conductor cross-section • solid • finely stranded with core end processing • finely stranded without core end processing • finely stranded without core end processing • finely stranded without core end processing • solid	Basic insulation none No screw-type terminals 1x (0.2 2.5 mm²) 1x (0.25 1.5 mm²) 1x (0.2 1.5 mm²) 1x (24 14) 1x (24 14) 0.2 2.5 m² 0.25 1.5 m² 0.2 1.5 m² 24 14		
electrostatic discharge according to IEC 61000-4-2 Safety related data type of insulation category according to EN 954-1 Connections/ Terminals product component removable terminal for auxiliary and control circuit type of electrical connection for auxiliary and control circuit type of connectable conductor cross-sections • solid • finely stranded with core end processing • finely stranded without core end processing • for AWG cables solid • for AWG cables stranded connectable conductor cross-section • solid • finely stranded with core end processing • finely stranded with core end processing • finely stranded with core end processing • finely stranded without core end processing • finely stranded without core end processing AWG number as coded connectable conductor cross section • solid • stranded	Basic insulation none No screw-type terminals 1x (0.2 2.5 mm²) 1x (0.25 1.5 mm²) 1x (0.2 1.5 mm²) 1x (24 14) 1x (24 14) 0.2 2.5 m² 0.25 1.5 m² 0.2 1.5 m²		
electrostatic discharge according to IEC 61000-4-2 Safety related data type of insulation category according to EN 954-1 Connections/ Terminals product component removable terminal for auxiliary and control circuit type of electrical connection for auxiliary and control circuit type of connectable conductor cross-sections • solid • finely stranded with core end processing • for AWG cables solid • for AWG cables stranded connectable conductor cross-section • solid • finely stranded with core end processing • finely stranded with core end processing • finely stranded with core end processing • finely stranded without core end processing • finely stranded without core end processing AWG number as coded connectable conductor cross section • solid • stranded Installation/ mounting/ dimensions	Basic insulation none No screw-type terminals 1x (0.2 2.5 mm²) 1x (0.25 1.5 mm²) 1x (0.2 1.5 mm²) 1x (24 14) 1x (24 14) 0.2 2.5 m² 0.25 1.5 m² 2 24 14 24 14		
electrostatic discharge according to IEC 61000-4-2 Safety related data type of insulation category according to EN 954-1 Connections/ Terminals product component removable terminal for auxiliary and control circuit type of electrical connection for auxiliary and control circuit type of connectable conductor cross-sections • solid • finely stranded with core end processing • for AWG cables solid • for AWG cables stranded connectable conductor cross-section • solid • finely stranded with core end processing • finely stranded with core end processing • finely stranded with core end processing • finely stranded without core end processing AWG number as coded connectable conductor cross section • solid • stranded Installation/ mounting/ dimensions mounting position	Basic insulation none No screw-type terminals 1x (0.2 2.5 mm²) 1x (0.25 1.5 mm²) 1x (0.2 1.5 mm²) 1x (24 14) 1x (24 14) 0.2 2.5 m² 0.25 1.5 m² 0.2 1.5 m² 24 14 any		
electrostatic discharge according to IEC 61000-4-2 Safety related data type of insulation category according to EN 954-1 Connections/ Terminals product component removable terminal for auxiliary and control circuit type of electrical connection for auxiliary and control circuit type of connectable conductor cross-sections • solid • finely stranded with core end processing • for AWG cables solid • for AWG cables stranded connectable conductor cross-section • solid • finely stranded with core end processing • finely stranded with core end processing • finely stranded with core end processing • finely stranded without core end processing • finely stranded without core end processing • finely stranded without core end processing AWG number as coded connectable conductor cross section • solid • stranded Installation/ mounting/ dimensions mounting position fastening method	Basic insulation none No screw-type terminals 1x (0.2 2.5 mm²) 1x (0.2 1.5 mm²) 1x (0.2 1.5 mm²) 1x (24 14) 1x (24 14) 0.2 2.5 m² 0.25 1.5 m² 0.2 1.5 m² 24 14 any snap-on fastening on 35 mm DIN rail		
electrostatic discharge according to IEC 61000-4-2 Safety related data type of insulation category according to EN 954-1 Connections/ Terminals product component removable terminal for auxiliary and control circuit type of electrical connection for auxiliary and control circuit type of connectable conductor cross-sections • solid • finely stranded with core end processing • finely stranded without core end processing • for AWG cables solid • for AWG cables stranded connectable conductor cross-section • solid • finely stranded with core end processing • finely stranded without core end processing • finely stranded without core end processing • solid • stranded Installation/ mounting/ dimensions mounting position fastening method height	Basic insulation none No screw-type terminals 1x (0.2 2.5 mm²) 1x (0.25 1.5 mm²) 1x (0.2 1.5 mm²) 1x (24 14) 1x (24 14) 0.2 2.5 m² 0.25 1.5 m² 0.2 1.5 m² 0.2 1.5 m² 24 14 any snap-on fastening on 35 mm DIN rail 90 mm		
electrostatic discharge according to IEC 61000-4-2 Safety related data type of insulation category according to EN 954-1 Connections/ Terminals product component removable terminal for auxiliary and control circuit type of electrical connection for auxiliary and control circuit type of connectable conductor cross-sections • solid • finely stranded with core end processing • for AWG cables solid • for AWG cables stranded connectable conductor cross-section • solid • finely stranded with core end processing • finely stranded with core end processing • finely stranded with core end processing • finely stranded without core end processing • finely stranded without core end processing • finely stranded without core end processing AWG number as coded connectable conductor cross section • solid • stranded Installation/ mounting/ dimensions mounting position fastening method	Basic insulation none No screw-type terminals 1x (0.2 2.5 mm²) 1x (0.2 1.5 mm²) 1x (0.2 1.5 mm²) 1x (24 14) 1x (24 14) 0.2 2.5 m² 0.25 1.5 m² 0.2 1.5 m² 24 14 any snap-on fastening on 35 mm DIN rail		

required spacing			
with side-by-side mounting			
— forwards	0 mm		
— backwards	0 mm		
— upwards	0 mm		
— downwards	0 mm		
— at the side	0 mm		
 for grounded parts 			
— forwards	0 mm		
— backwards	0 mm		
— upwards	0 mm		
— at the side	0 mm		
— downwards	0 mm		
 for live parts 			
— forwards	0 mm		
— backwards	0 mm		
— upwards	0 mm		
— downwards	0 mm		
— at the side	0 mm		
Ambient conditions			
installation altitude at height above sea level maximum	2 000 m		
ambient temperature			
 during operation 	-25 +55 °C		
 during storage 	-40 +70 °C		
during transport	-40 +70 °C		
relative humidity during operation	15 85 %		
Certificates/ approvals			
General Product Approval		EMC	Declaration of Conformity

Confirmation











Declaration of Con-Test Certificates other **Environment** formity



Type Test Certificates/Test Report

Confirmation

Environmental Confirmations

Further information

Siemens has decided to exit the Russian market (see here).

https://press.siemens.com/global/en/pressrelease/siemens-wind-down-russian-business

Siemens is working on the renewal of the current EAC certificates.

Please contact your local Siemens office on the status of validity of the EAC certification if you intend to import or offer to supply these products to an EAC relevant market (other than the sanctioned EAEU member states Russia or Belarus).

Information on the packaging

https://support.industry.siemens.com/cs/ww/en/view/109813875

Information- and Downloadcenter (Catalogs, Brochures,...)

https://www.siemens.com/ic10

Industry Mall (Online ordering system)

https://mall.industry.siemens.com/mall/en/en/Catalog/product?mlfb=7PV1540-1AW30

Cax online generator

http://support.automation.siemens.com/WW/CAXorder/default.aspx?lang=en&mlfb=7PV1540-1AW30

Service&Support (Manuals, Certificates, Characteristics, FAQs,...)

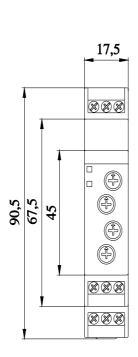
https://support.industry.siemens.com/cs/ww/en/ps/7PV1540-1AW30

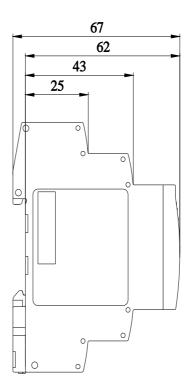
Image database (product images, 2D dimension drawings, 3D models, device circuit diagrams, EPLAN macros, ...)

http://www.automation.siemens.com/bilddb/cax_de.aspx?mlfb=7PV1540-1AW30&lang=en

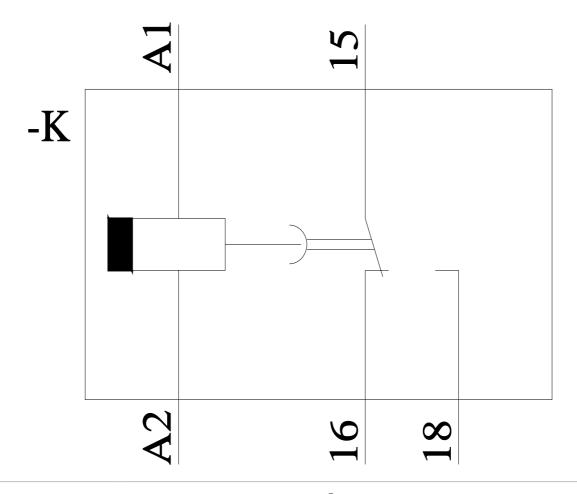
Characteristic: Derating

https://support.industry.siemens.com/cs/ww/en/ps/7PV1540-1AW30/manual






Alle Bemassungswerte sind in Millimeter (mm) angegeben All dimensions are in millimeters (mm)



last modified: 11/21/2022 🖸



Mouser Electronics

Authorized Distributor

Click to View Pricing, Inventory, Delivery & Lifecycle Information:

Siemens:

7PV15401AW30