# **SIEMENS**

Data sheet 5SY4515-5



Miniature circuit breaker 230 V 10kA, 1+N-pole, A, 1.6 A, D=70 mm

Model			
product brand name	SENTRON		
product designation	Miniature circuit breaker		
General technical data			
number of poles	2		
design of pole	1P+N		
tripping characteristic class	A		
mechanical service life (operating cycles) typical	10 000		
overvoltage category	III		
degree of pollution	3		
Voltage			
type of voltage of the operating voltage	AC		
insulation voltage (Ui)			
<ul> <li>with single-phase operation at AC rated value</li> </ul>	250 V		
supply voltage with single-phase operation at AC rated value	230 V		
Supply voltage			
supply voltage			
at AC rated value	230 V		
<ul> <li>at DC rated value</li> </ul>	60 V		
value range of the supply voltage frequency	50/60 Hz		
operating voltage at DC rated value maximum	72 V		
Protection class			
protection class IP	IP20, with connected conductors		
Switching capacity			
switching capacity current			
<ul> <li>at DC according to IEC 60947-2 rated value</li> </ul>	15 kA		
<ul> <li>according to EN 60898 rated value</li> </ul>	10 kA		
<ul> <li>according to IEC 60947-2 rated value</li> </ul>	35 kA		
Dissipation			
power loss [W] for rated value of the current at AC in hot operating state per pole	2.1 W		
suitability for operation	Mechanical engineering / industry		
Product details			
product component			
<ul> <li>combined terminal top</li> </ul>	Yes		
<ul> <li>combined terminal bottom</li> </ul>	Yes		
neutral conductor switching	Yes		
product feature			
<ul> <li>properties for main switches in accordance with EN 60204-1</li> </ul>	Yes		

• halogen-free	Yes
sealable	Yes
• silicon-free	Yes
product extension installable supplementary devices	Yes
Short circuit	
short-circuit current breaking capacity (Icn)	
at AC according to UL 1077 and CSA C22.2 No.235	5 kA
Connections	
connectable conductor cross-section solid	
• minimum	0.75 mm <sup>2</sup>
• maximum	35 mm²
connectable conductor cross-section stranded	
• minimum	0.75 mm <sup>2</sup>
• maximum	35 mm²
connectable conductor cross-section finely stranded with core end processing	
• minimum	0.75 mm²
• maximum	25 mm²
AWG number as coded connectable conductor cross section	
• minimum	18
• maximum	4
tightening torque [lbf·in] with screw-type terminals	
• minimum	22 lbf·in
• maximum	31 lbf·in
tightening torque with screw-type terminals	
• minimum	2.5 N·m
• maximum	3.5 N·m
position of power supply cord	Any
Mechanical Design	
height	90 mm
width	36 mm
depth	76 mm
installation depth	70 mm
number of modular width units	2
fastening method	Quick assembly system
mounting position	any
net weight	325 g
Environmental conditions	
influence of the surrounding temperature	max. 95% to 55°C, max. 55% to 70°C, max. 35% to 75°C
standard	IEC / EN 60898-1, IEC / EN 60947-2 / UL1077
vibration resistance according to IEC 60068-2-6	±1mm at 5 to 25Hz; 50m/s² at 25 to 150Hz
ambient temperature during operation	
• minimum	-40 °C
• maximum	70 °C
ambient temperature during storage	
• minimum	-40 °C
• maximum	75 °C
number of test cycles for environmental testing according to IEC 60068-2-30	6
General Product Approval	

Confirmation





Miscellaneous



Miscellaneous

Declaration of Conformity	Test Certificates	Marine / Shipping
---------------------------	-------------------	-------------------





**Miscellaneous Special Test Certific**ate





other		Railway		Environment	
Miscellaneous	Confirmation	Vibration and Shock	Confirmation	Environmental Con-	

Siemens has decided to exit the Russian market (see here).

https://press.siemens.com/global/en/pressrelease/siemens-wind-down-russian-business

#### Siemens is working on the renewal of the current EAC certificates.

Please contact your local Siemens office on the status of validity of the EAC certification if you intend to import or offer to supply these products to an EAC relevant market (other than the sanctioned EAEU member states Russia or Belarus).

### Information on the packaging

https://support.industry.siemens.com/cs/ww/en/view/109813875

Information- and Downloadcenter (Catalogs, Brochures,...)

http://www.siemens.com/lowvoltage/catalogs

Industry Mall (Online ordering system)

https://mall.industry.siemens.com/mall/en/en/Catalog/product?mlfb=5SY4515-5

Service&Support (Manuals, Certificates, Characteristics, FAQs,...)

https://support.industry.siemens.com/cs/ww/en/ps/5SY4515-5

Image database (product images, 2D dimension drawings, 3D models, device circuit diagrams, ...)

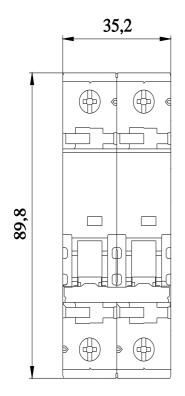
http://www.automation.siemens.com/bilddb/cax\_en.aspx?mlfb=5SY4515-5

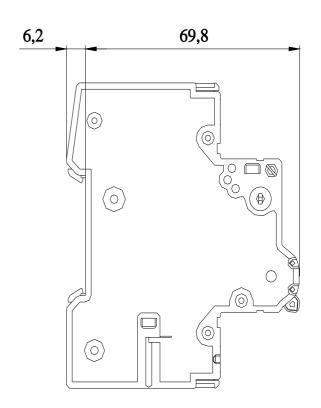
CAx-Online-Generator

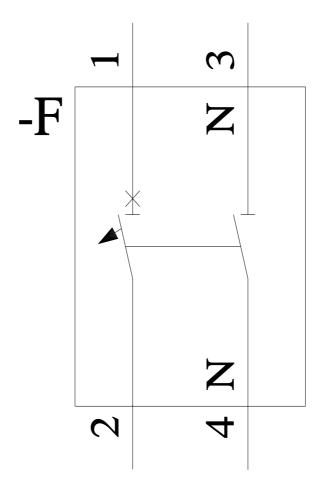
http://www.siemens.com/cax

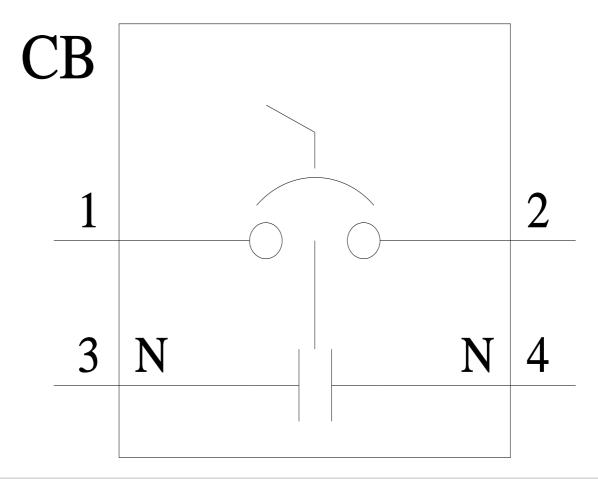
**Tender specifications** 

http://www.siemens.com/specifications









5SY45155 Page 4/5

last modified:

2/7/2023

## **Mouser Electronics**

**Authorized Distributor** 

Click to View Pricing, Inventory, Delivery & Lifecycle Information:

Siemens: 5SY45155