SIEMENS

Data sheet

5SY4210-6



Miniature circuit breaker 400 V 10kA, 2-pole, B, 10A, D=70 mm

Model			
product brand name	SENTRON		
product designation	Miniature circuit breaker		
General technical data			
number of poles	2		
design of pole	2P		
tripping characteristic class	В		
mechanical service life (operating cycles) typical	10 000		
overvoltage category	III		
degree of pollution	3		
Voltage			
type of voltage of the operating voltage	AC		
insulation voltage (Ui)			
 with single-phase operation at AC rated value 	440 V		
 with multi-phase operation at AC rated value 	440 V		
supply voltage with single-phase operation at AC rated value	230 V		
Supply voltage			
supply voltage			
 at AC rated value 	400 V		
• at DC rated value	60 V		
value range of the supply voltage frequency	50/60 Hz		
operating voltage at DC rated value maximum	72 V		
Protection class			
protection class IP	IP20, with connected conductors		
Switching capacity			
switching capacity current			
 at DC according to IEC 60947-2 rated value 	15 kA		
 according to EN 60898 rated value 	10 kA		
 according to IEC 60947-2 rated value 	20 kA		
energy limitation class	3		
Dissipation			
power loss [W] for rated value of the current at AC in hot operating state per pole	1.3 W		
suitability for operation	Mechanical engineering / industry		
Product details			
product component			
 combined terminal top 	Yes		
 combined terminal bottom 	Yes		
 neutral conductor switching 	No		
product feature			

• properties for main switches in accordance with	EN Yes			
60204-1				
 halogen-free 	Yes			
• sealable	Yes			
silicon-free	Yes			
product extension installable supplementary devices	Yes			
Short circuit				
short-circuit current breaking capacity (Icn)				
at AC according to UL 1077 and CSA C22.2 No	235 5 kA			
Connections				
connectable conductor cross-section solid				
• minimum	0.75 mm ²			
• maximum	35 mm²			
connectable conductor cross-section stranded				
• minimum	0.75 mm ²			
• maximum	35 mm²			
connectable conductor cross-section finely stranded w end processing	th core			
• minimum	0.75 mm²			
• maximum	25 mm²			
AWG number as coded connectable conductor cross s	ection			
• minimum	18			
• maximum	4			
tightening torque [lbf·in] with screw-type terminals				
minimum	22 lbf·in			
• maximum	31 lbf·in			
tightening torque with screw-type terminals				
• minimum	2.5 N·m			
• maximum				
	3.5 N·m			
	3.5 N·m Any			
position of power supply cord			_	
position of power supply cord Mechanical Design			_	
position of power supply cord	Any			
position of power supply cord Mechanical Design height width	Any 90 mm			
position of power supply cord Mechanical Design height width depth	Any 90 mm 36 mm			
position of power supply cord Mechanical Design height width	Any 90 mm 36 mm 76 mm			
position of power supply cord Mechanical Design height width depth installation depth number of modular width units	Any 90 mm 36 mm 76 mm 70 mm 2	mbly system		
position of power supply cord Mechanical Design height width depth installation depth number of modular width units fastening method	Any 90 mm 36 mm 76 mm 70 mm 2 Quick asse	mbly system		
position of power supply cord Mechanical Design height width depth installation depth number of modular width units	Any 90 mm 36 mm 76 mm 70 mm 2	mbly system		
position of power supply cord Mechanical Design height width depth installation depth number of modular width units fastening method mounting position net weight	Any	mbly system		
position of power supply cord Mechanical Design height width depth installation depth number of modular width units fastening method mounting position net weight Environmental conditions	Any 90 mm 36 mm 76 mm 70 mm 2 Quick asse any 306 g		max. 35% to 75°C	
position of power supply cord Mechanical Design height width depth installation depth number of modular width units fastening method mounting position net weight Environmental conditions influence of the surrounding temperature	Any 90 mm 36 mm 76 mm 70 mm 2 Quick asse any 306 g	o 55°C, max. 55% to 70°C, I		
position of power supply cord Mechanical Design height width depth installation depth number of modular width units fastening method mounting position net weight Environmental conditions influence of the surrounding temperature standard	Any 90 mm 36 mm 76 mm 70 mm 2 Quick asse any 306 g max. 95% t IEC / EN 60	o 55°C, max. 55% to 70°C, 1 1898-1, IEC / EN 60947-2 / U	JL1077	
position of power supply cord Mechanical Design height width depth installation depth number of modular width units fastening method mounting position net weight Environmental conditions influence of the surrounding temperature standard vibration resistance according to IEC 60068-2-6	Any 90 mm 36 mm 76 mm 70 mm 2 Quick asse any 306 g max. 95% t IEC / EN 60	o 55°C, max. 55% to 70°C, I	JL1077	
position of power supply cord Mechanical Design height width depth installation depth number of modular width units fastening method mounting position net weight Environmental conditions influence of the surrounding temperature standard vibration resistance according to IEC 60068-2-6 ambient temperature during operation	Any 90 mm 36 mm 76 mm 70 mm 2 Quick asse any 306 g max. 95% t IEC / EN 60 ±1mm at 5	o 55°C, max. 55% to 70°C, 1 1898-1, IEC / EN 60947-2 / U	JL1077	
position of power supply cord Mechanical Design height width depth installation depth number of modular width units fastening method mounting position net weight Environmental conditions influence of the surrounding temperature standard vibration resistance according to IEC 60068-2-6 ambient temperature during operation • minimum	Any	o 55°C, max. 55% to 70°C, 1 1898-1, IEC / EN 60947-2 / U	JL1077	
position of power supply cord Mechanical Design height width depth installation depth number of modular width units fastening method mounting position net weight Environmental conditions influence of the surrounding temperature standard vibration resistance according to IEC 60068-2-6 ambient temperature during operation • minimum • maximum	Any 90 mm 36 mm 76 mm 70 mm 2 Quick asse any 306 g max. 95% t IEC / EN 60 ±1mm at 5	o 55°C, max. 55% to 70°C, 1 1898-1, IEC / EN 60947-2 / U	JL1077	
position of power supply cord Mechanical Design height width depth installation depth number of modular width units fastening method mounting position net weight Environmental conditions influence of the surrounding temperature standard vibration resistance according to IEC 60068-2-6 ambient temperature during operation • minimum	Any	o 55°C, max. 55% to 70°C, 1 1898-1, IEC / EN 60947-2 / U	JL1077	
position of power supply cord Mechanical Design height width depth installation depth number of modular width units fastening method mounting position net weight Environmental conditions influence of the surrounding temperature standard vibration resistance according to IEC 60068-2-6 ambient temperature during operation • minimum • maximum ambient temperature during storage • minimum	Any 90 mm 36 mm 76 mm 70 mm 2 Quick asse any 306 g max. 95% t IEC / EN 60 ±1mm at 5 -40 °C 70 °C -40 °C	o 55°C, max. 55% to 70°C, 1 1898-1, IEC / EN 60947-2 / U	JL1077	
position of power supply cord Mechanical Design height width depth installation depth number of modular width units fastening method mounting position net weight Environmental conditions influence of the surrounding temperature standard vibration resistance according to IEC 60068-2-6 ambient temperature during operation • minimum • maximum ambient temperature during storage • minimum • maximum • maximum • maximum	Any 90 mm 36 mm 76 mm 70 mm 2 Quick asse any 306 g max. 95% t IEC / EN 60 ±1mm at 5 -40 °C 70 °C -40 °C 75 °C	o 55°C, max. 55% to 70°C, 1 1898-1, IEC / EN 60947-2 / U	JL1077	
position of power supply cord Mechanical Design height width depth installation depth number of modular width units fastening method mounting position net weight Environmental conditions influence of the surrounding temperature standard vibration resistance according to IEC 60068-2-6 ambient temperature during operation • minimum • maximum ambient temperature during storage • minimum • maximum number of test cycles for environmental testing accord 60068-2-30	Any 90 mm 36 mm 76 mm 70 mm 2 Quick asse any 306 g max. 95% t IEC / EN 60 ±1mm at 5 -40 °C 70 °C -40 °C 75 °C	o 55°C, max. 55% to 70°C, 1 1898-1, IEC / EN 60947-2 / U	JL1077	
position of power supply cord Mechanical Design height width depth installation depth number of modular width units fastening method mounting position net weight Environmental conditions influence of the surrounding temperature standard vibration resistance according to IEC 60068-2-6 ambient temperature during operation • minimum • maximum ambient temperature during storage • minimum • maximum • maximum • maximum	Any 90 mm 36 mm 76 mm 70 mm 2 Quick asse any 306 g max. 95% t IEC / EN 60 ±1mm at 5 -40 °C 70 °C -40 °C 75 °C	o 55°C, max. 55% to 70°C, 1 1898-1, IEC / EN 60947-2 / U	JL1077	
position of power supply cord Mechanical Design height width depth installation depth number of modular width units fastening method mounting position net weight Environmental conditions influence of the surrounding temperature standard vibration resistance according to IEC 60068-2-6 ambient temperature during operation • minimum • maximum ambient temperature during storage • minimum • maximum number of test cycles for environmental testing accord 60068-2-30	Any 90 mm 36 mm 76 mm 70 mm 2 Quick asse any 306 g max. 95% t IEC / EN 60 ±1mm at 5 -40 °C 70 °C -40 °C 75 °C	o 55°C, max. 55% to 70°C, 1 1898-1, IEC / EN 60947-2 / U	JL1077	Miscellaneous
position of power supply cord Mechanical Design height width depth installation depth number of modular width units fastening method mounting position net weight Environmental conditions influence of the surrounding temperature standard vibration resistance according to IEC 60068-2-6 ambient temperature during operation • minimum • maximum ambient temperature during storage • minimum • maximum number of test cycles for environmental testing accord 60068-2-30 General Product Approval	Any 90 mm 36 mm 76 mm 70 mm 2 Quick asse any 306 g max. 95% t IEC / EN 60 ±1mm at 5 -40 °C 70 °C -40 °C 75 °C	o 55°C, max. 55% to 70°C, 1 1898-1, IEC / EN 60947-2 / U	JL1077	Miscellaneous
position of power supply cord Mechanical Design height width depth installation depth number of modular width units fastening method mounting position net weight Environmental conditions influence of the surrounding temperature standard vibration resistance according to IEC 60068-2-6 ambient temperature during operation • minimum • maximum ambient temperature during storage • minimum • maximum number of test cycles for environmental testing accord 60068-2-30 General Product Approval	Any 90 mm 36 mm 76 mm 70 mm 2 Quick asse any 306 g max. 95% t IEC / EN 60 ±1mm at 5 -40 °C 70 °C -40 °C 75 °C	o 55°C, max. 55% to 70°C, 1 1898-1, IEC / EN 60947-2 / U	JL1077	Miscellaneous
position of power supply cord Mechanical Design height width depth installation depth number of modular width units fastening method mounting position net weight Environmental conditions influence of the surrounding temperature standard vibration resistance according to IEC 60068-2-6 ambient temperature during operation • minimum • maximum ambient temperature during storage • minimum • maximum number of test cycles for environmental testing accord 60068-2-30 General Product Approval	Any 90 mm 36 mm 76 mm 70 mm 2 Quick asse any 306 g max. 95% t IEC / EN 60 ±1mm at 5 -40 °C 70 °C -40 °C 75 °C	o 55°C, max. 55% to 70°C, 1 1898-1, IEC / EN 60947-2 / U	JL1077	Niscellaneous
position of power supply cord Mechanical Design height width depth installation depth number of modular width units fastening method mounting position net weight Environmental conditions influence of the surrounding temperature standard vibration resistance according to IEC 60068-2-6 ambient temperature during operation • minimum • maximum ambient temperature during storage • minimum • maximum number of test cycles for environmental testing accord 60068-2-30 General Product Approval	Any 90 mm 36 mm 76 mm 70 mm 2 Quick asse any 306 g max. 95% t IEC / EN 60 ±1mm at 5 -40 °C 70 °C -40 °C 75 °C	o 55°C, max. 55% to 70°C, 1 1898-1, IEC / EN 60947-2 / U	JL1077	Miscellaneous

EHC	<u>Miscellaneous</u>	RCM	CE EG-Konf.	UK CA	<u>Miscellaneous</u>			
Test Certificates	Marine / Shipping							
<u>Special Test Certific-</u> <u>ate</u>	ABS	BUREAU VERITAS	Llovd's Kegister us	RINA	DNV-GL			
other		Railway		Environment				
<u>Miscellaneous</u>	<u>Confirmation</u>	Vibration and Shock	<u>Confirmation</u>	Environmental Con- firmations				
Further information Siemens has decided to exit the Russian market (see here). https://press.siemens.com/global/en/pressrelease/siemens-wind-down-russian-business Siemens is working on the renewal of the current EAC certificates.								

Please contact your local Siemens office on the status of validity of the EAC certification if you intend to import or offer to supply these products to an EAC relevant market (other than the sanctioned EAEU member states Russia or Belarus).

Information on the packaging

https://support.industry.siemens.com/cs/ww/en/view/109813875

Information- and Downloadcenter (Catalogs, Brochures,...)

http://www.siemens.com/lowvoltage/catalogs

Industry Mall (Online ordering system)

https://mall.industry.siemens.com/mall/en/en/Catalog/product?mlfb=5SY4210-6

Service&Support (Manuals, Certificates, Characteristics, FAQs,...)

https://support.industry.siemens.com/cs/ww/en/ps/5SY4210-6

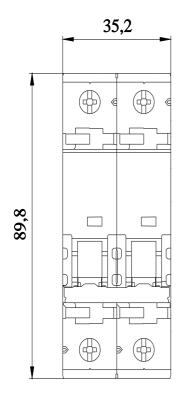
Image database (product images, 2D dimension drawings, 3D models, device circuit diagrams, ...) http://www.automation.siemens.com/bilddb/cax_en.aspx?mlfb=5SY4210-6

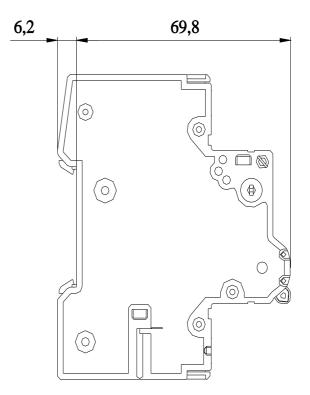
CAx-Online-Generator

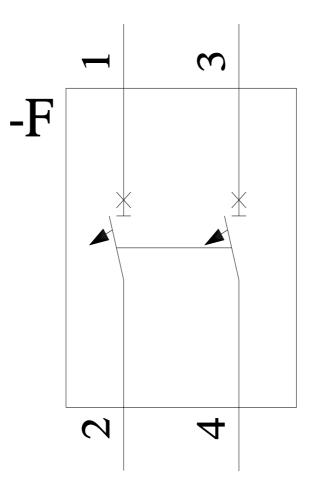
http://www.siemens.com/cax

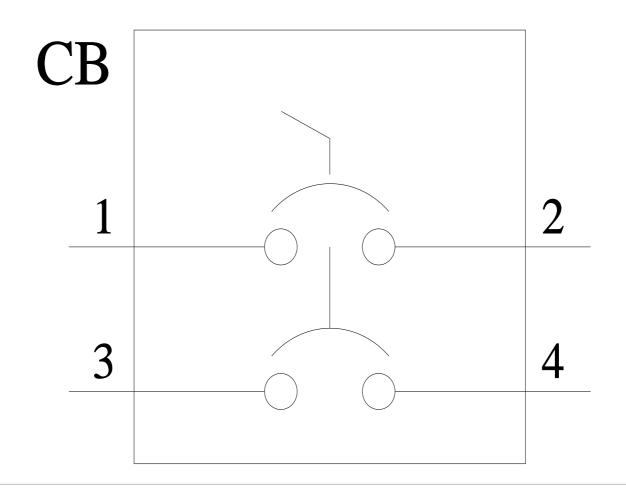
Tender specifications

http://www.siemens.com/specifications









last modified:

2/7/2023 🖸

Mouser Electronics

Authorized Distributor

Click to View Pricing, Inventory, Delivery & Lifecycle Information:

Siemens: 5SY42106