# SIEMENS

#### Data sheet

### 3VA6440-7KQ31-0AA0



circuit breaker 3VA6 UL frame 600 breaking capacity class C 100kA @ 480V 3pole, line protection ETU860, LSIG, In=400A overload protection Ir=160A...400A short-circuit protection Isd=0.6..10x In, Ii=1.5..12x In N conductor protection optionally with external current transformer, up to 160% ground-fault protection Ig=0.2...1 x In, tg=0.05-0.8s without connection

| Model   |   |  |  |  |
|---|---|--|--|--|
| product brand name  | SENTRON                                 |  |  |  |
| product designation   | Molded-case circuit breaker             |  |  |  |
| product designation / according to UL file  | CLAE                                    |  |  |  |
| design of the product   | System protection                       |  |  |  |
| design of the load switch / according to UL 489 / Heating, Air<br>Conditioning, and Refrigeration circuit breaker (HACR Type) | Yes                                     |  |  |  |
| design of the overcurrent release   | ETU860                                  |  |  |  |
| protection function of the overcurrent release  | LSIG                                    |  |  |  |
| number of poles   | 3                                       |  |  |  |
| General technical data  |   |  |  |  |
| insulation voltage / rated value  | 800 V                                   |  |  |  |
| operating voltage / at AC / rated value   | 690 V                                   |  |  |  |
| power loss [W] / maximum  | 70 W                                    |  |  |  |
| power loss [W] / for rated value of the current / at AC / in hot<br>operating state / per pole                                | 23.33 W                                 |  |  |  |
| mechanical service life (operating cycles) / typical  | 20 000                                  |  |  |  |
| electrical endurance (operating cycles) / at AC-1 / at 380/415 V  | 4 000                                   |  |  |  |
| electrical endurance (operating cycles) / at AC-1 / at 690 V  | 3 500                                   |  |  |  |
| electrical endurance (operating cycles) / at 480 V  | 4 000                                   |  |  |  |
| electrical endurance (operating cycles) / at 600 V  | 3 500                                   |  |  |  |
| product feature / for neutral conductors / upgradable/retrofittable / short-circuit and overload proof                        | Yes                                     |  |  |  |
| ground-fault monitoring version   | Summation current formation L-conductor |  |  |  |
| product function  |   |  |  |  |
| <ul> <li>communication function</li> </ul>  | Yes                                     |  |  |  |
| <ul> <li>other measurement function</li> </ul>  | Yes                                     |  |  |  |
| Net Weight  | 5.3 kg                                  |  |  |  |
| Current   |   |  |  |  |
| marking / according to UL 489 / 100%-rated breaker  | No                                      |  |  |  |
| operational current   |   |  |  |  |
| ● at 40 °C  | 400 A                                   |  |  |  |
| • at 45 °C  | 400 A                                   |  |  |  |
| • at 50 °C  | 400 A                                   |  |  |  |
| • at 55 °C  | 400 A                                   |  |  |  |
| • at 60 °C  | 400 A                                   |  |  |  |
| ● at 65 °C  | 400 A                                   |  |  |  |
| • at 70 °C  | 400 A                                   |  |  |  |
| Switching capacity according to IEC 60947   |   |  |  |  |
| switching capacity class of the circuit breaker   | С                                       |  |  |  |
| maximum short-circuit current breaking capacity (Icu)   |   |  |  |  |

| • at 240 V  | 150 kA           |
|---|------------------|
| • at 415 V  | 110 kA           |
| • at 690 V  | 6 kA             |
| operating short-circuit current breaking capacity (Ics)<br>• at 240 V                                 | 150 kA           |
| • at 240 V<br>• at 415 V  | 150 KA<br>110 kA |
| • at 690 V  | 6 kA             |
| short-circuit current making capacity (Icm)   |                  |
| • at 240 V  | 330 kA           |
| • at 415 V  | 242 kA           |
| • at 690 V  | 9 kA             |
| Switching capacity according to UL 489  |                  |
| current breaking capacity   |                  |
| • at 240 V  | 200 kA           |
| • at 480 V  | 100 kA           |
| • at 600 V  | 35 kA            |
| Adjustable parameters   |                  |
| adjustable response value setting current (Ir) / of the L-trip / with I2t characteristic              |                  |
| • minimum   | 160 A            |
| • maximum   | 400 A            |
| adjustable response value delay time (tr) / for L-tripping / with I2t characteristic                  |                  |
| • minimum   | 0.5 s            |
| • maximum   | 25 s             |
| adjustable response value setting current (Isd) / of S-trip / with I0t characteristic                 |                  |
| • minimum   | 240 A            |
| • maximum   | 4 000 A          |
| adjustable response value setting current (Isd) / of S-trip / with<br>I2t characteristic              |                  |
| • minimum   | 240 A            |
| • maximum   | 4 000 A          |
| adjustable response value delay time (tsd) / for S-tripping / with I0t characteristic                 |                  |
| • minimum   | 0.05 s           |
| maximum     adjustable response value delay time (tsd) / for S-tripping / with     l2t characteristic | 0.5 s            |
| I∠t characteristic<br>● minimum   | 0.05 s           |
| • maximum   | 0.5 s            |
| adjustable response value setting current (li) / for I-tripping                                       |                  |
| minimum   | 600 A            |
| • maximum   | 4 800 A          |
| adjustable current response value current / for G-tripping / with                                     |                  |
| standard characteristic   |                  |
| • initial value   | 80 A             |
| ● full-scale value  | 400 A            |
| adjustable response value delay time (tg) / for G-tripping / with l0t characteristic                  |                  |
| • minimum   | 0.05 s           |
| • maximum   | 0.8 s            |
| adjustable response value setting current (Ig) / for G-tripping / with I2t characteristic             |                  |
| • minimum   | 80 A             |
| maximum     adjustable response value delay time (tg) / for G-tripping / with     l2t characteristic  | 400 A            |
| minimum   | 0.05 s           |
| • minimum<br>• maximum  | 0.05 S           |
| adjustable setting current (InN) / for N-tripping   |                  |
| minimum   | 0 A              |
| • maximum   | 0 A              |
| adjustable delay time / of S-trip / with I2t characteristic   | 0.5 s            |
| asjacable delay anter of e ther with the offered tensite  |                  |

| adjustable current responsion short-circuit trip unit | onse value current / of inst                                    | antaneous      |            |                      |                   |   |  |
|---|---|----------------|------------|----------------------|-------------------|---|--|
| • minimum   |   |                | 600 A      |                      |                   |   |  |
| maximum   |   |                | 4 800 A    |                      |                   |   |  |
| design of the N-conduct                               | tor protection  |                |            | e OFF; 20% to 160%   |                   |   |  |
| product function / groun                              | -   |                | Yes        | 3 011, 2070 10 10070 | ,                 |   |  |
|   | tripping / with standard cha                                    | aracteristic   | 100        |                      |                   |   |  |
| initial value   | anpping / what orandered one                                    |                | 0.05 s     |                      |                   |   |  |
| <ul> <li>full-scale value</li> </ul>                  |   |                | 0.03 S     |                      |                   |   |  |
| Mechanical Design                                     |   |                | 0.0 5      |                      |                   |   |  |
|   |   |                |            |                      |                   |   |  |
| product component                                     |   |                | No         |                      |                   |   |  |
| undervoltage rele                                     | ease  |                | No         |                      |                   |   |  |
| <ul> <li>voltage trigger</li> </ul>                   |   |                | No         |                      |                   |   |  |
| trip indicator  |   |                | No         |                      |                   |   |  |
| height [in]   |   |                | 9.76 in    |                      |                   |   |  |
| height  |   |                | 248 mm     |                      |                   |   |  |
| width [in]  |   |                | 5.43 in    |                      |                   |   |  |
| width   |   |                | 138 mm     |                      |                   |   |  |
| depth [in]  |   |                | 4.33 in    |                      |                   |   |  |
| depth   |   |                | 110 mm     |                      |                   |   |  |
| Connections   |   |                |            |                      |                   |   |  |
| arrangement of electric                               | arrangement of electrical connectors / for main current circuit |                |            | Without connection   |                   |   |  |
| type of electrical connection                         | ction / for main current circ                                   | cuit           | Without    |                      |                   |   |  |
| Auxiliary circuit                                     |   |                |            |                      |                   |   |  |
| number of CO contacts                                 | / for auxiliary contacts  |                | 0          |                      |                   |   |  |
| Accessories   |   |                | •          |                      |                   |   |  |
| product extension / opti                              | onal / motor drive  |                | Yes        |                      |                   |   |  |
| Environmental conditio                                |   |                | 163        | _                    |                   |   |  |
|   |   |                | 1040       |                      |                   |   |  |
| protection class IP / on                              | the front   |                | IP40       |                      |                   |   |  |
| ambient temperature                                   | ,   |                | 0.5.00     |                      |                   |   |  |
|   | <ul> <li>during operation / minimum</li> </ul>                  |                | -25 °C     |                      |                   |   |  |
| <ul> <li>during operation / maximum</li> </ul>        |   | 70 °C          |            |                      |                   |   |  |
| <ul> <li>during storage / minimum</li> </ul>          |   | -40 °C         |            |                      |                   |   |  |
| <ul> <li>during storage / r</li> </ul>                | maximum   |                | 80 °C      |                      |                   |   |  |
| Certificates  |   |                |            |                      |                   |   |  |
| reference code / accord                               | ling to IEC 81346-2   |                | Q          |                      |                   |   |  |
|   | as approval for NAVAL (n  | io combat      | Yes        |                      |                   |   |  |
| vessels) / supplement S                               |   |                |            |                      |                   |   |  |
| General Product App                                   | roval   |                |            |                      |                   |   |  |
|   |   |                |            |                      |                   |   |  |
| (m)   | <b>Confirmation</b>   | Ē              |            | ŝ                    |                   | Miscellaneous   |  |
| (m)   |   | (VL)           |            | (VL)                 | <u>D'E</u>        |   |  |
| CCC   |   |                |            | UL UL                | VDE               |   |  |
|   |   |                |            |                      |                   |   |  |
|   |   |                |            |                      |                   |   |  |
| General Product Ap-                                   |   |                |            |                      |                   |   |  |
| proval  | EMC   | Declaration of | Conformity | 1                    | Marine / Shipping |   |  |
|   |   |                | _          |                      |                   |   |  |
| rnr   | A   |                |            | "                    | Stand In the      | ST.S.   |  |
| FHI   | <u>/\/</u>  |                |            | CE                   | i de              | (「読録)   |  |
| LIIL  | RCM   | UK             |            | EG-Konf.             | ABS               | - And |  |
|   |   |                | -          |                      |                   | VERITAS   |  |
|   |   |                |            |                      |                   |   |  |
| Marine / Shipping                                     |   | other          |            |                      |                   | Dangerous Good  |  |
| indiano / omphilig                                    |   | 0.1101         |            |                      |                   | Dungorous Soou  |  |
| <b>¥</b> 8  |   | Confirmatio    | <u>n</u>   | Miscellaneous        | Miscellaneous     | Transport Information   |  |
| 44  | (C  |                |            |                      |                   |   |  |
| DNV   |   |                |            |                      |                   |   |  |
| DNV   | RMRS  |                |            |                      |                   |   |  |
|   |   |                |            |                      |                   |   |  |
|   |   |                |            |                      |                   |   |  |

Further information

Siemens has decided to exit the Russian market (see here).

https://press.siemens.com/global/en/pressrelease/siemens-wind-down-russian-business

Siemens is working on the renewal of the current EAC certificates.

Please contact your local Siemens office on the status of validity of the EAC certification if you intend to import or offer to supply these products to an EAC relevant market (other than the sanctioned EAEU member states Russia or Belarus).

Information on the packaging https://support.industry.siemens.com/cs/ww/en/view/109813875

Information- and Downloadcenter (Catalogs, Brochures,...)

http://www.siemens.com/lowvoltage/catalogs

Industry Mall (Online ordering system)

https://mall.industry.siemens.com/mall/en/en/Catalog/product?mlfb=3VA6440-7KQ31-0AA0

Service&Support (Manuals, Certificates, Characteristics, FAQs,...)

https://support.industry.siemens.com/cs/ww/en/ps/3VA6440-7KQ31-0AA0

Image database (product images, 2D dimension drawings, 3D models, device circuit diagrams, ...)

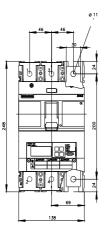
http://www.automation.siemens.com/bilddb/cax\_en.aspx?mlfb=3VA6440-7KQ31-0AA0

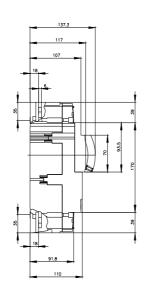
CAx-Online-Generator

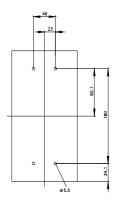
http://www.siemens.com/cax

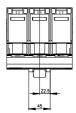
Tender specifications

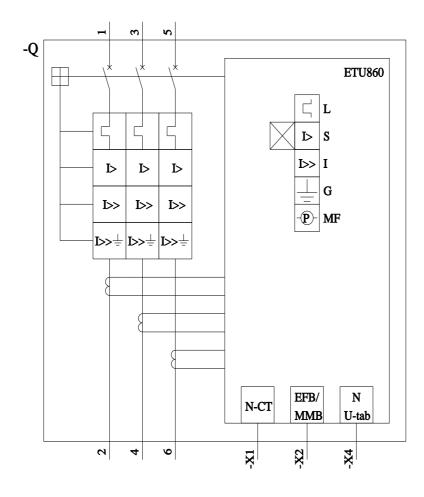
http://www.siemens.com/specifications

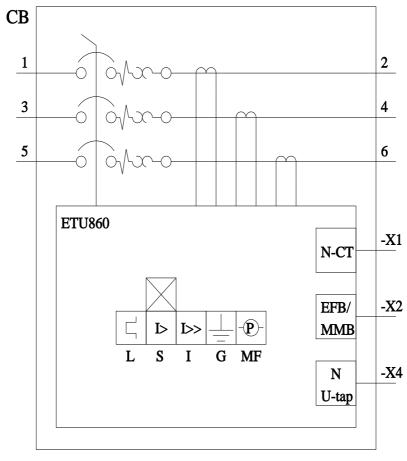












#### last modified:

8/14/2023 🖸

Subject to change without notice © Copyright Siemens

## **Mouser Electronics**

Authorized Distributor

Click to View Pricing, Inventory, Delivery & Lifecycle Information:

Siemens: <u>3VA64407KQ310AA0</u>