# SIEMENS

#### Data sheet

### 3VA6440-6KT36-0AA0



circuit breaker 3VA6 UL frame 600 breaking capacity class H 65kA @ 480 V 3pole, line protection ETU856, LSI, In=400A overload protection Ir=160A ...400A short-circuit protection Isd=0.6..10x In, Ii=1.5..12x In N conductor protection opt. w. ext. CT; up to 160% ground-fault alarm message via EFB300 or COM cable connection on both sides

Model				
product brand name	SENTRON			
product designation	Molded-case circuit breaker			
product designation / according to UL file	HLAE			
design of the product	System protection			
design of the load switch / according to UL 489 / Heating, Air Conditioning, and Refrigeration circuit breaker (HACR Type)	Yes			
design of the overcurrent release	ETU856			
protection function of the overcurrent release	LSI-G-alarm only			
number of poles	3			
General technical data				
insulation voltage / rated value	800 V			
operating voltage / at AC / rated value	690 V			
power loss [W] / maximum	70 W			
power loss [W] / for rated value of the current / at AC / in hot operating state / per pole	23.33 W			
mechanical service life (operating cycles) / typical	20 000			
electrical endurance (operating cycles) / at AC-1 / at 380/415 V	4 000			
electrical endurance (operating cycles) / at AC-1 / at 690 V	3 500			
electrical endurance (operating cycles) / at 480 V	4 000			
electrical endurance (operating cycles) / at 600 V	3 500			
product feature / for neutral conductors / upgradable/retrofittable / short-circuit and overload proof	Yes			
ground-fault monitoring version	Summation current formation L-conductor			
product function				
<ul> <li>communication function</li> </ul>	Yes			
<ul> <li>other measurement function</li> </ul>	Yes			
Net Weight	5.996 kg			
Current				
marking / according to UL 489 / 100%-rated breaker	No			
operational current				
● at 40 °C	400 A			
• at 45 °C	400 A			
• at 50 °C	400 A			
● at 55 °C	400 A			
• at 60 °C	400 A			
● at 65 °C	400 A			
• at 70 °C	400 A			
Switching capacity according to IEC 60947				
switching capacity class of the circuit breaker	Н			
maximum short-circuit current breaking capacity (Icu)				

• at 240 V	110 kA
• at 415 V	85 kA
• at 690 V	6 kA
operating short-circuit current breaking capacity (lcs)	
• at 240 V	110 kA
• at 415 V	85 kA
• at 690 V	6 kA
short-circuit current making capacity (Icm)	040.14
• at 240 V	242 kA
• at 415 V	187 kA
• at 690 V	9 kA
Switching capacity according to UL 489	
current breaking capacity • at 240 V	100 kA
• at 240 V • at 480 V	65 kA
• at 400 V	22 kA
Adjustable parameters	22 M
adjustable response value setting current (Ir) / of the L-trip / with	
I2t characteristic	
• minimum	160 A
• maximum	400 A
adjustable response value delay time (tr) / for L-tripping / with I2t characteristic	
• minimum	0.5 s
• maximum	25 s
adjustable response value setting current (Isd) / of S-trip / with I0t characteristic	
• minimum	240 A
maximum	4 000 A
adjustable response value delay time (tsd) / for S-tripping / with I0t characteristic	
• minimum	0.05 s
• maximum	0.5 s
adjustable response value delay time (tsd) / for S-tripping / with l2t characteristic	
• minimum	0.05 s
adjustable current response value current / for G-tripping / with standard characteristic	
• initial value	80 A
• full-scale value	400 A
adjustable response value delay time (tg) / for G-tripping / with l0t characteristic	
• minimum	0.05 s
• maximum	0.8 s
adjustable response value delay time (tg) / for G-tripping / with I2t characteristic	
• minimum	0.05 s
• maximum	0.8 s
adjustable setting current (InN) / for N-tripping	
• minimum	0.2 A
• maximum	1.6 A
adjustable delay time / of S-trip / with I2t characteristic	0.5 s
adjustable current response value current / of instantaneous short-circuit trip unit	
• minimum	600 A
• maximum	4 800 A
design of the N-conductor protection	adjustable OFF; 20% to 160%
product function / grounding protection	Yes
total break time / for G-tripping / with standard characteristic	
• initial value	0.05 s
• full-scale value	0.8 s
Mechanical Design	
product component	

<ul> <li>undervoltage release</li> </ul>		No			
voltage trigger		No			
trip indicator		No			
height [in]		9.76 ir	1		
height		248 m	m		
width [in]		5.43 ir	ı		
type of connectable conductor cross-sections / of t conductor terminal / stranded	the round	1 x (1	AWG - 600 kcmil)		
width		138 m	m		
depth [in]		4.33 ir	ı		
depth		110 m	m		
Connections					
arrangement of electrical connectors / for main cur	rrent circuit	Front	connection		
type of electrical connection / for main current circu	uit	circula	r conductor terminal on b	oth sides	
Auxiliary circuit					
number of CO contacts / for auxiliary contacts		0			
Accessories					
product extension / optional / motor drive		Yes			
Environmental conditions					
protection class IP / on the front		IP40			
ambient temperature					
<ul> <li>during operation / minimum</li> </ul>		-25 °C	:		
<ul> <li>during operation / maximum</li> </ul>		70 °C			
<ul> <li>during storage / minimum</li> </ul>		-40 °C	:		
<ul> <li>during storage / maximum</li> </ul>		80 °C			
Certificates					
reference code / according to IEC 81346-2		Q			
certificate of suitability / as approval for NAVAL (no vessels) / supplement SB	o combat	Yes			
General Product Approval					EMC
Confirmation	(UL) u		<u>Miscellaneous</u>	EAC	RCM
Declaration of Conformity	Marine / Shippi	ing	other		Dangerous Good
CE UK EG-Konf. CA	ABS		<u>Miscellaneous</u>	<u>Confirmation</u>	Transport Information

#### Further information

Siemens has decided to exit the Russian market (see here).

https://press.siemens.com/global/en/pressrelease/siemens-wind-down-russian-business

Siemens is working on the renewal of the current EAC certificates.

Please contact your local Siemens office on the status of validity of the EAC certification if you intend to import or offer to supply these products to an EAC relevant market (other than the sanctioned EAEU member states Russia or Belarus).

Information on the packaging

https://support.industry.siemens.com/cs/ww/en/view/109813875

Information- and Downloadcenter (Catalogs, Brochures,...)

http://www.siemens.com/lowvoltage/catalogs

Industry Mall (Online ordering system) https://mall.industry.siemens.com/mall/en/en/Catalog/product?mlfb=3VA6440-6KT36-0AA0

Service&Support (Manuals, Certificates, Characteristics, FAQs,...)

https://support.industry.siemens.com/cs/ww/en/ps/3VA6440-6KT36-0AA0

Image database (product images, 2D dimension drawings, 3D models, device circuit diagrams, ...)

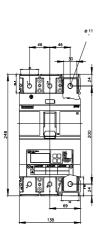
http://www.automation.siemens.com/bilddb/cax\_en.aspx?mlfb=3VA6440-6KT36-0AA0

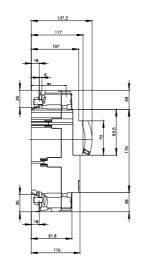
CAx-Online-Generator

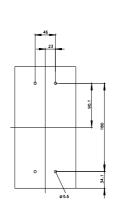
http://www.siemens.com/cax

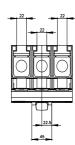
Tender specifications

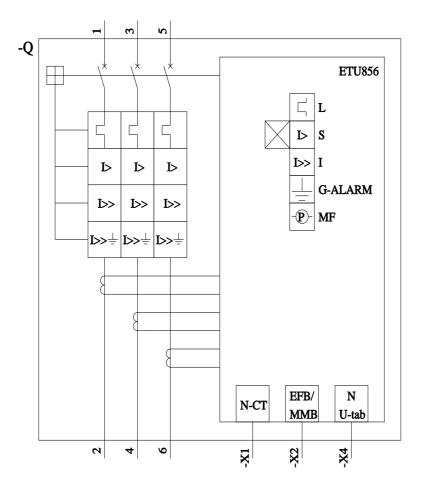
http://www.siemens.com/specifications

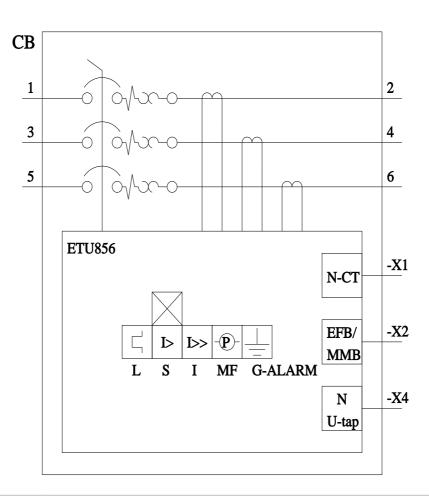












last modified:

8/14/2023 🖸

## **Mouser Electronics**

Authorized Distributor

Click to View Pricing, Inventory, Delivery & Lifecycle Information:

Siemens: <u>3VA64406KT360AA0</u>