3VA6325-5KM31-0AA0

Data sheet



circuit breaker 3VA6 UL frame 400 breaking capacity class M 35kA @ 480V 3-pole, line protection ETU830, LIG, In=250A overload protection Ir=100A...250A short-circuit protection Ii=1.5...12 x In ground-fault protection Ig=0.2...1 x In, tg=0.05-0.8s without connection

Model		
product brand name	SENTRON	
product designation	Molded-case circuit breaker	
product designation / according to UL file	MJAE	
design of the product	System protection	
design of the load switch / according to UL 489 / Heating, Air Conditioning, and Refrigeration circuit breaker (HACR Type)	Yes	
design of the overcurrent release	ETU830	
protection function of the overcurrent release	LIG	
number of poles	3	
General technical data		
insulation voltage / rated value	800 V	
operating voltage / at AC / rated value	690 V	
power loss [W] / maximum	27 W	
power loss [W] / for rated value of the current / at AC / in hot operating state / per pole	9 W	
mechanical service life (operating cycles) / typical	20 000	
electrical endurance (operating cycles) / at AC-1 / at 380/415 V	6 000	
electrical endurance (operating cycles) / at AC-1 / at 690 V	4 200	
electrical endurance (operating cycles) / at 480 V	6 000	
electrical endurance (operating cycles) / at 600 V	4 200	
product feature / for neutral conductors / upgradable/retrofittable / short-circuit and overload proof	No	
ground-fault monitoring version	Summation current formation L-conductor	
product function		
• communication function	Yes	
other measurement function	Yes	
Net Weight	4.5 kg	
Current		
marking / according to UL 489 / 100%-rated breaker	No	
operational current		
• at 40 °C	250 A	
• at 45 °C	250 A	
• at 50 °C	250 A	
● at 55 °C	250 A	
• at 60 °C	250 A	
• at 65 °C	250 A	
• at 70 °C	250 A	
Switching capacity according to IEC 60947		
switching capacity class of the circuit breaker	M	
maximum short-circuit current breaking capacity (Icu)		

• at 240 V	85 kA
• at 415 V	55 kA
● at 690 V	5 kA
operating short-circuit current breaking capacity (lcs)	
• at 240 V	85 kA
• at 415 V	55 kA
● at 690 V	5 kA
short-circuit current making capacity (Icm)	
• at 240 V	187 kA
• at 415 V	121 kA
• at 690 V	7.5 kA
Switching capacity according to UL 489	
current breaking capacity	
● at 240 V	100 kA
● at 480 V	35 kA
● at 600 V	18 kA
Adjustable parameters	
adjustable response value setting current (Ir) / of the L-trip / with I2t characteristic	
• minimum	100 A
maximum	250 A
adjustable response value delay time (tr) / for L-tripping / with I2t characteristic	
• minimum	0.5 s
• maximum	25 s
adjustable response value setting current (li) / for l-tripping	
• minimum	375 A
• maximum	3 000 A
adjustable current response value current / for G-tripping / with standard characteristic	
• initial value	50 A
• full-scale value	250 A
adjustable response value delay time (tg) / for G-tripping / with l0t characteristic	
• minimum	0.05 s
• maximum	0.8 s
adjustable response value setting current (Ig) / for G-tripping / with I2t characteristic	
• minimum	50 A
• maximum	250 A
adjustable response value delay time (tg) / for G-tripping / with I2t characteristic	
• minimum	0.05 s
maximum	0.8 s
adjustable setting current (InN) / for N-tripping	
• minimum	0 A
maximum	0 A
adjustable current response value current / of instantaneous short-circuit trip unit	
• minimum	375 A
• maximum	3 000 A
product function / grounding protection	Yes
total break time / for G-tripping / with standard characteristic	
• initial value	0.05 s
• full-scale value	0.8 s
Mechanical Design	
product component	
undervoltage release	No
 voltage trigger 	No
• trip indicator	No
height [in]	9.76 in
height	248 mm
width [in]	5.43 in

width	138 mm	
depth [in]	4.33 in	
depth	110 mm	
Connections		
arrangement of electrical connectors / for main current circuit	Without connection	
type of electrical connection / for main current circuit	Without	
Auxiliary circuit		
number of CO contacts / for auxiliary contacts	0	
Accessories		
product extension / optional / motor drive	Yes	
Environmental conditions		
protection class IP / on the front	IP40	
ambient temperature		
during operation / minimum	-25 °C	
during operation / maximum	70 °C	
 during storage / minimum 	-40 °C	
during storage / maximum	80 °C	
Certificates		
reference code / according to IEC 81346-2	Q	
certificate of suitability / as approval for NAVAL (no combat vessels) / supplement SB	Yes	
General Product Approval		

Confirmation









Miscellaneous

General Product Approval

EMC

Declaration of Conformity

Marine / Shipping







Miscellaneous







Marine / Shipping

other

Confirmation

Miscellaneous

Transport Information

Dangerous Good





Siemens has decided to exit the Russian market (see here).

https://press.siemens.com/global/en/pressrelease/siemens-wind-down-russian-business

Siemens is working on the renewal of the current EAC certificates.

Please contact your local Siemens office on the status of validity of the EAC certification if you intend to import or offer to supply these products to an EAC relevant market (other than the sanctioned EAEU member states Russia or Belarus).

Information on the packaging

https://support.industry.siemens.com/cs/ww/en/view/109813875

Information- and Downloadcenter (Catalogs, Brochures,...)

http://www.siemens.com/lowvoltage/catalogs

Industry Mall (Online ordering system)

https://mall.industry.siemens.com/mall/en/en/Catalog/product?mlfb=3VA6325-5KM31-0AA0

Service&Support (Manuals, Certificates, Characteristics, FAQs,...)

https://support.industry.siemens.com/cs/ww/en/ps/3VA6325-5KM31-0AA0

Image database (product images, 2D dimension drawings, 3D models, device circuit diagrams, ...)

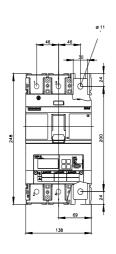
http://www.automation.siemens.com/bilddb/cax_en.aspx?mlfb=3VA6325-5KM31-0AA0

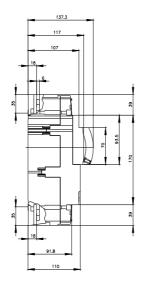
CAx-Online-Generator

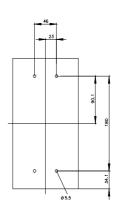
http://www.siemens.com/cax

Tender specifications

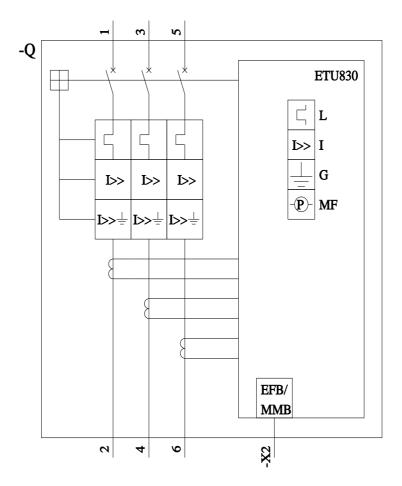
http://www.siemens.com/specifications

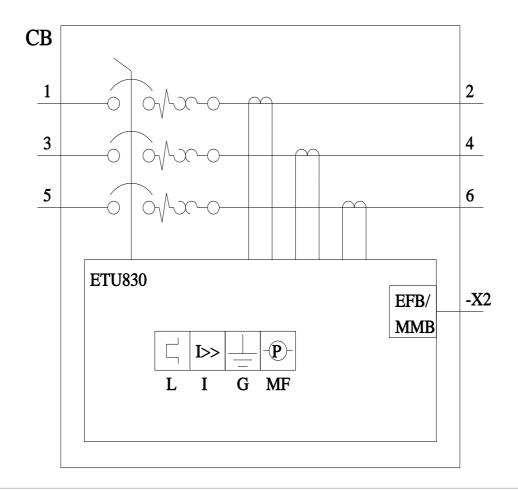













last modified: 8/14/2023 🖸



Mouser Electronics

Authorized Distributor

Click to View Pricing, Inventory, Delivery & Lifecycle Information:

Siemens:

3VA63255KM310AA0