## Data sheet 3VA6325-5HL31-2AA0



Circuit breaker 3VA6 UL frame 400 breaking capacity class M 35kA @ 480V 3-pole, Line protection ETU320, LI, In=250A overload protection, 100% rated Ir=100A...250A Short-circuit protection Ii=1.5...12 x In without connection

| Model  |                             |
|--|-----------------------------|
| product brand name   | SENTRON                     |
| product designation  | Molded-case circuit breaker |
| product designation / according to UL file   | MJAE                        |
| design of the product  | System protection           |
| design of the load switch / according to UL 489 / Heating, Air Conditioning, and Refrigeration circuit breaker (HACR Type) | Yes                         |
| design of the overcurrent release  | ETU320                      |
| protection function of the overcurrent release   | Ц                           |
| number of poles  | 3                           |
| General technical data   |                             |
| insulation voltage / rated value   | 800 V                       |
| operating voltage / at AC / rated value  | 690 V                       |
| power loss [W] / maximum   | 27 W                        |
| power loss [W] / for rated value of the current / at AC / in hot operating state / per pole                                | 9 W                         |
| mechanical service life (operating cycles) / typical   | 20 000                      |
| electrical endurance (operating cycles) / at AC-1 / at 380/415 V   | 6 000                       |
| electrical endurance (operating cycles) / at AC-1 / at 690 V   | 4 200                       |
| electrical endurance (operating cycles) / at 480 V   | 6 000                       |
| electrical endurance (operating cycles) / at 600 V   | 4 200                       |
| product feature / for neutral conductors / upgradable/retrofittable / short-circuit and overload proof                     | No                          |
| ground-fault monitoring version  | without                     |
| product function   |                             |
| <ul> <li>communication function</li> </ul>   | No                          |
| other measurement function   | No                          |
| Net Weight   | 5.3 kg                      |
| Current  |                             |
| marking / according to UL 489 / 100%-rated breaker   | Yes                         |
| operational current  |                             |
| • at 40 °C   | 250 A                       |
| • at 45 °C   | 250 A                       |
| • at 50 °C   | 250 A                       |
| ● at 55 °C   | 250 A                       |
| • at 60 °C   | 250 A                       |
| ● at 65 °C   | 250 A                       |
| ● at 70 °C   | 250 A                       |
| Switching capacity according to IEC 60947  |                             |
| switching capacity class of the circuit breaker  | M                           |
| maximum short-circuit current breaking capacity (Icu)  |                             |

| -+ 040 \/  | 05 1.4             |
|--|--------------------|
| • at 240 V   | 85 kA              |
| • at 415 V   | 55 kA              |
| • at 690 V   | 5 kA               |
| operating short-circuit current breaking capacity (lcs)                              |                    |
| • at 240 V   | 85 kA              |
| • at 415 V   | 55 kA              |
| ● at 690 V   | 5 kA               |
| short-circuit current making capacity (Icm)  |                    |
| • at 240 V   | 187 kA             |
| • at 415 V   | 121 kA             |
| ● at 690 V   | 7.5 kA             |
| Switching capacity according to UL 489   |                    |
| current breaking capacity  |                    |
| • at 240 V   | 100 kA             |
| • at 480 V   | 35 kA              |
| • at 600 V   | 18 kA              |
| Adjustable parameters  |                    |
| adjustable response value setting current (Ir) / of the L-trip / with                |                    |
| I2t characteristic   |                    |
| • minimum  | 100 A              |
| • maximum  | 250 A              |
| adjustable response value delay time (tr) / for L-tripping / with I2t characteristic |                    |
| • minimum  | 0.5 s              |
| • maximum  | 17 s               |
| adjustable response value setting current (Ii) / for I-tripping                      |                    |
| • minimum  | 375 A              |
| • maximum  | 3 000 A            |
| adjustable setting current (InN) / for N-tripping                                    |                    |
| • minimum  | 0 A                |
| • maximum  | 0 A                |
| adjustable current response value current / of instantaneous short-circuit trip unit |                    |
| • minimum  | 375 A              |
| • maximum  | 3 000 A            |
| product function / grounding protection  | No                 |
| Mechanical Design  |                    |
| product component  |                    |
| undervoltage release   | No                 |
| voltage trigger  | No                 |
| trip indicator   | No                 |
| height [in]  | 9.76 in            |
| height   | 248 mm             |
|  | 5.43 in            |
| width [in] width   | 138 mm             |
|  |                    |
| depth [in]   | 4.33 in            |
| depth  | 110 mm             |
| Connections  |                    |
| arrangement of electrical connectors / for main current circuit                      | Without connection |
| type of electrical connection / for main current circuit                             | Without            |
| Auxiliary circuit  |                    |
| number of CO contacts / for auxiliary contacts                                       | 0                  |
| Accessories  |                    |
| product extension / optional / motor drive   | Yes                |
| Environmental conditions   |                    |
| protection class IP / on the front   | IP40               |
| ambient temperature  |                    |
| during operation / minimum   | -25 °C             |
| during operation / maximum   | 70 °C              |
| during storage / minimum   | -40 °C             |
| during storage / maximum   | 80 °C              |
|  |                    |

## reference code / according to IEC 81346-2 Q certificate of suitability / as approval for NAVAL (no combat Yes vessels) / supplement SB **General Product Approval**

Confirmation







Miscellaneous



EMC **Declaration of Conformity**  Marine / Shipping

other







**Miscellaneous** Confirmation

other **Dangerous Good** 

**Miscellaneous Transport Information** 

## **Further information**

Siemens has decided to exit the Russian market (see here).

https://press.siemens.com/global/en/pressrelease/siemens-wind-down-russian-business

Siemens is working on the renewal of the current EAC certificates.

Please contact your local Siemens office on the status of validity of the EAC certification if you intend to import or offer to supply these products to an EAC relevant market (other than the sanctioned EAEU member states Russia or Belarus).

Information on the packaging

https://support.industry.siemens.com/cs/ww/en/view/109813875

Information- and Downloadcenter (Catalogs, Brochures,...)

Industry Mall (Online ordering system)

https://mall.industry.siemens.com/mall/en/en/Catalog/product?mlfb=3VA6325-5HL31-2AA0

Service&Support (Manuals, Certificates, Characteristics, FAQs,...)

https://support.industry.siemens.com/cs/ww/en/ps/3VA6325-5HL31-2AA0

Image database (product images, 2D dimension drawings, 3D models, device circuit diagrams, ...)

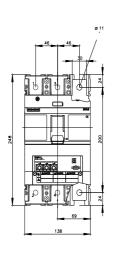
http://www.automation.siemens.com/bilddb/cax\_en.aspx?mlfb=3VA6325-5HL31-2AA0

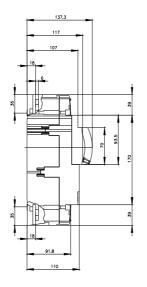
**CAx-Online-Generator** 

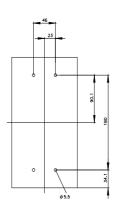
http://www.siemens.com/cax

**Tender specifications** 

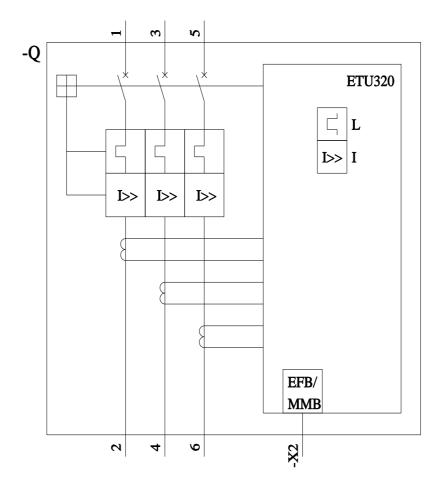
http://www.siemens.com/specifications

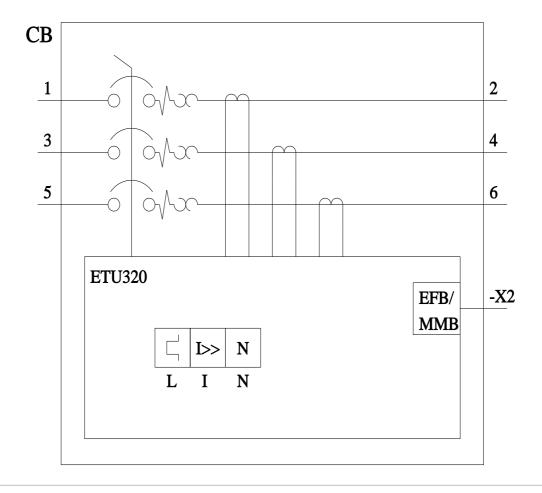












last modified: 8/14/2023 🖸

## **Mouser Electronics**

**Authorized Distributor** 

Click to View Pricing, Inventory, Delivery & Lifecycle Information:

Siemens:

3VA63255HL312AA0