SIEMENS

Data sheet

3VA6225-7KT36-0AA0

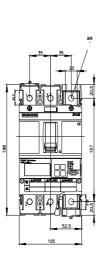


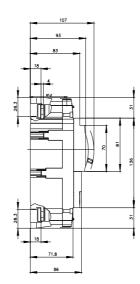
circuit breaker 3VA6 UL frame 250 breaking capacity class C 100kA @ 480 V 3pole, line protection ETU856, LSI, In=250A overload protection Ir=100A ...250A short-circuit protection Isd=0.6..10x In, Ii=1.5..10x In N conductor protection opt. w. ext. CT; up to 160% ground-fault alarm message via EFB300 or COM cable connection on both sides

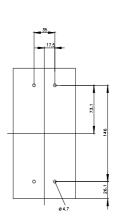
Model	
product brand name	SENTRON
product designation	Molded-case circuit breaker
product designation / according to UL file	CFAE
design of the product	System protection
design of the load switch / according to UL 489 / Heating, Air Conditioning, and Refrigeration circuit breaker (HACR Type)	Yes
design of the overcurrent release	ETU856
protection function of the overcurrent release	LSI-G-alarm only
number of poles	3
General technical data	
insulation voltage / rated value	800 V
operating voltage / at AC / rated value	690 V
power loss [W] / maximum	42 W
power loss [W] / for rated value of the current / at AC / in hot operating state / per pole	14 W
mechanical service life (operating cycles) / typical	25 000
electrical endurance (operating cycles) / at AC-1 / at 380/415 V	12 000
electrical endurance (operating cycles) / at AC-1 / at 690 V	8 400
electrical endurance (operating cycles) / at 480 V	12 000
electrical endurance (operating cycles) / at 600 V	8 400
product feature / for neutral conductors / upgradable/retrofittable / short-circuit and overload proof	Yes
ground-fault monitoring version	Summation current formation L-conductor
product function	
 communication function 	Yes
other measurement function	Yes
Net Weight	2.709 kg
Current	
marking / according to UL 489 / 100%-rated breaker	No
operational current	
● at 40 °C	250 A
● at 45 °C	250 A
● at 50 °C	250 A
● at 55 °C	238 A
• at 60 °C	225 A
• at 65 °C	213 A
● at 70 °C	200 A
Switching capacity according to IEC 60947	
switching capacity class of the circuit breaker	С
maximum short-circuit current breaking capacity (Icu)	

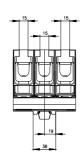
• at 240 V	150 kA
• at 415 V	110 kA
● at 690 V	3 kA
operating short-circuit current breaking capacity (lcs)	
• at 240 V	150 kA
• at 415 V	110 kA
• at 690 V	3 kA
short-circuit current making capacity (Icm)	
	22014
• at 240 V	330 kA
• at 415 V	242 kA
• at 690 V	4.5 kA
Switching capacity according to UL 489	
current breaking capacity	
• at 240 V	200 kA
• at 480 V	100 kA
• at 600 Y/347 V	35 kA
• at 600 V	35 kA
Adjustable parameters	
adjustable response value setting current (Ir) / of the L-trip / with	
l2t characteristic	
● minimum	100 A
• maximum	250 A
adjustable response value setting current (Isd) / of S-trip / with	
lot characteristic	
• minimum	150 A
• maximum	2 500 A
adjustable response value delay time (tsd) / for S-tripping / with	
l0t characteristic	
• minimum	0.05 s
• maximum	0.5 s
adjustable response value delay time (tsd) / for S-tripping / with	
l2t characteristic	
• minimum	0.05 s
adjustable current response value current / for G-tripping / with	
standard characteristic	
initial value	50 A
 full-scale value 	250 A
adjustable response value delay time (tg) / for G-tripping / with l2t characteristic	
• minimum	0.05 s
• maximum	0.8 s
adjustable setting current (InN) / for N-tripping	
• minimum	0.2 A
• maximum	1.6 A
adjustable delay time / of S-trip / with I2t characteristic	0.5 s
adjustable delay time / of 9-tip / with 12t characteristic	
short-circuit trip unit	
• minimum	375 A
• maximum	2 500 A
design of the N-conductor protection	adjustable OFF; 20% to 160%
product function / grounding protection	Yes
total break time / for G-tripping / with standard characteristic	
	0.05 c
initial value	0.05 s
• full-scale value	0.8 s
Mechanical Design	
product component	
 undervoltage release 	No
voltage trigger	No
trip indicator	No
height [in]	7.8 in
height	198 mm
width [in]	4.13 in
type of connectable conductor cross-sections / of the round	1 x (6 AWG - 350 kcmil)

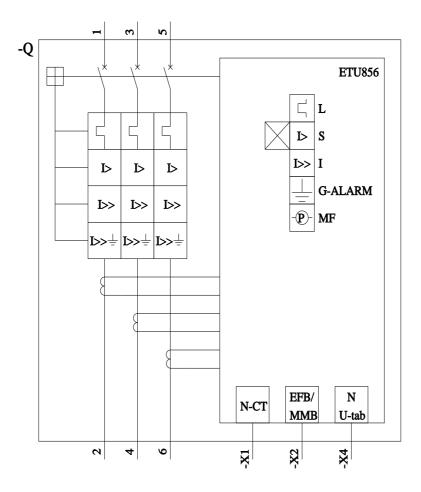
conductor terminal / stranded					
width		105 m	m		
depth [in]		3.39 ii			
depth		86 mr			
Connections		00 111			
arrangement of electrical connectors / for main c	current circuit	Front	connection		
type of electrical connection / for main current ci		-	ar conductor terminal or	hoth sides	
Auxiliary circuit	Tour	Circuit		1 5011 51005	
number of CO contacts / for auxiliary contacts		0			
		0			
product extension / optional / motor drive		Yes			
Environmental conditions		103			
protection class IP / on the front		IP40			
ambient temperature		11 40			
during operation / minimum		-25 °C	`		
during operation / maximum		70 °C			
during storage / minimum		-40 °C			
during storage / maximum		80 °C			
Certificates					
reference code / according to IEC 81346-2		Q			
certificate of suitability / as approval for NAVAL (/ 1 /				
	(no combat	Yes			
Confirmation		Yes	(U) u	Miscellaneous	EAC
vessels) / supplement SB General Product Approval Confirmation	(U) u		UL UL	Miscellaneous	LIIL
vessels) / supplement SB General Product Approval	Marine / Shipp		other	Miscellaneous	ERF Dangerous Good
vessels) / supplement SB General Product Approval Confirmation	(U) u		other Miscellaneous	<u>Miscellaneous</u> <u>Confirmation</u>	LIIL
Vessels) / supplement SB General Product Approval Confirmation Confirmation Declaration of Conformity CE UKE	Marine / Shipp	ing	Miscellaneous		Dangerous Good

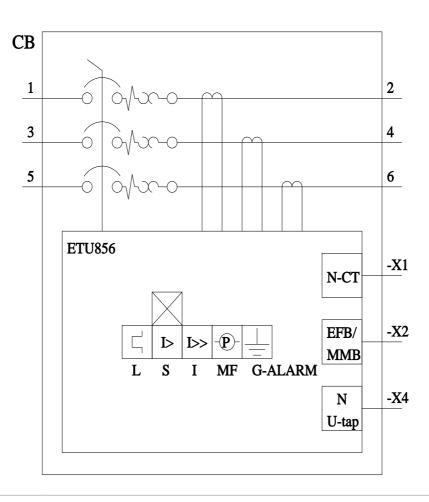












last modified:

8/14/2023 🖸

Mouser Electronics

Authorized Distributor

Click to View Pricing, Inventory, Delivery & Lifecycle Information:

Siemens: <u>3VA62257KT360AA0</u>