SIEMENS

Data sheet



Circuit breaker 3VA6 UL frame 250 breaking capacity class H 65kA @ 480 V 3-pole, Line protection ETU850, LSI, In=250A overload protection, 100% rated Ir=100A ...250A Short-circuit protection Isd=0.6..10x In, Ii=1.5..10x In N conductor protection optionally with external CT; up to 160% nut keeper kit on both sides

Model		
product brand name	SENTRON	
product designation	Molded-case circuit breaker	
product designation / according to UL file	HFAE	
design of the product	System protection	
design of the load switch / according to UL 489 / Heating, Air Conditioning, and Refrigeration circuit breaker (HACR Type)	Yes	
design of the overcurrent release	ETU850	
protection function of the overcurrent release	LSI	
number of poles	3	
General technical data		
insulation voltage / rated value	800 V	
operating voltage / at AC / rated value	690 V	
power loss [W] / maximum	42 W	
power loss [W] / for rated value of the current / at AC / in hot operating state / per pole	14 W	
mechanical service life (operating cycles) / typical	25 000	
electrical endurance (operating cycles) / at AC-1 / at 380/415 V	12 000	
electrical endurance (operating cycles) / at AC-1 / at 690 V	8 400	
electrical endurance (operating cycles) / at 480 V	12 000	
electrical endurance (operating cycles) / at 600 V	8 400	
product feature / for neutral conductors / upgradable/retrofittable / short-circuit and overload proof	Yes	
ground-fault monitoring version	without	
product function		
 communication function 	Yes	
other measurement function	Yes	
Net Weight	2.445 kg	
Current		
marking / according to UL 489 / 100%-rated breaker	Yes	
operational current		
• at 40 °C	250 A	
• at 45 °C	250 A	
• at 50 °C	250 A	
• at 55 °C	238 A	
• at 60 °C	225 A	
• at 65 °C	213 A	
• at 70 °C	200 A	
Switching capacity according to IEC 60947		
switching capacity class of the circuit breaker	Н	
maximum short-circuit current breaking capacity (Icu)		

• at 240 V	110 kA
• at 415 V	85 kA
• at 690 V	3 kA
operating short-circuit current breaking capacity (lcs)	
• at 240 V	110 kA
• at 415 V	85 kA
• at 690 V	3 kA
short-circuit current making capacity (Icm)	
• at 240 V	242 kA
● at 415 V	187 kA
● at 690 V	4.5 kA
Switching capacity according to UL 489	
current breaking capacity	
• at 240 V	100 kA
• at 480 V	65 kA
• at 600 V/347 V	22 kA
• at 600 V	22 kA
	ZZ KA
Adjustable parameters	
adjustable response value setting current (Ir) / of the L-trip / with l2t characteristic	400 A
• minimum	100 A
maximum	250 A
adjustable response value setting current (lsd) / of S-trip / with l0t characteristic	
• minimum	150 A
maximum	2 500 A
adjustable response value delay time (tsd) / for S-tripping / with l0t characteristic	
• minimum	0.05 s
maximum	0.5 s
adjustable response value delay time (tsd) / for S-tripping / with l2t characteristic • minimum	0.05 s
adjustable setting current (InN) / for N-tripping	0.00 3
minimum	0.2 A
• maximum	1.6 A
adjustable delay time / of S-trip / with I2t characteristic	0.5 s
adjustable current response value current / of instantaneous short-circuit trip unit	075 A
• minimum	375 A
• maximum	2 500 A
design of the N-conductor protection	adjustable OFF; 20% to 160%
product function / grounding protection	No
Mechanical Design	
product component	
undervoltage release	No
voltage trigger	No
trip indicator	No
height [in]	7.8 in
height	198 mm
width [in]	4.13 in
width	105 mm
depth [in]	3.39 in
depth	86 mm
Connections	
arrangement of electrical connectors / for main current circuit	Front connection
type of electrical connection / for main current circuit	nut keeper kit on both ends
type of connectable conductor cross-sections / for flat-bar terminal connection / minimum	13 x 1 mm
type of connectable conductor cross-sections / for flat-bar terminal connection / maximum	25 x 8.5 mm
Auxiliary circuit	

number of CO contacts / for auxiliary contacts	0	
Accessories		
product extension / optional / motor drive	Yes	
Environmental conditions		
protection class IP / on the front	IP40	
ambient temperature		
 during operation / minimum 	-25 °C	
during operation / maximum	70 °C	
 during storage / minimum 	-40 °C	
 during storage / maximum 	80 °C	
Certificates		
reference code / according to IEC 81346-2	Q	
certificate of suitability / as approval for NAVAL (no combat vessels) / supplement SB	Yes	
General Product Approval		



Confirmation





Miscellaneous



Declaration of Conformity

Marine / Shipping

other

Dangerous Good







Miscellaneous

Confirmation

Transport Information

Further information

Siemens has decided to exit the Russian market (see here).

 $\underline{\text{https://press.siemens.com/global/en/pressrelease/siemens-wind-down-russian-business}}$

Siemens is working on the renewal of the current EAC certificates.

Please contact your local Siemens office on the status of validity of the EAC certification if you intend to import or offer to supply these products to an EAC relevant market (other than the sanctioned EAEU member states Russia or Belarus).

Information on the packaging

https://support.industry.siemens.com/cs/ww/en/view/109813875

Information- and Downloadcenter (Catalogs, Brochures,...)

http://www.siemens.com/lowvoltage/catalogs

Industry Mall (Online ordering system)

Service&Support (Manuals, Certificates, Characteristics, FAQs,...)

https://support.industry.siemens.com/cs/ww/en/ps/3VA6225-6KP32-2AA0

Image database (product images, 2D dimension drawings, 3D models, device circuit diagrams, ...)

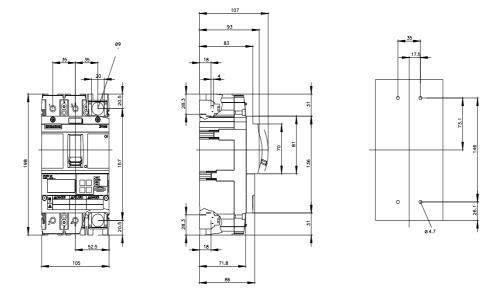
http://www.automation.siemens.com/bilddb/cax_en.aspx?mlfb=3VA6225-6KP32-2AA0

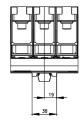
CAx-Online-Generator

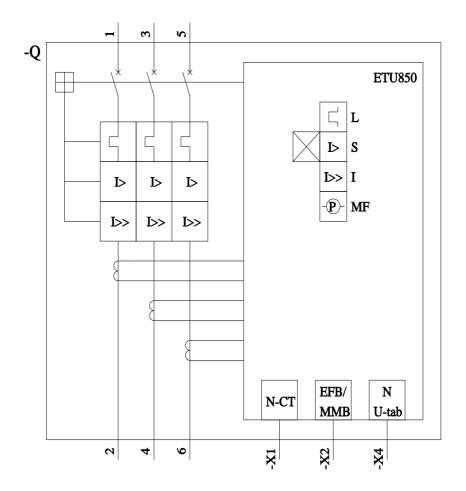
http://www.siemens.com/cax

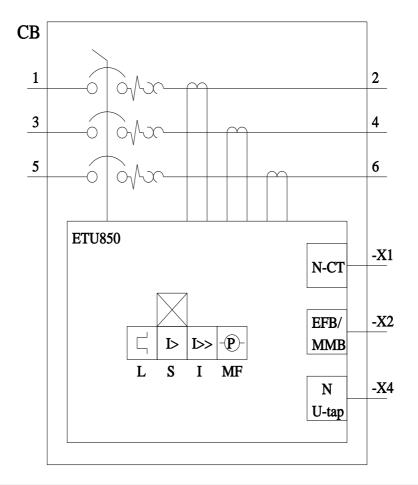
Tender specifications

http://www.siemens.com/specifications









last modified: 8/14/2023 🖸

Mouser Electronics

Authorized Distributor

Click to View Pricing, Inventory, Delivery & Lifecycle Information:

Siemens:

3VA62256KP322AA0