SIEMENS

Data sheet

3VA6225-5KT31-2AA0



Circuit breaker 3VA6 UL frame 250 breaking capacity class M 35kA @ 480V 3pole, Line protection ETU856, LSI, In=250A overload protection, 100% rated Ir=100A...250A Short-circuit protection Isd=0.6..10x In, Ii=1.5..10x In N conductor protection optionally with external CT, up to 160% Ground-fault alarm message via EFB300 or COM without connection

Model			
product brand name	SENTRON		
product designation	Molded-case circuit breaker		
product designation / according to UL file	MFAE		
design of the product	System protection		
design of the load switch / according to UL 489 / Heating, Air Conditioning, and Refrigeration circuit breaker (HACR Type)	Yes		
design of the overcurrent release	ETU856		
protection function of the overcurrent release	LSI-G-alarm only		
number of poles	3		
General technical data			
insulation voltage / rated value	800 V		
operating voltage / at AC / rated value	690 V		
power loss [W] / maximum	42 W		
power loss [W] / for rated value of the current / at AC / in hot operating state / per pole	14 W		
mechanical service life (operating cycles) / typical	25 000		
electrical endurance (operating cycles) / at AC-1 / at 380/415 V	12 000		
electrical endurance (operating cycles) / at AC-1 / at 690 V	8 400		
electrical endurance (operating cycles) / at 480 V	12 000		
electrical endurance (operating cycles) / at 600 V	8 400		
product feature / for neutral conductors / upgradable/retrofittable / short-circuit and overload proof	Yes		
ground-fault monitoring version	Summation current formation L-conductor		
product function			
 communication function 	Yes		
 other measurement function 	Yes		
Net Weight	2.3 kg		
Current			
marking / according to UL 489 / 100%-rated breaker	Yes		
operational current			
• at 40 °C	250 A		
● at 45 °C	250 A		
● at 50 °C	250 A		
● at 55 °C	238 A		
• at 60 °C	225 A		
● at 65 °C	213 A		
• at 70 °C	200 A		
Switching capacity according to IEC 60947			
switching capacity class of the circuit breaker	Μ		
maximum short-circuit current breaking capacity (Icu)			

• at 240 V	85 kA
• at 415 V	55 kA
• at 690 V	3 kA
operating short-circuit current breaking capacity (Ics)	
• at 240 V	85 kA
• at 415 V	55 kA
• at 690 V	3 kA
short-circuit current making capacity (Icm)	
• at 240 V	187 kA
• at 415 V	121 kA
• at 690 V	4.5 kA
Switching capacity according to UL 489	
current breaking capacity	
• at 240 V	100 kA
• at 480 V	35 kA
• at 600 Y/347 V	18 kA
• at 600 V	18 kA
Adjustable parameters	
adjustable response value setting current (Ir) / of the L-trip / with	
I2t characteristic	
• minimum	100 A
• maximum	250 A
adjustable response value delay time (tr) / for L-tripping / with I2t characteristic	
• minimum	0.5 s
• maximum	13 s
adjustable response value setting current (Isd) / of S-trip / with I0t characteristic	
• minimum	150 A
maximum	2 500 A
adjustable response value setting current (Isd) / of S-trip / with I2t characteristic	
● minimum	150 A
• maximum	2 500 A
adjustable response value delay time (tsd) / for S-tripping / with l0t characteristic	
• minimum	0.05 s
• maximum	0.5 s
adjustable response value delay time (tsd) / for S-tripping / with l2t characteristic	
• minimum	0.05 s
• maximum	0.5 s
adjustable response value setting current (li) / for I-tripping	
• minimum	375 A
• maximum	2 500 A
adjustable current response value current / for G-tripping / with standard characteristic	
• initial value	50 A
• full-scale value	250 A
adjustable response value delay time (tg) / for G-tripping / with l0t characteristic	
• minimum	0.05 s
• maximum	0.8 s
adjustable response value setting current (Ig) / for G-tripping / with I2t characteristic	
• minimum	50 A
• maximum	250 A
adjustable response value delay time (tg) / for G-tripping / with l2t characteristic	
• minimum	0.05 s
• maximum	0.8 s
adjustable setting current (InN) / for N-tripping	
• minimum	0 A
maximum	0 A

adjustable delay time (of 8 trip / with 12t abarastariatie	0.5.0		
adjustable delay time / of S-trip / with I2t characteristic	0.5 s		
adjustable current response value current / of instantaneous short-circuit trip unit			
• minimum	375 A		
• maximum	2 500 A		
design of the N-conductor protection	adjustable OFF; 20% to 160%		
product function / grounding protection	Yes		
total break time / for G-tripping / with standard characteristic			
• initial value	0.05 s		
full-scale value	0.8 s		
Mechanical Design			
product component			
undervoltage release	No		
voltage trigger	No		
trip indicator	No		
height [in]	7.8 in		
height	198 mm		
width [in]	4.13 in		
width	105 mm		
depth [in]	3.39 in		
depth	86 mm		
Connections			
arrangement of electrical connectors / for main current circuit	Without connection		
type of electrical connection / for main current circuit	Without		
Auxiliary circuit			
number of CO contacts / for auxiliary contacts	0		
Accessories			
product extension / optional / motor drive	Yes		
Environmental conditions			
protection class IP / on the front	IP40		
ambient temperature			
 during operation / minimum 	-25 °C		
 during operation / maximum 	70 °C		
during storage / minimum	-40 °C		
 during storage / maximum 	80 °C		
Certificates			
reference code / according to IEC 81346-2	Q		
certificate of suitability / as approval for NAVAL (no combat	Yes		
vessels) / supplement SB			
General Product Approval			
Confirmation		Miscellaneous	
		<u>IMISCEIIATIEOUS</u>	FAC
			FMI
<u> </u>			
			LIIL
			LIIL
EMC Declaration of Conformity	Marine / Shipping		LIIL other
	Marine / Shipping	2.2	
EMC Declaration of Conformity	Marine / Shipping	ĴÅ	other
		Ĵ& DNV	other
	ε		other
			other
	ABS	LA DNV DNV	other
	ABS	LA DNV DNV	other
	Good	DNV DNV	other
other Dangerous C	Good	ČŠ DNV DNV	other

Further information

Siemens has decided to exit the Russian market (see here).

 $\underline{https://press.siemens.com/global/en/pressrelease/siemens-wind-down-russian-business}$

Siemens is working on the renewal of the current EAC certificates.

Please contact your local Siemens office on the status of validity of the EAC certification if you intend to import or offer to supply these products to an EAC relevant market (other than the sanctioned EAEU member states Russia or Belarus).

Information on the packaging

https://support.industry.siemens.com/cs/ww/en/view/109813875

Information- and Downloadcenter (Catalogs, Brochures,...)

http://www.siemens.com/lowvoltage/catalogs Industry Mall (Online ordering system)

https://mall.industry.siemens.com/mall/en/en/Catalog/product?mlfb=3VA6225-5KT31-2AA0

Service&Support (Manuals, Certificates, Characteristics, FAQs,...)

https://support.industry.siemens.com/cs/ww/en/ps/3VA6225-5KT31-2AA0

Image database (product images, 2D dimension drawings, 3D models, device circuit diagrams, ...)

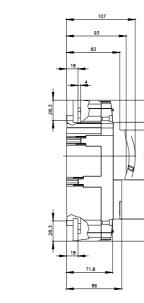
http://www.automation.siemens.com/bilddb/cax_en.aspx?mlfb=3VA6225-5KT31-2AA0

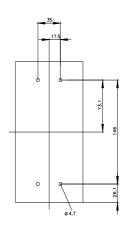
CAx-Online-Generator

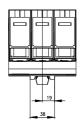
http://www.siemens.com/cax

Tender specifications

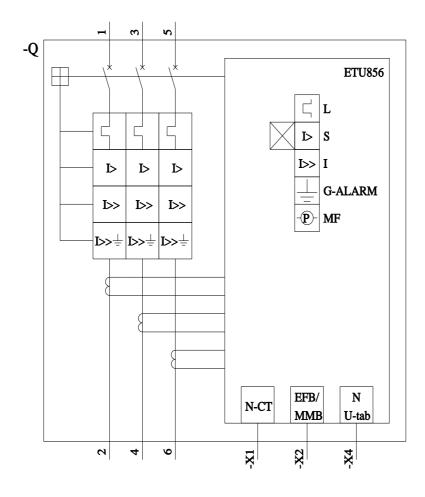
http://www.siemens.com/specifications

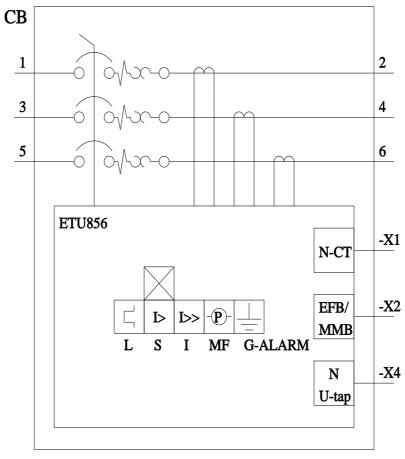






105





last modified:

8/14/2023 🖸

Mouser Electronics

Authorized Distributor

Click to View Pricing, Inventory, Delivery & Lifecycle Information:

Siemens: <u>3VA62255KT312AA0</u>