## SIEMENS

## Data sheet

## 3VA6140-6HN32-2AA0



Circuit breaker 3VA6 UL Frame 150 breaking capacity class H 65kA @ 480 V 3-pole, Line protection ETU350, LSI, In=40A overload protection, 100% rated Ir=16A ...40A Short-circuit protection Isd=1.5... 10 x Ir, Ii=12 x In nut keeper kit on both sides

| Model   |                             |
|---|-----------------------------|
| product brand name  | SENTRON                     |
| product designation   | Molded-case circuit breaker |
| product designation / according to UL file  | HDAE                        |
| design of the product   | System protection           |
| design of the load switch / according to UL 489 / Heating, Air<br>Conditioning, and Refrigeration circuit breaker (HACR Type) | Yes                         |
| design of the overcurrent release   | ETU350                      |
| protection function of the overcurrent release  | LSI                         |
| number of poles   | 3                           |
| General technical data  |                             |
| insulation voltage / rated value  | 800 V                       |
| operating voltage / at AC / rated value   | 690 V                       |
| power loss [W] / maximum  | 2.4 W                       |
| power loss [W] / for rated value of the current / at AC / in hot<br>operating state / per pole                                | 0.8 W                       |
| mechanical service life (operating cycles) / typical  | 25 000                      |
| electrical endurance (operating cycles) / at AC-1 / at 380/415 V  | 14 000                      |
| electrical endurance (operating cycles) / at AC-1 / at 690 V  | 9 800                       |
| electrical endurance (operating cycles) / at 480 V  | 14 000                      |
| electrical endurance (operating cycles) / at 600 V  | 9 800                       |
| product feature / for neutral conductors / upgradable/retrofittable / short-circuit and overload proof                        | No                          |
| ground-fault monitoring version   | without                     |
| product function  |                             |
| <ul> <li>communication function</li> </ul>  | No                          |
| <ul> <li>other measurement function</li> </ul>  | No                          |
| Net Weight  | 2.445 kg                    |
| Current   |                             |
| marking / according to UL 489 / 100%-rated breaker  | Yes                         |
| operational current   |                             |
| • at 40 °C  | 40 A                        |
| ● at 45 °C  | 40 A                        |
| • at 50 °C  | 40 A                        |
| ● at 55 °C  | 40 A                        |
| • at 60 °C  | 40 A                        |
| • at 65 °C  | 40 A                        |
| • at 70 °C  | 40 A                        |
| Switching capacity according to IEC 60947   |                             |
| switching capacity class of the circuit breaker   | Н                           |
| maximum short-circuit current breaking capacity (Icu)   |                             |

| • at 240 V   | 110 kA                      |
|--|-----------------------------|
| • at 415 V   | 85 kA                       |
| • at 690 V   | 2.5 kA                      |
| operating short-circuit current breaking capacity (Ics)                                      |                             |
| • at 240 V   | 110 kA                      |
| • at 415 V   | 85 kA                       |
| • at 690 V   | 2.5 kA                      |
| short-circuit current making capacity (Icm)  |                             |
| • at 240 V   | 242 kA                      |
| • at 415 V   | 187 kA                      |
| • at 690 V   | 3.8 kA                      |
| Switching capacity according to UL 489   |                             |
|  |                             |
| current breaking capacity  | 400 1.4                     |
| • at 240 V   | 100 kA                      |
| • at 480 V   | 65 kA                       |
| • at 600 V   | 22 kA                       |
| Adjustable parameters  |                             |
| adjustable response value setting current (Ir) / of the L-trip / with I2t characteristic     |                             |
| • minimum  | 15 A                        |
| • maximum  | 40 A                        |
| adjustable response value delay time (tr) / for L-tripping / with I2t characteristic         |                             |
| • minimum  | 0.5 s                       |
| • maximum  | 17 s                        |
| adjustable response value setting current (Isd) / of S-trip / with<br>I0t characteristic     |                             |
| • minimum  | 60 A                        |
| • maximum  | 400 A                       |
| adjustable response value setting current (Isd) / of S-trip / with                           |                             |
| I2t characteristic<br>• minimum  | 60 A                        |
|  | 400 A                       |
| • maximum  | 400 A                       |
| adjustable response value delay time (tsd) / for S-tripping / with<br>I2t characteristic     |                             |
| • minimum  | 0.0001 s                    |
| • maximum  | 0.4 s                       |
| adjustable response value setting current (li) / for I-tripping                              |                             |
| • minimum  | 480 A                       |
| • maximum  | 480 A                       |
| adjustable delay time / of S-trip / with I2t characteristic                                  | 0.4 s                       |
| adjustable current response value current / of instantaneous<br>short-circuit trip unit      |                             |
| • minimum  | 480 A                       |
| • maximum  | 480 A                       |
| product function / grounding protection  | No                          |
| Mechanical Design  |                             |
| product component  |                             |
| undervoltage release   | No                          |
| voltage trigger  | No                          |
| • trip indicator   | No                          |
| height [in]  | 7.8 in                      |
| height   | 198 mm                      |
| width [in]   | 4.13 in                     |
| width  | 105 mm                      |
| depth [in]   | 3.39 in                     |
| depth  | 86 mm                       |
| Connections  |                             |
|  | Front connection            |
| arrangement of electrical connectors / for main current circuit                              | Front connection            |
| type of electrical connection / for main current circuit                                     | nut keeper kit on both ends |
| type of connectable conductor cross-sections / for flat-bar<br>terminal connection / minimum | 13 x 1 mm                   |
| type of connectable conductor cross-sections / for flat-bar                                  | 25 x 8.5 mm                 |

| terminal connection / maximum  |                  |                      |                      |                       |
|--|------------------|----------------------|----------------------|-----------------------|
| Auxiliary circuit  |                  |                      |                      |                       |
| number of CO contacts / for auxiliary conta                              | cts              | 0                    |                      |                       |
| Accessories  |                  |                      |                      |                       |
| product extension / optional / motor drive                               |                  | Yes                  |                      |                       |
| Environmental conditions   |                  |                      |                      |                       |
| protection class IP / on the front                                       |                  | IP40                 |                      |                       |
| ambient temperature  |                  |                      |                      |                       |
| <ul> <li>during operation / minimum</li> </ul>                           |                  | -25 °C               |                      |                       |
| <ul> <li>during operation / maximum</li> </ul>                           |                  | 70 °C                |                      |                       |
| <ul> <li>during storage / minimum</li> </ul>                             |                  | -40 °C               |                      |                       |
| <ul> <li>during storage / maximum</li> </ul>                             |                  | 80 °C                |                      |                       |
| Certificates   |                  |                      |                      |                       |
| reference code / according to IEC 81346-2                                |                  | Q                    |                      |                       |
| certificate of suitability / as approval for NA vessels) / supplement SB | VAL (no combat   | Yes                  |                      |                       |
| General Product Approval   |                  |                      |                      |                       |
| Confirmation<br>ccc  |                  |                      | <u>Miscellaneous</u> | EHC                   |
| Declaration of Conformity  | Marine / Shippin | ig other             |                      | Dangerous Good        |
| CE UK<br>EG-Konf. CA   | ABS              | <u>Miscellaneous</u> | <u>Confirmation</u>  | Transport Information |

Further information

Siemens has decided to exit the Russian market (see here). https://press.siemens.com/global/en/pressrelease/siemens-wind-down-russian-business Siemens is working on the renewal of the current EAC certificates. Please contact your local Siemens office on the status of validity of the EAC certification if you intend to import or offer to supply these products to an EAC relevant market (other than the sanctioned EAEU member states Russia or Belarus).

Information on the packaging

https://support.industry.siemens.com/cs/ww/en/view/109813875

Information- and Downloadcenter (Catalogs, Brochures,...)

http://www.siemens.com/lowvoltage/catalogs

Industry Mall (Online ordering system)

https://mall.industry.siemens.com/mall/en/en/Catalog/product?mlfb=3VA6140-6HN32-2AA0

Service&Support (Manuals, Certificates, Characteristics, FAQs,...)

https://support.industry.siemens.com/cs/ww/en/ps/3VA6140-6HN32-2AA0

Image database (product images, 2D dimension drawings, 3D models, device circuit diagrams, ...)

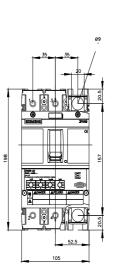
http://www.automation.siemens.com/bilddb/cax\_en.aspx?mlfb=3VA6140-6HN32-2AA0

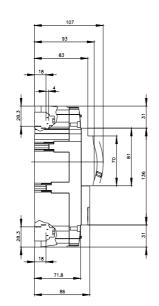
CAx-Online-Generator

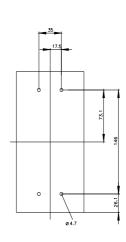
http://www.siemens.com/cax

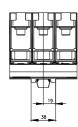
**Tender specifications** 

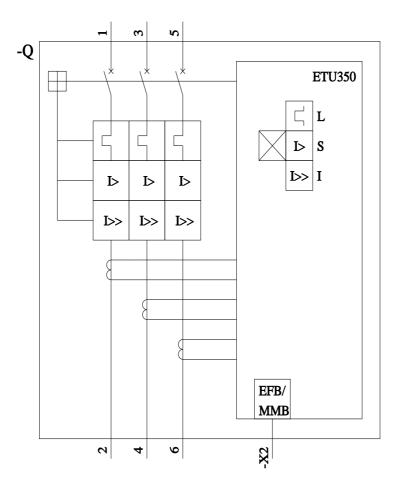
http://www.siemens.com/specifications

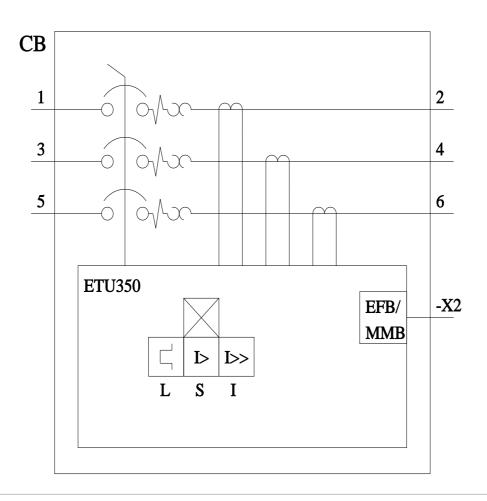












last modified:

8/14/2023 🖸

## **Mouser Electronics**

Authorized Distributor

Click to View Pricing, Inventory, Delivery & Lifecycle Information:

Siemens: <u>3VA61406HN322AA0</u>