3VA6115-5KM36-2AA0

Data sheet



Circuit breaker 3VA6 UL Frame 150 breaking capacity class M 35kA @ 480 V 3-pole, Line protection ETU830, LIG, In=150A overload protection, 100% rated Ir=60A ...150A Short-circuit protection Ii=1.5...10 x In Ground-fault protection Ig=0.2... 1 x In, tg=0.05-0.8s cable connection on both sides

| Model | |
|--|---|
| product brand name | SENTRON |
| product designation | Molded-case circuit breaker |
| product designation / according to UL file | MDAE |
| design of the product | System protection |
| design of the load switch / according to UL 489 / Heating, Air Conditioning, and Refrigeration circuit breaker (HACR Type) | Yes |
| design of the overcurrent release | ETU830 |
| protection function of the overcurrent release | LIG |
| number of poles | 3 |
| General technical data | |
| insulation voltage / rated value | 800 V |
| operating voltage / at AC / rated value | 690 V |
| power loss [W] / maximum | 29 W |
| power loss [W] / for rated value of the current / at AC / in hot operating state / per pole | 9.67 W |
| mechanical service life (operating cycles) / typical | 25 000 |
| electrical endurance (operating cycles) / at AC-1 / at 380/415 V | 14 000 |
| electrical endurance (operating cycles) / at AC-1 / at 690 V | 9 800 |
| electrical endurance (operating cycles) / at 480 V | 14 000 |
| electrical endurance (operating cycles) / at 600 V | 9 800 |
| product feature / for neutral conductors / upgradable/retrofittable / short-circuit and overload proof | No |
| ground-fault monitoring version | Summation current formation L-conductor |
| product function | |
| communication function | Yes |
| other measurement function | Yes |
| Net Weight | 2.509 kg |
| Current | |
| marking / according to UL 489 / 100%-rated breaker | Yes |
| operational current | |
| • at 40 °C | 150 A |
| • at 45 °C | 150 A |
| • at 50 °C | 150 A |
| ● at 55 °C | 143 A |
| • at 60 °C | 135 A |
| • at 65 °C | 128 A |
| • at 70 °C | 120 A |
| Switching capacity according to IEC 60947 | |
| switching capacity class of the circuit breaker | M |
| maximum short-circuit current breaking capacity (Icu) | |

| • at 240 V | 85 kA |
|---|---|
| • at 415 V | 55 kA |
| • at 690 V | 2.5 kA |
| operating short-circuit current breaking capacity (Ics) | |
| • at 240 V | 85 kA |
| ● at 415 V | 55 kA |
| ● at 690 V | 2.5 kA |
| short-circuit current making capacity (Icm) | |
| • at 240 V | 187 kA |
| ● at 415 V | 121 kA |
| • at 690 V | 3.8 kA |
| Switching capacity according to UL 489 | |
| current breaking capacity | |
| ● at 240 V | 100 kA |
| • at 480 V | 35 kA |
| ● at 600 V | 18 kA |
| Adjustable parameters | |
| adjustable response value setting current (Ir) / of the L-trip / with I2t characteristic | |
| • minimum | 60 A |
| maximum | 150 A |
| adjustable response value delay time (tr) / for L-tripping / with I2t characteristic | |
| • minimum | 0.5 s |
| • maximum | 20 s |
| adjustable current response value current / for G-tripping / with standard characteristic | |
| • initial value | 30 A |
| • full-scale value | 150 A |
| adjustable response value delay time (tg) / for G-tripping / with | |
| 10t characteristic | |
| • minimum | 0.05 s |
| • maximum | 0.8 s |
| adjustable current response value current / of instantaneous short-circuit trip unit | |
| • minimum | 225 A |
| maximum | 1 500 A |
| product function / grounding protection | Yes |
| total break time / for G-tripping / with standard characteristic | |
| initial value | 0.05 s |
| • full-scale value | 0.8 s |
| Mechanical Design | |
| product component | |
| undervoltage release | No |
| voltage trigger | No |
| • trip indicator | No |
| height [in] | 7.8 in |
| height | 198 mm |
| width [in] | 4.13 in |
| type of connectable conductor cross-sections / of the round conductor terminal / stranded | 1 x (14 AWG - 1/0) |
| width | 105 mm |
| depth [in] | 3.39 in |
| depth | 86 mm |
| Connections | |
| arrangement of electrical connectors / for main current circuit | Front connection |
| type of electrical connection / for main current circuit | circular conductor terminal on both sides |
| Auxiliary circuit | |
| number of CO contacts / for auxiliary contacts | 0 |
| Accessories | |
| product extension / optional / motor drive | Yes |
| Environmental conditions | |
| | |

| protection class IP / on the front | IP40 |
|--|--------|
| ambient temperature | |
| during operation / minimum | -25 °C |
| during operation / maximum | 70 °C |
| during storage / minimum | -40 °C |
| during storage / maximum | 80 °C |
| Certificates | |
| reference code / according to IEC 81346-2 | Q |
| certificate of suitability / as approval for NAVAL (no combat vessels) / supplement SB | Yes |
| General Product Approval | |
| | |



Confirmation





Miscellaneous



Declaration of Conformity

Marine / Shipping

other

Dangerous Good







Miscellaneous

Confirmation

Transport Information

Further information

Siemens has decided to exit the Russian market (see here).

https://press.siemens.com/global/en/pressrelease/siemens-wind-down-russian-business

Siemens is working on the renewal of the current EAC certificates.

Please contact your local Siemens office on the status of validity of the EAC certification if you intend to import or offer to supply these products to an EAC relevant market (other than the sanctioned EAEU member states Russia or Belarus).

Information on the packaging

https://support.industry.siemens.com/cs/ww/en/view/109813875

Information- and Downloadcenter (Catalogs, Brochures,...)

http://www.siemens.com/lowvoltage/catalogs

Industry Mall (Online ordering system)

https://mall.industry.siemens.com/mall/en/en/Catalog/product?mlfb=3VA6115-5KM36-2AA0

 $Service \& Support \ (Manuals, \ Certificates, \ Characteristics, \ FAQs, ...)$

https://support.industry.siemens.com/cs/ww/en/ps/3VA6115-5KM36-2AA0

 $Image\ database\ (product\ images,\ 2D\ dimension\ drawings,\ 3D\ models,\ device\ circuit\ diagrams,\ ...)$

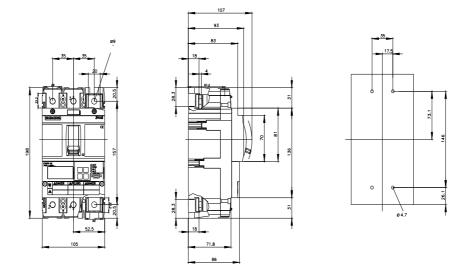
http://www.automation.siemens.com/bilddb/cax_en.aspx?mlfb=3VA6115-5KM36-2AA0

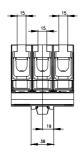
CAx-Online-Generator

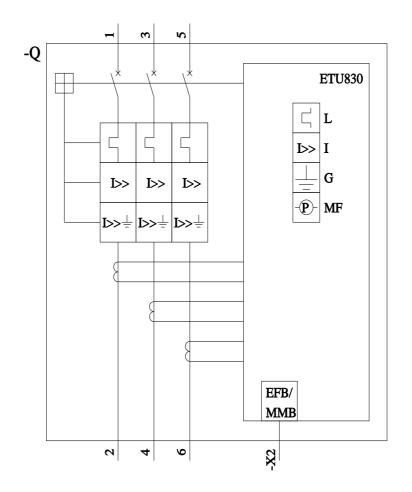
http://www.siemens.com/cax

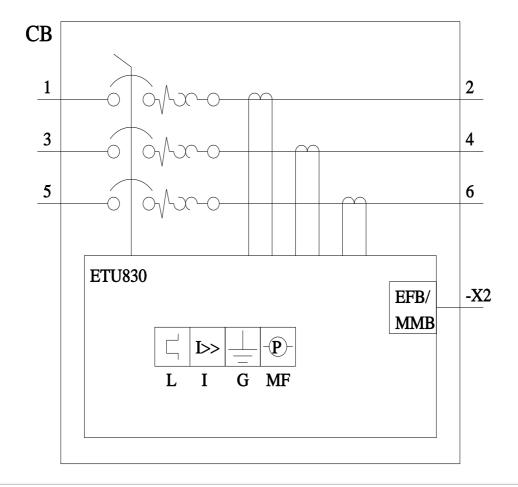
Tender specifications

http://www.siemens.com/specifications









last modified: 8/14/2023 🖸



Mouser Electronics

Authorized Distributor

Click to View Pricing, Inventory, Delivery & Lifecycle Information:

Siemens:

3VA61155KM362AA0