SIEMENS

Data sheet

3VA6110-7HN31-2AA0



Circuit breaker 3VA6 UL Frame 150 breaking capacity class C 100kA @ 480V 3-pole, Line protection ETU350, LSI, In=100A overload protection, 100% rated Ir=40A...100A Short-circuit protection Isd=1.5...10 x Ir, Ii=12 x In without connection

Model	
product brand name	SENTRON
product designation	Molded-case circuit breaker
product designation / according to UL file	CDAE
design of the product	System protection
design of the load switch / according to UL 489 / Heating, Air Conditioning, and Refrigeration circuit breaker (HACR Type)	Yes
design of the overcurrent release	ETU350
protection function of the overcurrent release	LSI
number of poles	3
General technical data	
insulation voltage / rated value	800 V
operating voltage / at AC / rated value	690 V
power loss [W] / maximum	13 W
power loss [W] / for rated value of the current / at AC / in hot operating state / per pole	4.33 W
mechanical service life (operating cycles) / typical	25 000
electrical endurance (operating cycles) / at AC-1 / at 380/415 V	14 000
electrical endurance (operating cycles) / at AC-1 / at 690 V	9 800
electrical endurance (operating cycles) / at 480 V	14 000
electrical endurance (operating cycles) / at 600 V	9 800
product feature / for neutral conductors / upgradable/retrofittable / short-circuit and overload proof	No
ground-fault monitoring version	without
product function	
 communication function 	No
other measurement function	No
Net Weight	2.3 kg
Current	
marking / according to UL 489 / 100%-rated breaker	Yes
operational current	
• at 40 °C	100 A
• at 45 °C	100 A
• at 50 °C	100 A
• at 55 °C	100 A
• at 60 °C	100 A
• at 65 °C	100 A
• at 70 °C	100 A
Switching capacity according to IEC 60947	
switching capacity class of the circuit breaker	C
maximum short-circuit current breaking capacity (Icu)	

	150 14
• at 240 V	150 kA
● at 415 V ● at 690 V	110 kA 2.5 kA
	2.5 KA
operating short-circuit current breaking capacity (lcs)	150 kA
• at 240 V • at 415 V	150 KA 110 kA
• at 415 V • at 690 V	2.5 kA
short-circuit current making capacity (Icm)	2.3 KA
• at 240 V	330 kA
• at 240 V	242 kA
• at 690 V	3.8 kA
Switching capacity according to UL 489	5.0 M
current breaking capacity • at 240 V	200 kA
• at 480 V	100 kA
• at 600 V	35 kA
Adjustable parameters	
adjustable response value setting current (Ir) / of the L-trip / with	
12t characteristic	
• minimum	40 A
• maximum	100 A
adjustable response value delay time (tr) / for L-tripping / with I2t characteristic	
• minimum	0.5 s
• maximum	17 s
adjustable response value setting current (Isd) / of S-trip / with l0t characteristic	
• minimum	150 A
• maximum	1 000 A
adjustable response value setting current (Isd) / of S-trip / with I2t characteristic	
• minimum	150 A
• maximum	1 000 A
adjustable response value delay time (tsd) / for S-tripping / with I2t characteristic	
• minimum	0.0001 s
• maximum	0.4 s
adjustable response value setting current (li) / for I-tripping	
• minimum	1 200 A
• maximum	1 200 A
adjustable setting current (InN) / for N-tripping	0.4
• minimum	0 A 0 A
maximum adjustable delay time / of S-trip / with I2t characteristic	0.4 s
adjustable current response value current / of instantaneous short-circuit trip unit	
• minimum	1 200 A
• maximum	1 200 A
product function / grounding protection	No
Mechanical Design	
product component	
undervoltage release	No
voltage trigger	No
• trip indicator	No
height [in]	7.8 in
height	198 mm
width [in]	4.13 in
width	105 mm
depth [in]	3.39 in
depth	86 mm
Connections	
arrangement of electrical connectors / for main current circuit	Without connection
J	

type of electrical conne	ection / for main current ci	cuit	Without			
Auxiliary circuit						
number of CO contacts / for auxiliary contacts			0			
Accessories						
product extension / optional / motor drive			Yes			
Environmental condition	ons					
protection class IP / on the front		IP40				
ambient temperature						
 during operation / minimum 			-25 °C			
 during operation 	ı / maximum		70 °C			
 during storage / 	minimum		-40 °C			
 during storage / 	maximum		0° 08			
Certificates						
reference code / according to IEC 81346-2			Q			
certificate of suitability / as approval for NAVAL (no combat vessels) / supplement SB		no combat	Yes			
General Product App	proval					
· · · · · · · · · · · · · · · · · · ·						
Confirmation		(UL)	(U) U	Miscellaneous	EAC	
		UL UL	UL Marine / Shipping	Miscellaneous	ERC	
Confirmation	CCC	rmity EG-Konf.	Marine / Shipping	Miscellaneous	Confirmation	
Confirmation EMC	CCC	CE	ABS	Ĵ.Å. DNV		

Further information

Siemens has decided to exit the Russian market (see here).

https://press.siemens.com/global/en/pressrelease/siemens-wind-down-russian-business

- Siemens is working on the renewal of the current EAC certificates.
- Please contact your local Siemens office on the status of validity of the EAC certification if you intend to import or offer to supply these products to an EAC relevant market (other than the sanctioned EAEU member states Russia or Belarus).

Information on the packaging

https://support.industry.siemens.com/cs/ww/en/view/109813875

- Information- and Downloadcenter (Catalogs, Brochures,...)
- http://www.siemens.com/lowvoltage/catalogs

Industry Mall (Online ordering system)

https://mall.industry.siemens.com/mall/en/en/Catalog/product?mlfb=3VA6110-7HN31-2AA0

Service&Support (Manuals, Certificates, Characteristics, FAQs,...)

https://support.industry.siemens.com/cs/ww/en/ps/3VA6110-7HN31-2AA0

Image database (product images, 2D dimension drawings, 3D models, device circuit diagrams, ...) http://www.automation.siemens.com/bilddb/cax_en.aspx?mlfb=3VA6110-7HN31-2AA0

nttp://www.automation.siemens.com/bilddb/ca

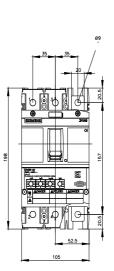
CAx-Online-Generator

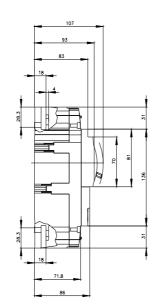
http://www.siemens.com/cax

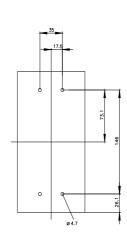
Tender specifications

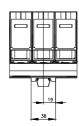
http://www.siemens.com/specifications

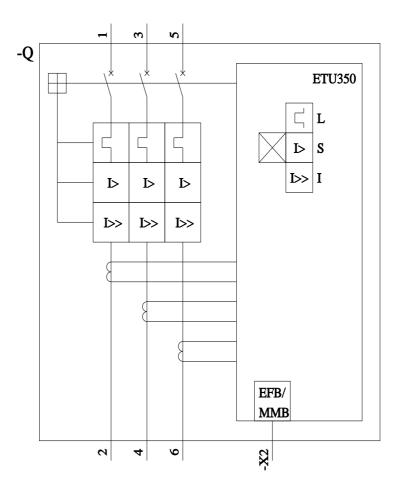
Subject to change without notice © Copyright Siemens

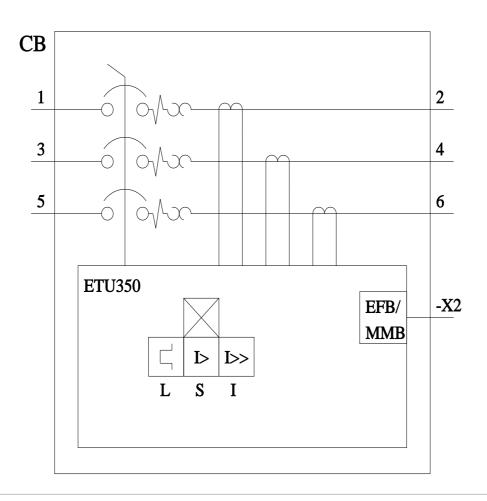












last modified:

8/14/2023 🖸

Mouser Electronics

Authorized Distributor

Click to View Pricing, Inventory, Delivery & Lifecycle Information:

Siemens: <u>3VA61107HN312AA0</u>