SIEMENS

Data sheet



circuit breaker 3VA6 UL frame 150 breaking capacity class M 35kA @ 480V 4-pole, line protection ETU830, LIG, In=100A overload protection Ir=40A...100A short-circuit protection Ii=1.5...12 x In ground-fault protection Ig=0.2...1 x In, tg=0.05-0.8s without connection

Model		
product brand name	SENTRON	
product designation	Molded-case circuit breaker	
product designation / according to UL file	MDAE	
design of the product	System protection	
design of the load switch / according to UL 489 / Heating, Air Conditioning, and Refrigeration circuit breaker (HACR Type)	Yes	
design of the overcurrent release	ETU830	
protection function of the overcurrent release	LIG	
number of poles	4	
General technical data		
insulation voltage / rated value	800 V	
operating voltage / at AC / rated value	690 V	
power loss [W] / maximum	13 W	
power loss [W] / for rated value of the current / at AC / in hot operating state / per pole	4.33 W	
mechanical service life (operating cycles) / typical	25 000	
electrical endurance (operating cycles) / at AC-1 / at 380/415 V	14 000	
electrical endurance (operating cycles) / at AC-1 / at 690 V	9 800	
electrical endurance (operating cycles) / at 480 V	14 000	
electrical endurance (operating cycles) / at 600 V	9 800	
product feature / for neutral conductors / upgradable/retrofittable / short-circuit and overload proof	No	
ground-fault monitoring version	Summation current formation L + N-conductor	
product function		
• communication function	Yes	
other measurement function	Yes	
Net Weight	3.2 kg	
Current		
marking / according to UL 489 / 100%-rated breaker	No	
operational current		
• at 40 °C	100 A	
• at 45 °C	100 A	
• at 50 °C	100 A	
● at 55 °C	100 A	
• at 60 °C	100 A	
• at 65 °C	100 A	
• at 70 °C	100 A	
Switching capacity according to IEC 60947	Switching capacity according to IEC 60947	
switching capacity class of the circuit breaker	M	
maximum short-circuit current breaking capacity (Icu)		

• at 240 V	85 kA
● at 415 V	55 kA
● at 690 V	2.5 kA
operating short-circuit current breaking capacity (lcs)	
● at 240 V	85 kA
• at 415 V	55 kA
● at 690 V	2.5 kA
short-circuit current making capacity (Icm)	
● at 240 V	187 kA
• at 415 V	121 kA
• at 690 V	3.8 kA
Switching capacity according to UL 489	
current breaking capacity	
• at 240 V	100 kA
• at 480 V	35 kA
• at 600 V	18 kA
Adjustable parameters	
adjustable response value setting current (Ir) / of the L-trip / with	
12t characteristic	
• minimum	40 A
• maximum	100 A
adjustable response value delay time (tr) / for L-tripping / with I2t characteristic	
• minimum	0.5 s
• maximum	25 s
adjustable response value setting current (li) / for I-tripping	
• minimum	150 A
• maximum	1 200 A
adjustable current response value current / for G-tripping / with standard characteristic	
initial value	20 A
full-scale value	100 A
adjustable response value delay time (tg) / for G-tripping / with l0t characteristic	
• minimum	0.05 s
• maximum	0.8 s
adjustable response value setting current (Ig) / for G-tripping / with I2t characteristic	
• minimum	20 A
• maximum	100 A
adjustable response value delay time (tg) / for G-tripping / with 12t characteristic	
• minimum	0.05 s
• maximum	0.8 s
adjustable setting current (InN) / for N-tripping	
• minimum	20 A
• maximum	150 A
adjustable current response value current / of instantaneous short-circuit trip unit	
• minimum	150 A
• maximum	1 200 A
design of the N-conductor protection	adjustable OFF; 20% to 150%
product function / grounding protection	Yes
total break time / for G-tripping / with standard characteristic	
• initial value	0.05 s
• full-scale value	0.8 s
Mechanical Design	
product component	
undervoltage release	No
-	No
voltage trigger trip indicator.	No
• trip indicator	7.8 in
height [in]	
height	198 mm

5.51 in		
140 mm		
3.39 in		
86 mm		
Connections		
Without connection		
Without		
Auxiliary circuit		
0		
Yes		
Environmental conditions		
IP40		
-25 °C		
70 °C		
-40 °C		
80 °C		
Certificates		
Q		
Q Yes		

Confirmation









Miscellaneous

General Product Approval

EMC

Declaration of Conformity

Marine / Shipping













Marine / Shipping

other

Miscellaneous





Miscellaneous

Confirmation

Transport Information

Dangerous Good

Further information

Siemens has decided to exit the Russian market (see here).

Siemens is working on the renewal of the current EAC certificates.

Please contact your local Siemens office on the status of validity of the EAC certification if you intend to import or offer to supply these products to an EAC relevant market (other than the sanctioned EAEU member states Russia or Belarus).

Information on the packaging

https://support.industry.siemens.com/cs/ww/en/view/109813875

Information- and Downloadcenter (Catalogs, Brochures,...)

http://www.siemens.com/lowvoltage/catalogs

Industry Mall (Online ordering system)

https://mall.industry.siemens.com/mall/en/en/Catalog/product?mlfb=3VA6110-5KM41-0AA0

Service&Support (Manuals, Certificates, Characteristics, FAQs,...)

https://support.industry.siemens.com/cs/ww/en/ps/3VA6110-5KM41-0AA0

Image database (product images, 2D dimension drawings, 3D models, device circuit diagrams, ...)

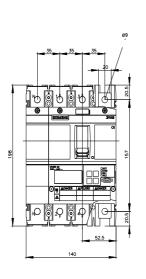
http://www.automation.siemens.com/bilddb/cax_en.aspx?mlfb=3VA6110-5KM41-0AA0

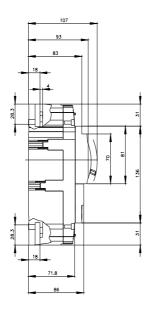
CAx-Online-Generator

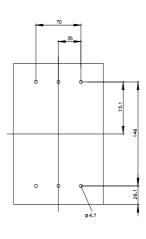
http://www.siemens.com/cax

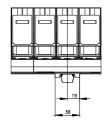
Tender specifications

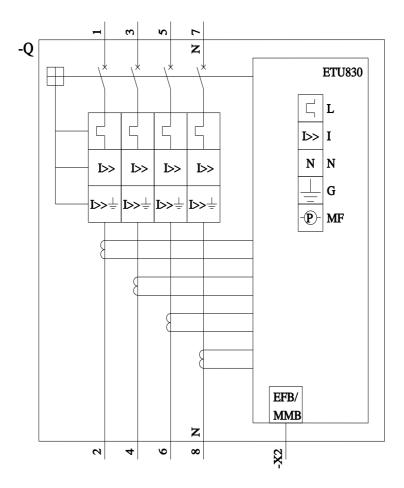
http://www.siemens.com/specifications

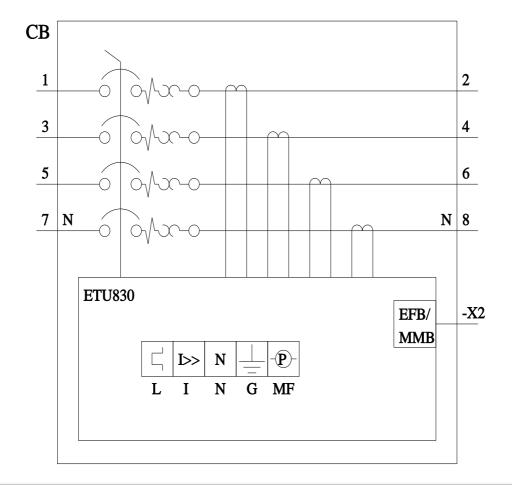












last modified: 8/14/2023 🖸



Mouser Electronics

Authorized Distributor

Click to View Pricing, Inventory, Delivery & Lifecycle Information:

Siemens:

3VA61105KM410AA0