SIEMENS

Data sheet

3VA5330-7EC36-0AA0



CIRCUIT BREAKER 3VA5 UL FRAME 400 BREAKING CAPACITY CLASS C 100kA @ 480 V 3POLE, LINE PROTECTION TM230, FTAM, In=300A OVERLOAD PROTECTION Ir=300A FIXED SHORT CIRCUIT PROTECTION Ii=5...10 x In ALLUG LINE AND LOAD SIDE

Model	
product brand name	SENTRON
product designation	Molded-case circuit breaker
product designation / according to UL file	CJAS
design of the product	System protection
design of the load switch / according to UL 489 / Heating, Air Conditioning, and Refrigeration circuit breaker (HACR Type)	Yes
design of the load switch / according to UL 489 / High-Intensity- Discharge circuit breaker (HID Type)	No
design of the load switch / according to UL 489 / Switching Duty circuit breaker (SWD Type)	No
design of the overcurrent release	TM230
protection function of the overcurrent release	LI
number of poles	3
General technical data	
insulation voltage / rated value	800 V
operating voltage / at DC / rated value	500 V
operating voltage / at AC / rated value	690 V
power loss [W] / maximum	70 W
power loss [W] / for rated value of the current / at AC / in hot operating state / per pole	23.4 W
mechanical service life (operating cycles) / typical	20 000
electrical endurance (operating cycles) / at AC-1 / at 380/415 V	6 000
electrical endurance (operating cycles) / at AC-1 / at 690 V	3 000
electrical endurance (operating cycles) / at 480 V	6 000
electrical endurance (operating cycles) / at 600 V	3 000
product feature / for neutral conductors / upgradable/retrofittable / short-circuit and overload proof	No
product function	
 communication function 	No
 other measurement function 	No
Net Weight	5.896 kg
Current	
marking / according to UL 489 / 100%-rated breaker	No
operational current	
● at 40 °C	300 A
• at 45 °C	294 A
• at 50 °C	288 A
● at 55 °C	282 A
• at 60 °C	276 A
• at 65 °C	270 A
• at 70 °C	264 A

Switching capacity according to IEC 60947	
switching capacity class of the circuit breaker C	
maximum short-circuit current breaking capacity (Icu)	
• at 240 V 200 kA	
• at 415 V 110 kA	
• at 690 V 10 kA	
operating short-circuit current breaking capacity (lcs)	
• at 240 V 200 kA	
• at 415 V 110 kA	
• at 690 V 6 kA	
short-circuit current making capacity (Icm)	
• at 240 V 440 kA	
• at 415 V 242 kA	
• at 690 V 17 kA	
design of short-circuit protection For switch	ing power values in DC networks, see the 3VA molded case circuit evice manual; link to be found under Service & Support in the last
Switching capacity according to UL 489	
current breaking capacity	
• at 240 V 200 kA	
• at 480 V 100 kA	
• at 600 V 35 kA	
Adjustable parameters	
adjustable response value setting current (Ir) / of the L-trip / with I2t characteristic	
• minimum 300 A	
• maximum 300 A	
adjustable response value delay time (tr) / for L-tripping / with I2t characteristic	
• minimum 1 s	
• maximum 1 s	
adjustable response value setting current (li) / for I-tripping	
• minimum 1 500 A	
• maximum 3 000 A	
adjustable setting current (InN) / for N-tripping	
• minimum 0 A	
• maximum 0 A	
adjustable current response value current / of the current- 300 300 dependent overload release 300 300) A
product function / grounding protection No	
Mechanical Design	
product component	
undervoltage release No	
voltage trigger No	
• trip indicator No	
height [in] 9.76 in	
height 248 mm	
width [in] 5.43 in	
conductor terminal / stranded	G - 600 kcmil)
width 138 mm	
depth [in] 4.33 in	
depth 110 mm	
Connections	
arrangement of electrical connectors / for main current circuit Front con	
type of electrical connection / for main current circuit circular connection / for main current circuit	nductor terminal on both sides
number of CO contacts / for auxiliary contacts 0	
Accessories	
product extension / optional / motor drive Yes	
Environmental conditions	

ambient temperature					
during operation / minimum		-25 °C			
 during operation 	on / maximum		70 °C		
 during storage 	/ minimum		-40 °C		
during storage / maximum		80 °C			
Certificates					
reference code / according to IEC 81346-2			Q		
certificate of suitability / as approval for NAVAL (no combat vessels) / supplement SB		No			
General Product Ap	oproval				
<u>Confirmation</u>		(UL) u	(U) UL	<u>Miscellaneous</u>	EHC
EMC	Marine / Shipping	other			

Further information

Siemens has decided to exit the Russian market (see here).

https://press.siemens.com/global/en/pressrelease/siemens-wind-down-russian-business

Siemens is working on the renewal of the current EAC certificates.

Please contact your local Siemens office on the status of validity of the EAC certification if you intend to import or offer to supply these products to an EAC relevant market (other than the sanctioned EAEU member states Russia or Belarus).

Information on the packaging

https://support.industry.siemens.com/cs/ww/en/view/109813875

Information- and Downloadcenter (Catalogs, Brochures,...) http://www.siemens.com/lowvoltage/catalogs

Industry Mall (Online ordering system)

https://mall.industry.siemens.com/mall/en/en/Catalog/product?mlfb=3VA5330-7EC36-0AA0

Service&Support (Manuals, Certificates, Characteristics, FAQs,...)

https://support.industry.siemens.com/cs/ww/en/ps/3VA5330-7EC36-0AA0

Image database (product images, 2D dimension drawings, 3D models, device circuit diagrams, ...)

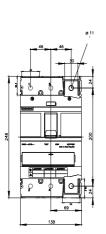
http://www.automation.siemens.com/bilddb/cax_en.aspx?mlfb=3VA5330-7EC36-0AA0

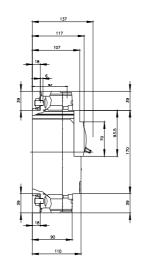
CAx-Online-Generator

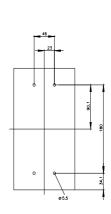
http://www.siemens.com/cax

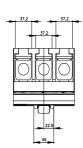
Tender specifications

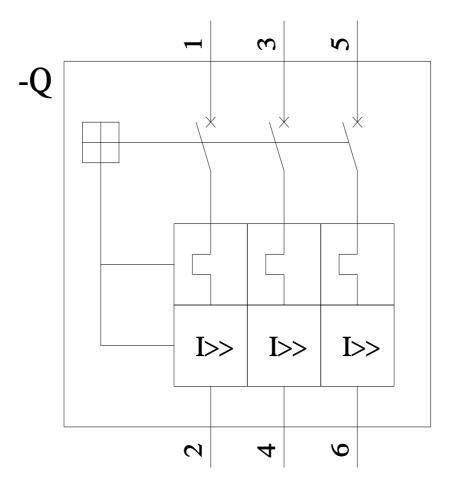
http://www.siemens.com/specifications

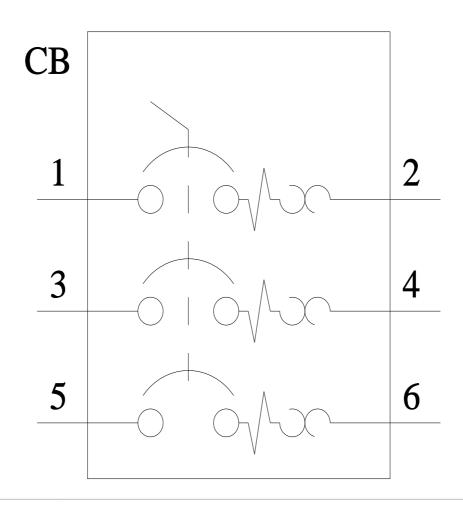












last modified:

8/15/2023 🖸

Mouser Electronics

Authorized Distributor

Click to View Pricing, Inventory, Delivery & Lifecycle Information:

Siemens: 3VA53307EC360AA0