SIEMENS

Data sheet

3VA5330-5EC36-1AA0



CIRCUIT BREAKER 3VA5 UL Frame 400 BREAKING CAPACITY CLASS M 35kA @ 480 V 3POLE, LINE PROTECTION TM230, FTAM, In=300A OVERLOAD PROTECTION Ir=300A FIXED SHORT CIRCUIT PROTECTION Ii=5...10 x In UL489 SB (NAVAL), 50 DEG CEL. ALLUG LINE AND LOAD SIDE

| Model | |
|---|--|
| product brand name | SENTRON |
| product designation | Molded-case circuit breaker |
| product designation / according to UL file | MJAM |
| design of the product | System protection |
| design of the load switch / according to UL 489 / Heating, Air Conditioning, and Refrigeration circuit breaker (HACR Type) | Yes |
| design of the load switch / according to UL 489 / High-Intensity- Discharge circuit breaker (HID Type) | No |
| design of the load switch / according to UL 489 / Switching Duty circuit breaker (SWD Type) | No |
| design of the overcurrent release | TM230 |
| protection function of the overcurrent release | LI |
| number of poles | 3 |
| General technical data | |
| power loss [W] / maximum | 70 W |
| power loss [W] / for rated value of the current / at AC / in hot operating state / per pole | 23.4 W |
| mechanical service life (operating cycles) / typical | 20 000 |
| electrical endurance (operating cycles) / at AC-1 / at 380/415 V | 6 000 |
| electrical endurance (operating cycles) / at AC-1 / at 690 V | 3 000 |
| electrical endurance (operating cycles) / at 480 V | 6 000 |
| electrical endurance (operating cycles) / at 600 V | 3 000 |
| product feature / for neutral conductors / upgradable/retrofittable / short-circuit and overload proof | No |
| product function | |
| communication function | No |
| other measurement function | No |
| Net Weight | 5.896 kg |
| Current | |
| marking / according to UL 489 / 100%-rated breaker | No |
| operational current | |
| ● at 40 °C | 300 A |
| ● at 45 °C | 294 A |
| ● at 50 °C | 288 A |
| ● at 55 °C | 282 A |
| ● at 60 °C | 276 A |
| ● at 65 °C | 270 A |
| ● at 70 °C | 264 A |
| Switching capacity according to IEC 60947 | |
| switching capacity class of the circuit breaker | Μ |
| design of short-circuit protection | For switching power values in DC networks, see the 3VA molded case circuit |

| | breaker device manual; link to be found under Service & Support in the last chapter |
|--|---|
| witching capacity according to UL 489 | |
| current breaking capacity | |
| • at 240 V | 85 kA |
| • at 480 V | 35 kA |
| • at 600 V | 18 kA |
| djustable parameters | |
| adjustable response value setting current (Ir) / of the L-trip / with 12t characteristic | |
| • minimum | 300 A |
| • maximum | 300 A |
| adjustable response value delay time (tr) / for L-tripping / with I2t characteristic | 500 A |
| • minimum | 1 s |
| • maximum | 1s |
| adjustable response value setting current (li) / for I-tripping | |
| • minimum | 1 500 A |
| • maximum | 3 000 A |
| adjustable setting current (InN) / for N-tripping | |
| minimum | 0 A |
| • maximum | 0 A |
| adjustable current response value current / of the current- dependent overload release | 300 300 A |
| product function / grounding protection | No |
| /lechanical Design | |
| product component | |
| undervoltage release | No |
| voltage trigger | No |
| trip indicator | No |
| | 9.76 in |
| height [in] | 248 mm |
| height | 5.43 in |
| width [in] | |
| type of connectable conductor cross-sections / of the round conductor terminal / stranded | 1 x (1 AWG - 600 kcmil) |
| width | 138 mm |
| depth [in] | 4.33 in |
| depth | 110 mm |
| connections | |
| arrangement of electrical connectors / for main current circuit | Front connection |
| type of electrical connection / for main current circuit | circular conductor terminal on both sides |
| Auxiliary circuit | |
| number of CO contacts / for auxiliary contacts | 0 |
| ccessories | |
| product extension / optional / motor drive | Yes |
| invironmental conditions | |
| protection class IP / on the front | IP40 |
| ambient temperature | |
| during operation / minimum | -25 °C |
| during operation / maximum | 70 °C |
| during storage / minimum | -40 °C |
| during storage / maximum | 80 °C |
| ertificates | |
| certificate of suitability / as approval for NAVAL (no combat vessels) / supplement SB | Yes |
| General Product Approval | |
| | |
| | Miscellaneous COC |
| | |

Confirmation

other

Miscellaneous

Further information

Siemens has decided to exit the Russian market (see here).

https://press.siemens.com/global/en/pressrelease/siemens-wind-down-russian-business

Siemens is working on the renewal of the current EAC certificates.

Please contact your local Siemens office on the status of validity of the EAC certification if you intend to import or offer to supply these products to an EAC relevant market (other than the sanctioned EAEU member states Russia or Belarus).

Information on the packaging

https://support.industry.siemens.com/cs/ww/en/view/109813875

Information- and Downloadcenter (Catalogs, Brochures,...)

http://www.siemens.com/lowvoltage/catalogs

Industry Mall (Online ordering system)

https://mall.industry.siemens.com/mall/en/en/Catalog/product?mlfb=3VA5330-5EC36-1AA0

Service&Support (Manuals, Certificates, Characteristics, FAQs,...)

https://support.industry.siemens.com/cs/ww/en/ps/3VA5330-5EC36-1AA0

Image database (product images, 2D dimension drawings, 3D models, device circuit diagrams, ...)

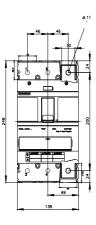
http://www.automation.siemens.com/bilddb/cax_en.aspx?mlfb=3VA5330-5EC36-1AA0

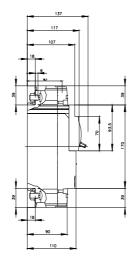
CAx-Online-Generator

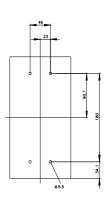
http://www.siemens.com/cax

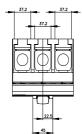
Tender specifications

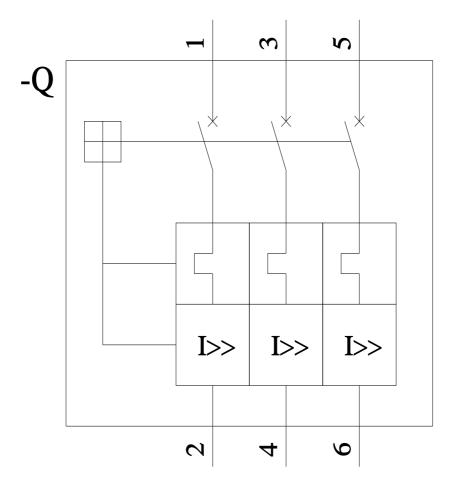
http://www.siemens.com/specifications

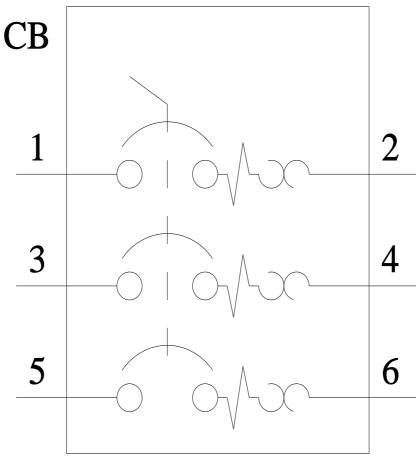












last modified:

8/15/2023 🖸

Mouser Electronics

Authorized Distributor

Click to View Pricing, Inventory, Delivery & Lifecycle Information:

Siemens: 3VA53305EC361AA0