3VA5322-6EC32-0AA0

## **Data sheet**



CIRCUIT BREAKER 3VA5 UL Frame 400 BREAKING CAPACITY CLASS H 65kA @ 480 V 3POLE, LINE PROTECTION TM230, FTAM, In=225A OVERLOAD PROTECTION Ir=225A FIXED SHORT CIRCUIT PROTECTION Ii=5...10 x In NUT KEEPER KIT LINE AND LOAD S.

| Model  |                             |
|--|-----------------------------|
| product brand name   | SENTRON                     |
| product designation  | Molded-case circuit breaker |
| product designation / according to UL file   | HJAS                        |
| design of the product  | System protection           |
| design of the load switch / according to UL 489 / Heating, Air Conditioning, and Refrigeration circuit breaker (HACR Type) | Yes                         |
| design of the load switch / according to UL 489 / High-Intensity-<br>Discharge circuit breaker (HID Type)                  | No                          |
| design of the load switch / according to UL 489 / Switching Duty circuit breaker (SWD Type)                                | No                          |
| design of the overcurrent release  | TM230                       |
| protection function of the overcurrent release   | LI                          |
| number of poles  | 3                           |
| General technical data   |                             |
| insulation voltage / rated value   | 800 V                       |
| operating voltage / at DC / rated value  | 500 V                       |
| operating voltage / at AC / rated value  | 690 V                       |
| power loss [W] / maximum   | 48 W                        |
| power loss [W] / for rated value of the current / at AC / in hot operating state / per pole                                | 15.83 W                     |
| mechanical service life (operating cycles) / typical   | 20 000                      |
| electrical endurance (operating cycles) / at AC-1 / at 380/415 V   | 6 000                       |
| electrical endurance (operating cycles) / at AC-1 / at 690 V   | 3 000                       |
| electrical endurance (operating cycles) / at 480 V   | 6 000                       |
| electrical endurance (operating cycles) / at 600 V   | 3 000                       |
| product feature / for neutral conductors / upgradable/retrofittable / short-circuit and overload proof                     | No                          |
| product function   |                             |
| <ul> <li>communication function</li> </ul>   | No                          |
| other measurement function   | No                          |
| Net Weight   | 5.496 kg                    |
| Current  |                             |
| marking / according to UL 489 / 100%-rated breaker   | No                          |
| operational current  |                             |
| • at 40 °C   | 225 A                       |
| • at 45 °C   | 220 A                       |
| • at 50 °C   | 216 A                       |
| • at 55 °C   | 211 A                       |
| • at 60 °C   | 206 A                       |
| • at 65 °C   | 201 A                       |
| at 70 °C   | 197 A                       |

| Switching capacity according to IEC 60947   |  |
|---|--|
| switching capacity class of the circuit breaker   | Н  |
| maximum short-circuit current breaking capacity (Icu)                                     |  |
| • at 240 V  | 100 kA   |
| • at 415 V  | 70 kA  |
| • at 690 V  | 10 kA  |
|   | 10 M   |
| operating short-circuit current breaking capacity (lcs)                                   | 400 kA   |
| • at 240 V  | 100 kA   |
| • at 415 V  | 70 kA  |
| • at 690 V  | 6 kA   |
| short-circuit current making capacity (Icm)   |  |
| ● at 240 V  | 220 kA   |
| ● at 415 V  | 154 kA   |
| ● at 690 V  | 17 kA  |
| design of short-circuit protection  | For switching power values in DC networks, see the 3VA molded case circuit breaker device manual; link to be found under Service & Support in the last chapter |
| Switching capacity according to UL 489  |  |
| current breaking capacity   |  |
| • at 240 V  | 100 kA   |
| • at 480 V  | 65 kA  |
| • at 600 V  | 25 kA  |
| Adjustable parameters   |  |
| adjustable response value setting current (Ir) / of the L-trip / with I2t characteristic  |  |
| • minimum   | 225 A  |
| maximum   | 225 A  |
| adjustable response value delay time (tr) / for L-tripping / with I2t characteristic      |  |
| • minimum   | 1s   |
| • maximum   | 1s   |
| adjustable response value setting current (li) / for I-tripping                           |  |
| • minimum   | 1 125 A  |
| maximum   | 2 250 A  |
| adjustable setting current (InN) / for N-tripping   | 2 200 77   |
| • minimum   | 0 A  |
| • maximum   | 0 A  |
| adjustable current response value current / of the current-                               | 225 225 A  |
| dependent overload release  | 223 223 A  |
| product function / grounding protection   | No   |
| Mechanical Design   |  |
| product component   |  |
| undervoltage release  | No   |
| voltage trigger   | No   |
| trip indicator  | No   |
| height [in]   | 9.76 in  |
| height  | 248 mm   |
|   | 5.43 in  |
| width [in]  | 138 mm   |
|   | 4.33 in  |
| depth [in]  | 4.33 in  |
| depth   | 110 mill   |
| Connections   | Front connection   |
| arrangement of electrical connectors / for main current circuit                           | Front connection   |
| type of electrical connection / for main current circuit                                  | nut keeper kit on both ends  |
| type of connectable conductor cross-sections / for flat-bar terminal connection / minimum | 20 x 1 mm  |
| type of connectable conductor cross-sections / for flat-bar terminal connection / maximum | 35 x 10 mm   |
| design of the surface / of the connections / on the bottom of the switch (N, 2, 4, 6)     | silver   |
| Auxiliary circuit   |  |
| number of CO contacts / for auxiliary contacts  | 0  |
| Accessories   |  |

| product extension / optional / motor drive   | Yes    |
|--|--------|
| Environmental conditions   |        |
| protection class IP / on the front   | IP40   |
| ambient temperature  |        |
| <ul><li>during operation / minimum</li></ul>   | -25 °C |
| <ul> <li>during operation / maximum</li> </ul>   | 70 °C  |
| <ul><li>during storage / minimum</li></ul>   | -40 °C |
| <ul> <li>during storage / maximum</li> </ul>   | 80 °C  |
| Certificates   |        |
| reference code / according to IEC 81346-2  | Q      |
| certificate of suitability / as approval for NAVAL (no combat vessels) / supplement SB | No     |
| General Product Approval   |        |



Confirmation





**Miscellaneous** 



EMC

Marine / Shipping

other





Confirmation

**Miscellaneous** 

## Further information

Siemens has decided to exit the Russian market (see here).

https://press.siemens.com/global/en/pressrelease/siemens-wind-down-russian-business

Siemens is working on the renewal of the current EAC certificates.

Please contact your local Siemens office on the status of validity of the EAC certification if you intend to import or offer to supply these products to an EAC relevant market (other than the sanctioned EAEU member states Russia or Belarus).

Information on the packaging

https://support.industry.siemens.com/cs/ww/en/view/109813875

Information- and Downloadcenter (Catalogs, Brochures,...)

http://www.siemens.com/lowvoltage/catalogs

Industry Mall (Online ordering system)

https://mall.industry.siemens.com/mall/en/en/Catalog/product?mlfb=3VA5322-6EC32-0AA0

Service&Support (Manuals, Certificates, Characteristics, FAQs,...)

https://support.industry.siemens.com/cs/ww/en/ps/3VA5322-6EC32-0AA0

 $Image\ database\ (product\ images,\ 2D\ dimension\ drawings,\ 3D\ models,\ device\ circuit\ diagrams,\ ...)$ 

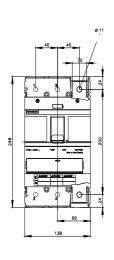
http://www.automation.siemens.com/bilddb/cax\_en.aspx?mlfb=3VA5322-6EC32-0AA0

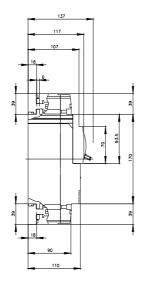
**CAx-Online-Generator** 

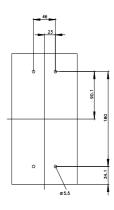
http://www.siemens.com/cax

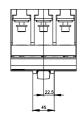
Tender specifications

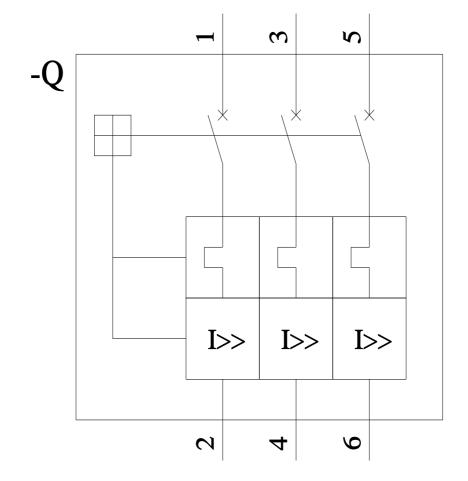
http://www.siemens.com/specifications

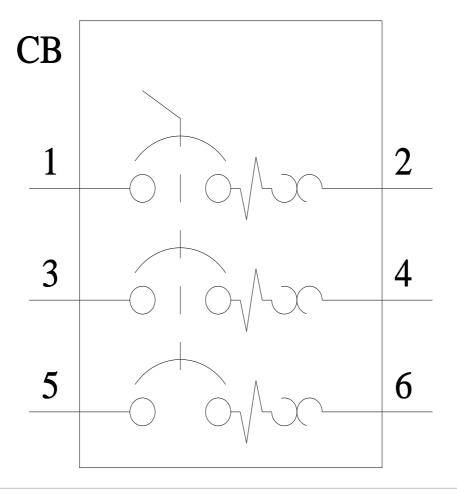












last modified: 7/15/2022 🖸

## **Mouser Electronics**

**Authorized Distributor** 

Click to View Pricing, Inventory, Delivery & Lifecycle Information:

Siemens:

3VA53226EC320AA0