SIEMENS

Data sheet

3VA5225-7EC41-0AA0



circuit breaker 3VA5 UL frame 250 breaking capacity class C 100kA @ 480V 4-pole, line protection TM230, FTAM, In=250A overload protection Ir=250A fixed short-circuit protection li=5...10 x In N conductor unprotected without connection

Model				
product brand name	SENTRON			
product designation	Molded-case circuit breaker			
product designation / according to UL file	CFAS			
design of the product	System protection			
design of the load switch / according to UL 489 / Heating, Air Conditioning, and Refrigeration circuit breaker (HACR Type)	Yes			
design of the load switch / according to UL 489 / High-Intensity- Discharge circuit breaker (HID Type)	No			
design of the load switch / according to UL 489 / Switching Duty circuit breaker (SWD Type)	No			
design of the overcurrent release	TM230			
protection function of the overcurrent release	Ц			
number of poles	4			
General technical data				
insulation voltage / rated value	800 V			
operating voltage / at DC / rated value	1 000 V			
operating voltage / at AC / rated value	690 V			
power loss [W] / maximum	58 W			
power loss [W] / for rated value of the current / at AC / in hot operating state / per pole	19.33 W			
mechanical service life (operating cycles) / typical	20 000			
electrical endurance (operating cycles) / at AC-1 / at 380/415 V	8 000			
electrical endurance (operating cycles) / at AC-1 / at 690 V	4 000			
electrical endurance (operating cycles) / at 480 V	8 000			
electrical endurance (operating cycles) / at 600 V	4 000			
product feature / for neutral conductors / upgradable/retrofittable / short-circuit and overload proof	No			
ground-fault monitoring version	without			
product function				
 communication function 	No			
 other measurement function 	No			
Net Weight	2.7 kg			
Current				
marking / according to UL 489 / 100%-rated breaker	No			
operational current				
● at 40 °C	250 A			
● at 45 °C	250 A			
● at 50 °C	250 A			
● at 55 °C	242.5 A			
• at 60 °C	237.5 A			
● at 65 °C	230 A			

• at 70 °C	220 A
Switching capacity according to IEC 60947	
switching capacity class of the circuit breaker	С
maximum short-circuit current breaking capacity (Icu)	
• at 240 V	200 kA
• at 415 V	85 kA
• at 690 V	10 kA
operating short-circuit current breaking capacity (Ics)	
• at 240 V	200 kA
• at 415 V	85 kA
• at 690 V	10 kA
short-circuit current making capacity (Icm)	
• at 240 V	440 kA
• at 415 V	187 kA
• at 690 V	17 kA
design of short-circuit protection	For switching power values in DC networks, see the 3VA molded case circuit breaker device manual; link to be found under Service & Support in the last chapter
Switching capacity according to UL 489	
current breaking capacity	
• at 240 V	200 kA
• at 480 V	100 kA
• at 600 V	35 kA
Adjustable parameters	
adjustable response value setting current (Ir) / of the L-trip / with I2t characteristic	
• minimum	250 A
• maximum	250 A
adjustable response value delay time (tr) / for L-tripping / with I2t characteristic	
• minimum	1 s
• maximum	1 s
adjustable response value setting current (li) / for I-tripping	
• minimum	1 250 A
• maximum	2 500 A
adjustable setting current (InN) / for N-tripping	0.4
• minimum	
maximum adjustable current response value current / of the current-	0 A 250 250 A
dependent overload release	230 230 A
design of the N-conductor protection	Without
product function / grounding protection	No
Mechanical Design	
product component	
undervoltage release	No
voltage trigger	No
trip indicator	No
height [in]	7.28 in
height	185 mm
width [in]	5.51 in
width	140 mm
depth [in]	3.27 in
depth	83 mm
Connections	
arrangement of electrical connectors / for main current circuit	Without connection
type of electrical connection / for main current circuit	Without
Auxiliary circuit	
number of CO contacts / for auxiliary contacts	0
Accessories	
product extension / optional / motor drive	Yes
Environmental conditions	
protection class IP / on the front	IP40

ambient temperature					
 during operation 	ı / minimum		-25 °C		
 during operation 	ı / maximum		70 °C		
during storage / minimum		-40 °C			
during storage / maximum		80 °C			
Certificates					
reference code / accor	ding to IEC 81346-2		Q		
General Product App	proval				
<u>Confirmation</u>		(ال س		<u>Miscellaneous</u>	EHC
EMC	Declaration of Conformity		Marine / Shipping	other	
RCM	UK CA	CE EG-Konf.	ABS	<u>Confirmation</u>	<u>Miscellaneous</u>
other					

Miscellaneous

Further information

Siemens has decided to exit the Russian market (see here).

https://press.siemens.com/global/en/pressrelease/siemens-wind-down-russian-business

Siemens is working on the renewal of the current EAC certificates.

Please contact your local Siemens office on the status of validity of the EAC certification if you intend to import or offer to supply these products to an EAC relevant market (other than the sanctioned EAEU member states Russia or Belarus).

Information on the packaging

https://support.industry.siemens.com/cs/ww/en/view/109813875

Information- and Downloadcenter (Catalogs, Brochures,...)

http://www.siemens.com/lowvoltage/catalogs

Industry Mall (Online ordering system)

https://mall.industry.siemens.com/mall/en/en/Catalog/product?mlfb=3VA5225-7EC41-0AA0

Service&Support (Manuals, Certificates, Characteristics, FAQs,...)

https://support.industry.siemens.com/cs/ww/en/ps/3VA5225-7EC41-0AA0

Image database (product images, 2D dimension drawings, 3D models, device circuit diagrams, ...)

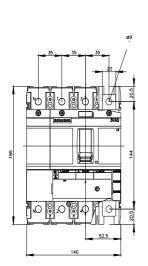
http://www.automation.siemens.com/bilddb/cax_en.aspx?mlfb=3VA5225-7EC41-0AA0

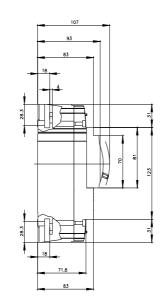
CAx-Online-Generator

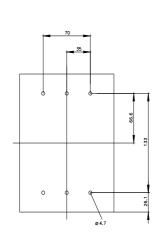
http://www.siemens.com/cax

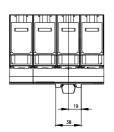
Tender specifications

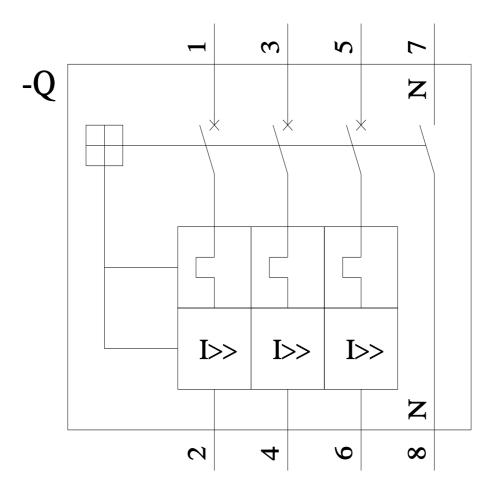
http://www.siemens.com/specifications

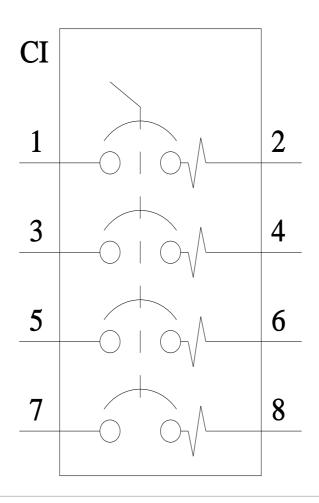












last modified:

7/15/2022 🖸

Mouser Electronics

Authorized Distributor

Click to View Pricing, Inventory, Delivery & Lifecycle Information:

Siemens: 3VA52257EC410AA0