3VA5195-1MU31-0AA0

Data sheet



circuit breaker 3VA5 UL frame 125 3-pole, starter protection TM120M, AM, In=15A without overload protection short-circuit protection li=3...7 x In without connection

| Model | | |
|--|-----------------------------|--|
| product brand name | SENTRON | |
| product designation | Molded-case circuit breaker | |
| product designation / according to UL file | HEAP | |
| design of the product | Starter protection | |
| design of the load switch / according to UL 489 / Heating, Air Conditioning, and Refrigeration circuit breaker (HACR Type) | Yes | |
| design of the load switch / according to UL 489 / High-Intensity- Discharge circuit breaker (HID Type) | No | |
| design of the load switch / according to UL 489 / Switching Duty circuit breaker (SWD Type) | No | |
| design of the overcurrent release | TM120M | |
| protection function of the overcurrent release | I | |
| number of poles | 3 | |
| General technical data | | |
| insulation voltage / rated value | 800 V | |
| operating voltage / at AC / rated value | 690 V | |
| power loss [W] / maximum | 2.2 W | |
| power loss [W] / for rated value of the current / at AC / in hot operating state / per pole | 0.73 W | |
| mechanical service life (operating cycles) / typical | 20 000 | |
| electrical endurance (operating cycles) / at AC-1 / at 380/415 V | 8 000 | |
| electrical endurance (operating cycles) / at AC-1 / at 690 V | 4 000 | |
| electrical endurance (operating cycles) / at 480 V | 8 000 | |
| electrical endurance (operating cycles) / at 600 V | 4 000 | |
| product feature / for neutral conductors / upgradable/retrofittable / short-circuit and overload proof | No | |
| ground-fault monitoring version | without | |
| product function | | |
| • communication function | No | |
| phase failure detection | No | |
| other measurement function | No | |
| Net Weight | 930 g | |
| Gurrent | | |
| marking / according to UL 489 / 100%-rated breaker | No | |
| operational current | | |
| • at 40 °C | 15 A | |
| • at 45 °C | 15 A | |
| • at 50 °C | 15 A | |
| • at 55 °C | 15 A | |
| • at 60 °C | 15 A | |
| ● at 65 °C | 15 A | |

| • at 70 °C | 15 A |
|--|--|
| Switching capacity according to IEC 60947 | |
| maximum short-circuit current breaking capacity (Icu) | |
| • at 240 V | 150 kA |
| • at 415 V | 70 kA |
| • at 690 V | 10 kA |
| | 10 KA |
| operating short-circuit current breaking capacity (Ics) • at 240 V | 150 kA |
| • at 240 V | 70 kA |
| | |
| • at 690 V | 5 kA |
| short-circuit current making capacity (lcm) | 000 1-4 |
| • at 240 V | 330 kA |
| • at 415 V | 154 kA |
| • at 690 V | 17 kA |
| design of short-circuit protection | For switching power values in DC networks, see the 3VA molded case circuit breaker device manual; link to be found under Service & Support in the last chapter |
| Adjustable parameters | |
| adjustable response value setting current (li) / for I-tripping | |
| • minimum | 45 A |
| • maximum | 105 A |
| adjustable setting current (InN) / for N-tripping | |
| • minimum | 0 A |
| • maximum | 0 A |
| product function / grounding protection | No |
| Mechanical Design | |
| product component | |
| undervoltage release | No |
| voltage trigger | No |
| • trip indicator | No |
| height [in] | 5.51 in |
| height | 140 mm |
| width [in] | 3 in |
| width | 76.2 mm |
| depth [in] | 3.01 in |
| depth | 76.5 mm |
| Connections | |
| arrangement of electrical connectors / for main current circuit | Without connection |
| type of electrical connection / for main current circuit | Without |
| Auxiliary circuit | THUISA |
| number of CO contacts / for auxiliary contacts | 0 |
| Accessories | |
| | Von |
| product extension / optional / motor drive | Yes |
| Environmental conditions | ID40 |
| protection class IP / on the front | IP40 |
| ambient temperature | |
| during operation / minimum | -25 °C |
| during operation / maximum | 70 °C |
| during storage / minimum | -40 °C |
| during storage / maximum | 80 °C |
| Certificates | |
| reference code / according to IEC 81346-2 | Q |
| certificate of suitability / as approval for NAVAL (no combat vessels) / supplement SB | Yes |
| General Product Approval | |
| | |



Confirmation







Miscellaneous

General Product Approval

EMC

Declaration of Conformity

Test Certificates









Type Test Certificates/Test Report

Special Test Certificate

Marine / Shipping

other



<u>Confirmation</u> <u>Miscellaneous</u>

Miscellaneous

Further information

Siemens has decided to exit the Russian market (see here).

https://press.siemens.com/global/en/pressrelease/siemens-wind-down-russian-business

Siemens is working on the renewal of the current EAC certificates.

Please contact your local Siemens office on the status of validity of the EAC certification if you intend to import or offer to supply these products to an EAC relevant market (other than the sanctioned EAEU member states Russia or Belarus).

Information on the packaging

https://support.industry.siemens.com/cs/ww/en/view/109813875

Information- and Downloadcenter (Catalogs, Brochures,...)

http://www.siemens.com/lowvoltage/catalogs

Industry Mall (Online ordering system)

https://mall.industry.siemens.com/mall/en/en/Catalog/product?mlfb=3VA5195-1MU31-0AA0

Service&Support (Manuals, Certificates, Characteristics, FAQs,...)

https://support.industry.siemens.com/cs/ww/en/ps/3VA5195-1MU31-0AA0

Image database (product images, 2D dimension drawings, 3D models, device circuit diagrams, ...)

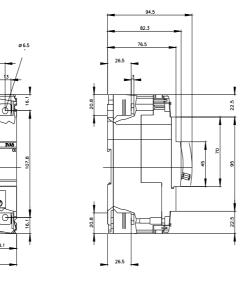
http://www.automation.siemens.com/bilddb/cax_en.aspx?mlfb=3VA5195-1MU31-0AA0

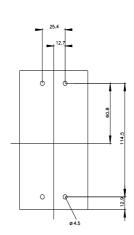
CAx-Online-Generator

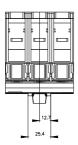
http://www.siemens.com/cax

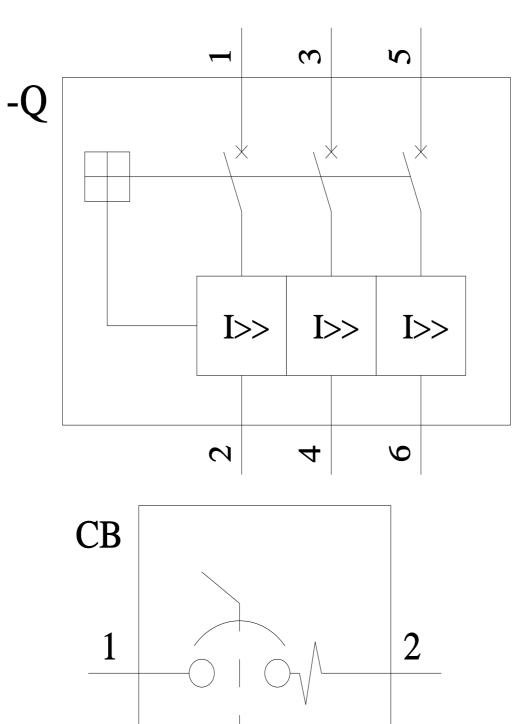
Tender specifications

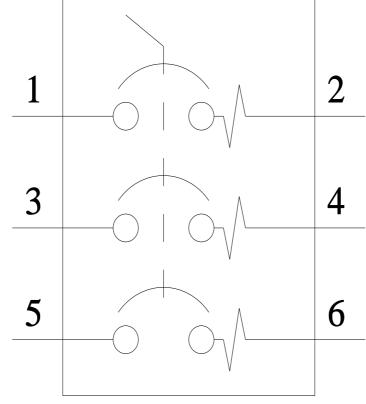
http://www.siemens.com/specifications











last modified: 8/15/2023 🖸



Mouser Electronics

Authorized Distributor

Click to View Pricing, Inventory, Delivery & Lifecycle Information:

Siemens:

3VA51951MU310AA0