3VA5145-6EC32-1AA0

# **Data sheet**



circuit breaker 3VA5 UL frame 125 breaking capacity class H 65kA @ 480 V 3-pole, line protection TM230, FTAM, In=45A overload protection Ir=45A fixed short-circuit protection Ii=5...10 x In UL489 SB (naval), 50 deg. cel. nut keeper kit on both sides

| Model  |                             |
|--|-----------------------------|
| product brand name   | SENTRON                     |
| product designation  | Molded-case circuit breaker |
| product designation / according to UL file   | HEAM                        |
| design of the product  | System protection           |
| design of the load switch / according to UL 489 / Heating, Air Conditioning, and Refrigeration circuit breaker (HACR Type) | Yes                         |
| design of the load switch / according to UL 489 / High-Intensity-<br>Discharge circuit breaker (HID Type)                  | Yes                         |
| design of the load switch / according to UL 489 / Switching Duty circuit breaker (SWD Type)                                | No                          |
| design of the overcurrent release  | TM230                       |
| protection function of the overcurrent release   | Ш                           |
| number of poles  | 3                           |
| General technical data   |                             |
| operating voltage / at AC / rated value  | 690 V                       |
| power loss [W] / maximum   | 11.4 W                      |
| power loss [W] / for rated value of the current / at AC / in hot operating state / per pole                                | 3.8 W                       |
| mechanical service life (operating cycles) / typical   | 20 000                      |
| electrical endurance (operating cycles) / at AC-1 / at 380/415 V   | 8 000                       |
| electrical endurance (operating cycles) / at AC-1 / at 690 V   | 4 000                       |
| electrical endurance (operating cycles) / at 480 V   | 8 000                       |
| electrical endurance (operating cycles) / at 600 V   | 4 000                       |
| product feature / for neutral conductors / upgradable/retrofittable / short-circuit and overload proof                     | No                          |
| ground-fault monitoring version  | without                     |
| product function   |                             |
| • communication function   | No                          |
| <ul> <li>other measurement function</li> </ul>   | No                          |
| Net Weight   | 0.951 kg                    |
| Current  |                             |
| marking / according to UL 489 / 100%-rated breaker   | No                          |
| operational current  |                             |
| • at 40 °C   | 45 A                        |
| • at 45 °C   | 44 A                        |
| ● at 50 °C   | 44 A                        |
| • at 55 °C   | 43 A                        |
| • at 60 °C   | 42 A                        |
| • at 65 °C   | 42 A                        |
| ● at 70 °C   | 41 A                        |

| Switching capacity according to IEC 60947 switching capacity class of the circuit breaker | Н  |
|---|--|
| <u> </u>  |  |
| design of short-circuit protection  | For switching power values in DC networks, see the 3VA molded case circuit breaker device manual; link to be found under Service & Support in the last chapter |
| Switching capacity according to UL 489  |  |
| current breaking capacity   |  |
| • at 240 V  | 150 kA   |
| • at 480 V  | 65 kA  |
| • at 600 Y/347 V  | 25 kA  |
| Adjustable parameters   | 2010   |
| adjustable response value setting current (Ir) / of the L-trip / with                     |  |
| 12t characteristic  |  |
| • minimum   | 45 A   |
| maximum   | 45 A   |
| adjustable response value delay time (tr) / for L-tripping / with l2t characteristic      |  |
| • minimum   | 1 s  |
| • maximum   | 1 s  |
| adjustable response value setting current (li) / for I-tripping                           |  |
| • minimum   | 225 A  |
| • maximum   | 450 A  |
| adjustable setting current (InN) / for N-tripping   |  |
| • minimum   | 0 A  |
| • maximum   | 0 A  |
| adjustable current response value current / of the current-dependent overload release     | 32 45 A  |
| product function / grounding protection   | No   |
| Mechanical Design   |  |
| product component   |  |
| undervoltage release  | No   |
| voltage trigger   | No   |
| trip indicator  | No   |
| height [in]   | 5.51 in  |
| height  | 140 mm   |
| width [in]  | 3 in   |
| width   | 76.2 mm  |
| depth [in]  | 3.01 in  |
| depth   | 76.5 mm  |
| Connections   | . 616 1.1111   |
| arrangement of electrical connectors / for main current circuit                           | Front connection   |
| type of electrical connection / for main current circuit                                  | nut keeper kit on both ends  |
| type of connectable conductor cross-sections / for flat-bar terminal connection / minimum | 12 x 1 mm  |
| type of connection / maximum  type of connection / maximum                                | 17 x 6.5 mm  |
| Auxiliary circuit   |  |
| number of CO contacts / for auxiliary contacts  | 0  |
| Accessories   |  |
| product extension / optional / motor drive  | Yes  |
| Environmental conditions  |  |
|   | IP40   |
| protection class IP / on the front  | 11 40  |
| ambient temperature   | 25 00  |
| during operation / minimum  | -25 °C   |
| during operation / maximum  | 70 °C  |
| during storage / minimum  | -40 °C   |
| <ul> <li>during storage / maximum</li> </ul>  | 80 °C  |
|   |  |
| Certificates  |  |



Confirmation









EMC

**Test Certificates** 

Marine / Shipping

other



Type Test Certificates/Test Report



Confirmation

**Miscellaneous** 

#### Further information

Siemens has decided to exit the Russian market (see here).

https://press.siemens.com/global/en/pressrelease/siemens-wind-down-russian-business

### Siemens is working on the renewal of the current EAC certificates.

Please contact your local Siemens office on the status of validity of the EAC certification if you intend to import or offer to supply these products to an EAC relevant market (other than the sanctioned EAEU member states Russia or Belarus).

## Information on the packaging

https://support.industry.siemens.com/cs/ww/en/view/109813875

Information- and Downloadcenter (Catalogs, Brochures,...)

http://www.siemens.com/lowvoltage/catalogs

Industry Mall (Online ordering system)

Service&Support (Manuals, Certificates, Characteristics, FAQs,...)

https://support.industry.siemens.com/cs/ww/en/ps/3VA5145-6EC32-1AA0

Image database (product images, 2D dimension drawings, 3D models, device circuit diagrams, ...)

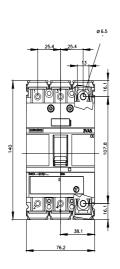
http://www.automation.siemens.com/bilddb/cax\_en.aspx?mlfb=3VA5145-6EC32-1AA0

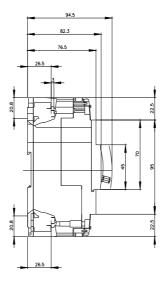
CAx-Online-Generator

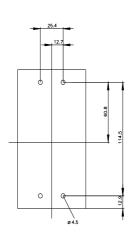
http://www.siemens.com/cax

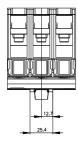
**Tender specifications** 

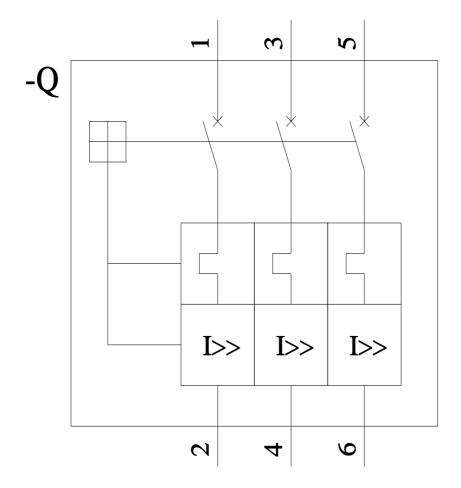
http://www.siemens.com/specifications

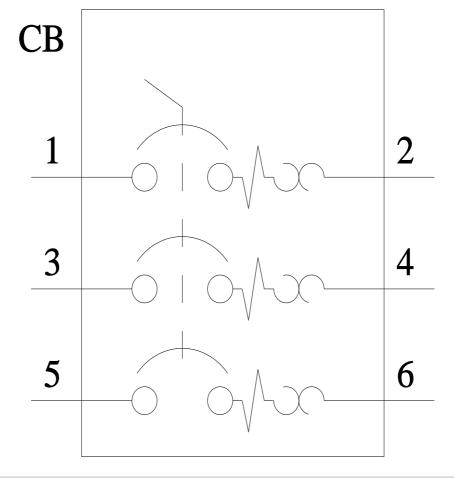












last modified: 8/15/2023 🖸

# **Mouser Electronics**

**Authorized Distributor** 

Click to View Pricing, Inventory, Delivery & Lifecycle Information:

Siemens:

3VA51456EC321AA0