SIEMENS

Data sheet

3VA5135-4EC41-0AA0



circuit breaker 3VA5 UL frame 125 breaking capacity class S 25kA @ 480V 4-pole, line protection TM230, FTAM, In=35A overload protection Ir=35A fixed short-circuit protection Ii=5...10 x In N conductor unprotected without connection

Model					
product brand name	SENTRON				
product designation	Molded-case circuit breaker				
product designation / according to UL file	SEAS				
design of the product	System protection				
design of the load switch / according to UL 489 / Heating, Air Conditioning, and Refrigeration circuit breaker (HACR Type)	Yes				
design of the load switch / according to UL 489 / High-Intensity- Discharge circuit breaker (HID Type)	Yes				
design of the load switch / according to UL 489 / Switching Duty circuit breaker (SWD Type)	No				
design of the overcurrent release	TM230				
protection function of the overcurrent release	U				
number of poles	4				
General technical data					
insulation voltage / rated value	800 V				
operating voltage / at DC / rated value	600 V				
operating voltage / at AC / rated value	690 V				
power loss [W] / maximum	11.4 W				
power loss [W] / for rated value of the current / at AC / in hot operating state / per pole	3.8 W				
mechanical service life (operating cycles) / typical	20 000				
electrical endurance (operating cycles) / at AC-1 / at 380/415 V	8 000				
electrical endurance (operating cycles) / at AC-1 / at 690 V	4 000				
electrical endurance (operating cycles) / at 480 V	8 000				
electrical endurance (operating cycles) / at 600 V	4 000				
product feature / for neutral conductors / upgradable/retrofittable / short-circuit and overload proof	No				
ground-fault monitoring version	without				
product function					
 communication function 	No				
 other measurement function 	No				
Net Weight	1.19 kg				
Current					
marking / according to UL 489 / 100%-rated breaker	No				
operational current					
• at 40 °C	35 A				
• at 45 °C	34 A				
• at 50 °C	34 A				
● at 55 °C	33 A				
• at 60 °C	33 A				
● at 65 °C	32 A				

● at 70 °C	32 A
Switching capacity according to IEC 60947	
switching capacity class of the circuit breaker	S
maximum short-circuit current breaking capacity (Icu)	
• at 240 V	55 kA
• at 415 V	36 kA
• at 690 V	5 kA
operating short-circuit current breaking capacity (lcs)	
• at 240 V	55 kA
• at 415 V	36 kA
• at 690 V	5 kA
short-circuit current making capacity (Icm)	
• at 240 V	121 kA
• at 415 V	75.6 kA
• at 690 V	7.5 kA
design of short-circuit protection	For switching power values in DC networks, see the 3VA molded case circuit breaker device manual; link to be found under Service & Support in the last chapter
Switching capacity according to UL 489	
current breaking capacity	
• at 240 V	65 kA
• at 480 V	25 kA
• at 600 Y/347 V	14 kA
Adjustable parameters	
adjustable response value setting current (Ir) / of the L-trip / with I2t characteristic	
• minimum	35 A
maximum	35 A
adjustable response value delay time (tr) / for L-tripping / with I2t characteristic	
• minimum	1 s
• maximum	1 s
adjustable response value setting current (li) / for I-tripping	
• minimum	175 A
• maximum	350 A
adjustable setting current (InN) / for N-tripping	
• minimum	0 A
• maximum	0 A
adjustable current response value current / of the current- dependent overload release	35 35 A
design of the N-conductor protection	Without
product function / grounding protection	No
Mechanical Design	
product component	
undervoltage release	No
 voltage trigger 	No
trip indicator	No
height [in]	5.51 in
height	140 mm
width [in]	4 in
width	101.6 mm
depth [in]	3.01 in
depth	76.5 mm
Connections	
arrangement of electrical connectors / for main current circuit	Without connection
type of electrical connection / for main current circuit	Without
Auxiliary circuit	
number of CO contacts / for auxiliary contacts	0
Accessories	Vac
product extension / optional / motor drive	Yes
Environmental conditions	
protection class IP / on the front	IP40

ambient temperature					
 during operation / 	/ minimum	-25 °C			
 during operation / 	/ maximum	70 °C			
 during storage / n 	ninimum	-40 °C			
 during storage / n 	naximum	80 °C			
Certificates					
reference code / accord	ing to IEC 81346-2	Q			
General Product Appr	oval				EMC
<u>Confirmation</u>		VDE	<u>Miscellaneous</u>	EHC	
Declaration of Confor	mity	Test Certificates		Marine / Shipping	
UK CA	CE EG-Konf.	<u>Special Test Certific-</u> <u>ate</u>	Type Test Certific- ates/Test Report	ABS	RMRS R
other					
Confirmation	<u>Miscellaneous</u>	Miscellaneous			

Further information

Siemens has decided to exit the Russian market (see here).

https://press.siemens.com/global/en/pressrelease/siemens-wind-down-russian-business

Siemens is working on the renewal of the current EAC certificates.

Please contact your local Siemens office on the status of validity of the EAC certification if you intend to import or offer to supply these products to an EAC relevant market (other than the sanctioned EAEU member states Russia or Belarus).

Information on the packaging

https://support.industry.siemens.com/cs/ww/en/view/109813875

Information- and Downloadcenter (Catalogs, Brochures,...)

http://www.siemens.com/lowvoltage/catalogs

Industry Mall (Online ordering system)

https://mall.industry.siemens.com/mall/en/en/Catalog/product?mlfb=3VA5135-4EC41-0AA0

Service&Support (Manuals, Certificates, Characteristics, FAQs,...)

https://support.industry.siemens.com/cs/ww/en/ps/3VA5135-4EC41-0AA0

Image database (product images, 2D dimension drawings, 3D models, device circuit diagrams, ...)

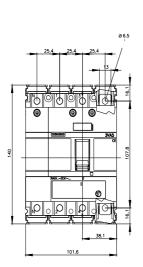
http://www.automation.siemens.com/bilddb/cax_en.aspx?mlfb=3VA5135-4EC41-0AA0

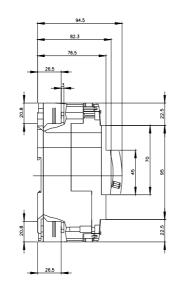
CAx-Online-Generator

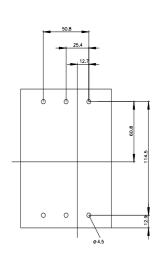
http://www.siemens.com/cax

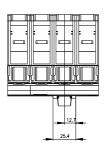
Tender specifications

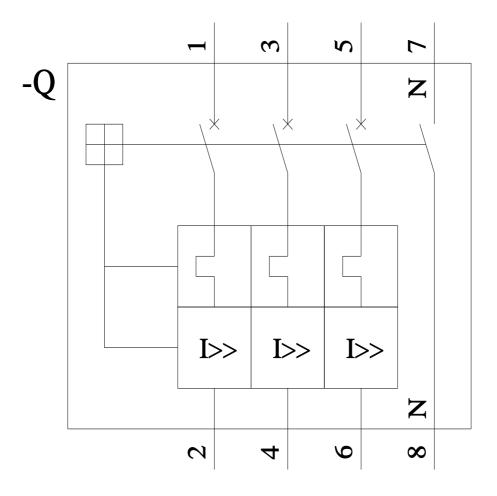
http://www.siemens.com/specifications

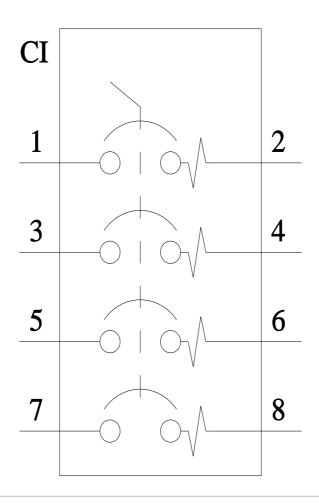












last modified:

7/14/2022 🖸

Mouser Electronics

Authorized Distributor

Click to View Pricing, Inventory, Delivery & Lifecycle Information:

Siemens: 3VA51354EC410AA0