Data sheet

3VA4170-6ED24-1AA0



circuit breaker 3VA4 UL frame 125 breaking capacity class H 65kA @ 480 V 2-pole, line protection TM210, FTFM, In=70A overload protection Ir=70A fixed short-circuit protection Ii=10 x In UL489 SB (naval), 50 deg. cel. clamp connection

| Model | | | |
|--|--|--|--|
| product brand name | SENTRON | | |
| product designation | Molded-case circuit breaker | | |
| product designation / according to UL file | HEAM | | |
| design of the product | System protection | | |
| design of the load switch / according to UL 489 / Heating, Air Conditioning, and Refrigeration circuit breaker (HACR Type) | Yes | | |
| design of the load switch / according to UL 489 / High-Intensity- Discharge circuit breaker (HID Type) | No | | |
| design of the load switch / according to UL 489 / Switching Duty circuit breaker (SWD Type) | No | | |
| design of the overcurrent release | TM210 | | |
| protection function of the overcurrent release | Ш | | |
| number of poles | 2 | | |
| General technical data | | | |
| operating voltage / at AC / rated value | 415 V | | |
| power loss [W] / maximum | 10.7 W | | |
| power loss [W] / for rated value of the current / at AC / in hot operating state / per pole | 5.35 W | | |
| mechanical service life (operating cycles) / typical | 15 000 | | |
| electrical endurance (operating cycles) / at 480 V | 8 000 | | |
| electrical endurance (operating cycles) / at 600 V | 4 000 | | |
| product feature / for neutral conductors / upgradable/retrofittable / short-circuit and overload proof | No | | |
| ground-fault monitoring version | Without | | |
| product function | | | |
| communication function | No | | |
| other measurement function | No | | |
| Net Weight | 0.514 kg | | |
| Current | | | |
| marking / according to UL 489 / 100%-rated breaker | No | | |
| operational current | | | |
| • at 40 °C | 70 A | | |
| • at 45 °C | 70 A | | |
| • at 50 °C | 70 A | | |
| ● at 55 °C | 69 A | | |
| • at 60 °C | 68 A | | |
| • at 65 °C | 67 A | | |
| • at 70 °C | 65 A | | |
| Switching capacity according to IEC 60947 | | | |
| switching capacity class of the circuit breaker | Н | | |
| design of short-circuit protection | For switching power values in DC networks, see the 3VA molded case circuit | | |

| | breaker device manual chapter | ; link to be found under S | Service & Support in the last | |
|---|-------------------------------|--|-------------------------------|--|
| Switching capacity according to UL 489 | | | | |
| current breaking capacity | | | | |
| • at 240 V | 100 kA | 100 kA | | |
| • at 480 Y/277 V | 65 kA | 65 kA | | |
| ● at 480 V | 65 kA | | | |
| ● at 600 Y/347 V | 25 kA | | | |
| Adjustable parameters | | | | |
| adjustable response value delay time (tr) / for L-tripping / with I2 characteristic | 2t | | | |
| • minimum | 1 s | | | |
| • maximum | 1 s | 1s | | |
| product function / grounding protection | No | | | |
| Mechanical Design | | | | |
| product component | | | | |
| undervoltage release | No | No | | |
| voltage trigger | No | No | | |
| trip indicator | No | No | | |
| height [in] | 5.09 in | 5.09 in | | |
| height | 129.4 mm | 129.4 mm | | |
| width [in] | 2 in | 2 in | | |
| type of connectable conductor cross-sections / of the round conductor terminal / stranded | 1 x (8 AWG - 3/0) | | | |
| width | 50.8 mm | | | |
| depth [in] | 2.96 in | 2.96 in | | |
| depth | 75.1 mm | | | |
| Connections | | | | |
| arrangement of electrical connectors / for main current circuit | output side: circular co | output side: circular conductor connection | | |
| type of electrical connection / for main current circuit | Infeed side: Low tab | Infeed side: Low tab | | |
| design of the surface / of the connections / on the bottom of the switch $(N,2,4,6)$ | Tin | Tin | | |
| Auxiliary circuit | | | | |
| number of CO contacts / for auxiliary contacts | 0 | | | |
| Accessories | | | | |
| product extension / optional / motor drive | No | | | |
| Environmental conditions | | | | |
| protection class IP / on the front | IP40 | | | |
| ambient temperature | | | | |
| during operation / minimum | -25 °C | | | |
| during operation / maximum | 70 °C | | | |
| during storage / minimum | -40 °C | | | |
| during storage / maximum | 80 °C | | | |
| Certificates | | | | |
| certificate of suitability / as approval for NAVAL (no combat vessels) / supplement SB | Yes | | | |
| General Product Approval | | EMC | other | |





Miscellaneous





Confirmation

other

Miscellaneous

Miscellaneous

Siemens has decided to exit the Russian market (see here).

https://press.siemens.com/global/en/pressrelease/siemens-wind-down-russian-business

Siemens is working on the renewal of the current EAC certificates.

Please contact your local Siemens office on the status of validity of the EAC certification if you intend to import or offer to supply these products to an EAC relevant market (other than the sanctioned EAEU member states Russia or Belarus).

Information on the packaging

https://support.industry.siemens.com/cs/ww/en/view/109813875

Information- and Downloadcenter (Catalogs, Brochures,...)

http://www.siemens.com/lowvoltage/catalog

Industry Mall (Online ordering system)

https://mall.industry.siemens.com/mall/en/en/Catalog/product?mlfb=3VA4170-6ED24-1AA0

Service&Support (Manuals, Certificates, Characteristics, FAQs,...)

https://support.industry.siemens.com/cs/ww/en/ps/3VA4170-6ED24-1AA0

Image database (product images, 2D dimension drawings, 3D models, device circuit diagrams, ...)

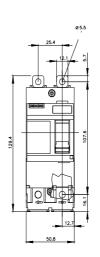
http://www.automation.siemens.com/bilddb/cax_en.aspx?mlfb=3VA4170-6ED24-1AA0

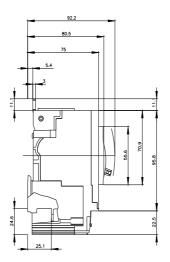
CAx-Online-Generator

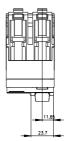
http://www.siemens.com/cax

Tender specifications

http://www.siemens.com/specifications







last modified:

4/20/2023

Mouser Electronics

Authorized Distributor

Click to View Pricing, Inventory, Delivery & Lifecycle Information:

Siemens:

3VA41706ED241AA0