## 3VA2125-7HK36-0AA0

**Data sheet** 



circuit breaker 3VA2 IEC frame 160 breaking capacity class C Icu=110kA @ 415V 3-pole, line protection ETU340, ELISA LI, In=25A overload protection Ir=10A...25A short-circuit protection Ii=15 x In clamp connection

Model	
product brand name	SENTRON
product designation	Molded case circuit breaker
design of the product	Line protection
design of the overcurrent release	ETU340
protection function of the overcurrent release	ELISA LI
number of poles	3
General technical data	
insulation voltage / rated value	800 V
operating voltage / at AC / rated value	690 V
power loss [W] / maximum	0.6 W
power loss [W] / for rated value of the current / at AC / in hot operating state / per pole	0.2 W
mechanical service life (operating cycles) / typical	25 000
electrical endurance (operating cycles) / at AC-1 / at 380/415 V	14 000
electrical endurance (operating cycles) / at AC-1 / at 690 V	9 800
product feature / for neutral conductors / upgradable/retrofittable / short-circuit and overload proof	No
ground-fault monitoring version	Without
product function	
<ul> <li>communication function</li> </ul>	No
other measurement function	No
Net Weight	2.5 kg
Current	
operational current	
• at 40 °C	25 A
• at 45 °C	25 A
• at 50 °C	25 A
● at 55 °C	25 A
• at 60 °C	25 A
• at 65 °C	25 A
• at 70 °C	25 A
Switching capacity according to IEC 60947	
switching capacity class of the circuit breaker	С
maximum short-circuit current breaking capacity (Icu)	
• at 240 V	150 kA
● at 415 V	110 kA
• at 440 V	110 kA
• at 500 V	85 kA
• at 690 V	2.5 kA
operating short-circuit current breaking capacity (Ics)	

General Froduct Approval	EIVIC
reference code / according to IEC 81346-2  General Product Approval	Q
	0
Certificates	
during storage / maximum     during storage / maximum	80 °C
during operation? maximum     during storage / minimum	-40 °C
during operation / minimum     during operation / maximum	70 °C
during operation / minimum	-25 °C
ambient temperature	11 70
protection class IP / on the front	IP40
Environmental conditions	
product extension / optional / motor drive	Yes
Accessories	
number of CO contacts / for auxiliary contacts	0
Auxiliary circuit	
design of the surface / of the connections / on the bottom of the switch (N, 2, 4, 6)	tin
switch (N, 1, 3, 5)	
design of the surface / of the connections / on the top of the	tin
type of electrical connection / for main current circuit	double-sided box terminal
arrangement of electrical connectors / for main current circuit	Front terminal
Connections	
depth	86 mm
depth [in]	3.39 in
width	105 mm
type of connectable conductor cross-sections / of the round conductor terminal / stranded	1 x (6 - 120 mm²)
width [in]	4.13 in
height	181 mm
height [in]	7.13 in
• trip indicator	No 7.13 in
voltage trigger     trip indicator.	No No
undervoltage release     veltage tripper	No No
product component	No
Mechanical Design	
product function / grounding protection	No
• maximum	0 A
• minimum	0.4
adjustable setting current (InN) / for N-tripping	0.0
maximum  adjustable patting suggest (IpN) / for N tripping	375 A
• minimum	375 A
adjustable response value setting current (li) / for I-tripping	275 A
• maximum	1 300 s
• minimum	1 300 s
characteristic	
adjustable response value delay time (tr) / for L-tripping / with I4t	
adjustable current response value current / of the L-trip / with I4t characteristic	10 25 A
product feature / for L-tripping / can be switched on/off	No
Adjustable parameters	
• at 690 V	3.7 kA
• at 500 V	187 kA
• at 440 V	242 kA
• at 415 V	242 kA
• at 240 V	330 kA
short-circuit current making capacity (Icm)	
• at 690 V	2.5 kA
• at 500 V	85 kA
• at 440 V	110 kA
• at 415 V	110 kA
• at 240 V	150 kA
-+ 0.40 \	450 hA





Miscellaneous





**Declaration of Conformity** 

**Test Certificates** 

Marine / Shipping





Type Test Certificates/Test Report

**Miscellaneous** 

Special Test Certificate



Marine / Shipping

other

Dangerous Good



CCS / China Classification Society **Miscellaneous** 

Confirmation

**Miscellaneous** 

**Transport Information** 

## Environment

Environmental Confirmations

## Further information

Siemens has decided to exit the Russian market (see here).

https://press.siemens.com/global/en/pressrelease/siemens-wind-down-russian-business

Siemens is working on the renewal of the current EAC certificates.

Please contact your local Siemens office on the status of validity of the EAC certification if you intend to import or offer to supply these products to an EAC relevant market (other than the sanctioned EAEU member states Russia or Belarus).

Information on the packaging

https://support.industry.siemens.com/cs/ww/en/view/109813875

Information- and Downloadcenter (Catalogs, Brochures,...)

http://www.siemens.com/lowvoltage/catalogs

Industry Mall (Online ordering system)

Service&Support (Manuals, Certificates, Characteristics, FAQs,...)

https://support.industry.siemens.com/cs/ww/en/ps/3VA2125-7HK36-0AA0

Image database (product images, 2D dimension drawings, 3D models, device circuit diagrams, ...)

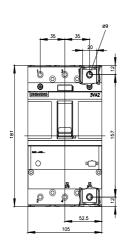
http://www.automation.siemens.com/bilddb/cax\_en.aspx?mlfb=3VA2125-7HK36-0AA0

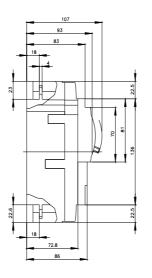
**CAx-Online-Generator** 

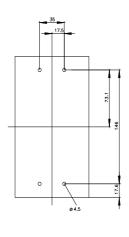
http://www.siemens.com/cax

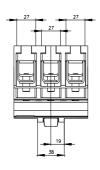
Tender specifications

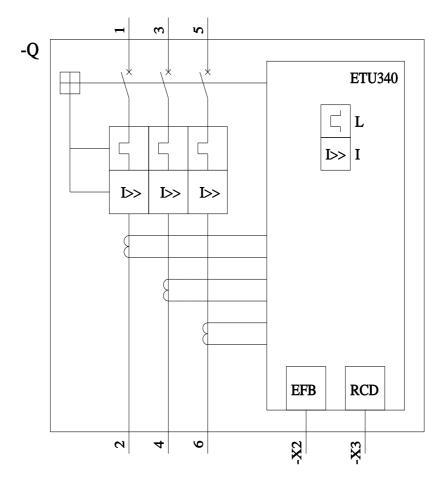
http://www.siemens.com/specifications












last modified: 7/19/2022 🖸



## **Mouser Electronics**

**Authorized Distributor** 

Click to View Pricing, Inventory, Delivery & Lifecycle Information:

Siemens:

3VA21257HK360AA0