3VA2110-7MN32-0AA0

Data sheet



circuit breaker 3VA2 IEC frame 160 breaking capacity class C Icu=110kA @ 415V 3-pole, motor protection ETU350M, LSI, In=100A overload protection Ir=40A...100A short-circuit protection Isd=3...15 x Ir, Ii=15 x In nut keeper kit

| Model | | |
|--|-----------------------------|--|
| product brand name | SENTRON | |
| product designation | Molded case circuit breaker | |
| design of the product | Motor protection | |
| design of the overcurrent release | ETU350M | |
| protection function of the overcurrent release | LSI | |
| number of poles | 3 | |
| General technical data | | |
| insulation voltage / rated value | 800 V | |
| operating voltage / at AC / rated value | 690 V | |
| operating power / at AC-3 / at 400 V | 55 000 W | |
| operating power / at AC-3 / at 230 V | 30 000 W | |
| power loss [W] / maximum | 10 W | |
| power loss [W] / for rated value of the current / at AC / in hot operating state / per pole | 3.33 W | |
| mechanical service life (operating cycles) / typical | 25 000 | |
| electrical endurance (operating cycles) / at AC-1 / at 380/415 V | 14 000 | |
| electrical endurance (operating cycles) / at AC-1 / at 690 V | 9 800 | |
| electrical endurance (operating cycles) / at AC-3 / at 380/415 V | 5 000 | |
| product feature / for neutral conductors / upgradable/retrofittable / short-circuit and overload proof | No | |
| ground-fault monitoring version | Without | |
| product function | | |
| communication function | No | |
| phase failure detection | Yes | |
| other measurement function | No | |
| Net Weight | 2.125 kg | |
| Current | | |
| operational current | | |
| • at 40 °C | 100 A | |
| • at 45 °C | 100 A | |
| • at 50 °C | 100 A | |
| • at 55 °C | 100 A | |
| • at 60 °C | 100 A | |
| • at 65 °C | 100 A | |
| • at 70 °C | 100 A | |
| Switching capacity according to IEC 60947 | | |
| switching capacity class of the circuit breaker | С | |
| maximum short-circuit current breaking capacity (Icu) | | |
| • at 240 V | 150 kA | |
| • at 415 V | 110 kA | |

| 440 V | 440 kA |
|---|------------------------------|
| • at 440 V | 110 kA |
| • at 500 V | 85 kA |
| • at 690 V | 2.5 kA |
| operating short-circuit current breaking capacity (lcs) | 4-014 |
| • at 240 V | 150 kA |
| • at 415 V | 110 kA |
| • at 440 V | 110 kA |
| • at 500 V | 85 kA |
| • at 690 V | 2.5 kA |
| short-circuit current making capacity (Icm) | |
| • at 240 V | 330 kA |
| • at 415 V | 242 kA |
| • at 440 V | 242 kA |
| ● at 500 V | 187 kA |
| ● at 690 V | 3.7 kA |
| Adjustable parameters | |
| product feature / for L-tripping / can be switched on/off | No |
| adjustable response value setting current (Ir) / of the L-trip / with I2t characteristic | |
| • minimum | 40 A |
| maximum | 100 A |
| adjustable response value delay time (tr) / for L-tripping / with I2t characteristic | |
| • minimum | 4 s |
| • maximum | 17 s |
| adjustable response value setting current (lsd) / of S-trip / with l0t characteristic | |
| • minimum | 300 A |
| • maximum | 1 500 A |
| adjustable response value delay time (tsd) / for S-tripping / with I0t characteristic | |
| • minimum | 0.03 s |
| • maximum | 0.03 s |
| adjustable response value setting current (Ii) / for I-tripping | |
| • minimum | 1 500 A |
| • maximum | 1 500 A |
| product function / grounding protection | No |
| adjustable trip class (Tc CLASS) | 10A, 10E, 20E |
| tripping time (Tp) / with adjustable trip class (Tc CLASS) | |
| • minimum | 4 s |
| • maximum | 17 s |
| Mechanical Design | |
| product component | |
| undervoltage release | No |
| voltage trigger | No |
| trip indicator | No |
| height [in] | 7.13 in |
| height | 181 mm |
| width [in] | 4.13 in |
| width | 105 mm |
| depth [in] | 3.39 in |
| depth | 86 mm |
| Connections | |
| arrangement of electrical connectors / for main current circuit | Front terminal |
| type of electrical connection / for main current circuit | on both sides nut keeper kit |
| type of connectable conductor cross-sections / for flat-bar terminal connection / minimum | 13 x 1 mm |
| type of connectable conductor cross-sections / for flat-bar terminal connection / maximum | 25 x 8 mm |
| design of the surface / of the connections / on the top of the switch $(N,1,3,5)$ | tin |
| design of the surface / of the connections / on the bottom of the switch $(N,2,4,6)$ | tin |

| Auxiliary circuit | | |
|--|--------|-----|
| number of CO contacts / for auxiliary contacts | 0 | |
| Accessories | | |
| product extension / optional / motor drive | Yes | |
| Environmental conditions | | |
| protection class IP / on the front | IP40 | |
| ambient temperature | | |
| during operation / minimum | -25 °C | |
| during operation / maximum | 70 °C | |
| during storage / minimum | -40 °C | |
| during storage / maximum | 80 °C | |
| Certificates | | |
| reference code / according to IEC 81346-2 | Q | |
| General Product Approval | | EMC |

Confirmation





Miscellaneous





Declaration of Conformity

Test Certificates

Marine / Shipping





<u>Miscellaneous</u>

Special Test Certificate





Marine / ShippingotherDangerous GoodEnvironmentCCS / China Classification SocietyConfirmationMiscellaneousTransport InformationEnvironmental Confirmations

Further information

Siemens has decided to exit the Russian market (see here).

https://press.siemens.com/global/en/pressrelease/siemens-wind-down-russian-business

Siemens is working on the renewal of the current EAC certificates.

Please contact your local Siemens office on the status of validity of the EAC certification if you intend to import or offer to supply these products to an EAC relevant market (other than the sanctioned EAEU member states Russia or Belarus).

Information on the packaging

https://support.industry.siemens.com/cs/ww/en/view/109813875

Information- and Downloadcenter (Catalogs, Brochures,...)

http://www.siemens.com/lowvoltage/catalogs

Industry Mall (Online ordering system)

https://mall.industry.siemens.com/mall/en/en/Catalog/product?mlfb=3VA2110-7MN32-0AA0

 $Service \& Support \ (Manuals, Certificates, Characteristics, FAQs, ...)$

https://support.industry.siemens.com/cs/ww/en/ps/3VA2110-7MN32-0AA0

Image database (product images, 2D dimension drawings, 3D models, device circuit diagrams, ...)

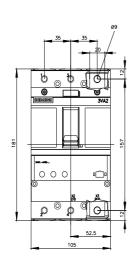
http://www.automation.siemens.com/bilddb/cax_en.aspx?mlfb=3VA2110-7MN32-0AA0

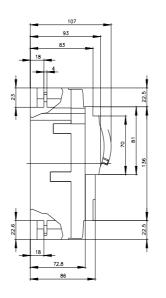
CAx-Online-Generator

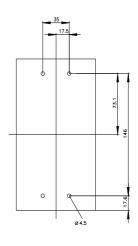
http://www.siemens.com/cax

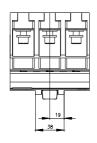
Tender specifications

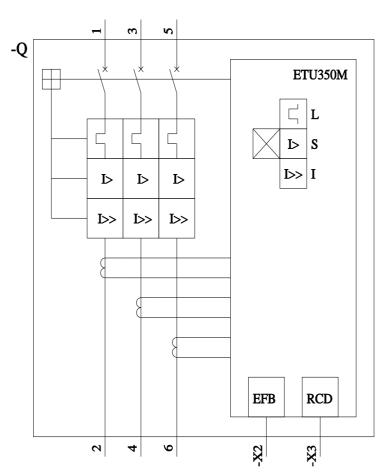
http://www.siemens.com/specifications












last modified: 7/19/2022 🖸



Mouser Electronics

Authorized Distributor

Click to View Pricing, Inventory, Delivery & Lifecycle Information:

Siemens:

3VA21107MN320AA0