SIEMENS

Data sheet



circuit breaker 3VA2 IEC frame 100 breaking capacity class L Icu=150kA @ 415V 3-pole, line protection ETU860, LSIG, In=25A overload protection Ir=10A...25A short-circuit protection Isd=0.6..10x In, Ii=1.5..12x In N conductor protection optionally with external current transformer, up to 160% gr.-fault prot., can be sw. off Ig=0.2...1 x In, tg=0.05-0.8s nut keeper kit

Model		
product brand name	SENTRON	
product designation	Molded case circuit breaker	
design of the product	Line protection	
design of the overcurrent release	ETU860	
protection function of the overcurrent release	LSIG	
number of poles	3	
General technical data		
insulation voltage / rated value	800 V	
operating voltage / at AC / rated value	690 V	
power loss [W] / maximum	0.5 W	
power loss [W] / for rated value of the current / at AC / in hot operating state / per pole	0.17 W	
mechanical service life (operating cycles) / typical	25 000	
electrical endurance (operating cycles) / at AC-1 / at 380/415 V	15 000	
electrical endurance (operating cycles) / at AC-1 / at 690 V	10 500	
product feature / for neutral conductors / upgradable/retrofittable / short-circuit and overload proof	Yes	
ground-fault monitoring version	Summation current formation L-conductor	
product function		
 communication function 	Yes	
other measurement function	Yes	
Net Weight	2.5 kg	
Current		
operational current		
• at 40 °C	25 A	
● at 45 °C	25 A	
• at 50 °C	25 A	
• at 55 °C	25 A	
• at 60 °C	25 A	
• at 65 °C	25 A	
● at 70 °C	25 A	
Switching capacity according to IEC 60947		
switching capacity class of the circuit breaker	L	
maximum short-circuit current breaking capacity (lcu)		
• at 240 V	200 kA	
● at 415 V	150 kA	
• at 440 V	150 kA	
• at 500 V	100 kA	
• at 690 V	25 kA	
operating short-circuit current breaking capacity (lcs)		

• at 240 V	200 kA
• at 415 V	150 kA
• at 440 V	150 kA
● at 500 V	100 kA
• at 690 V	18 kA
short-circuit current making capacity (Icm)	
• at 240 V	440 kA
• at 415 V	330 kA
• at 440 V	330 kA
• at 500 V	220 kA
• at 690 V	52.5 kA
Adjustable parameters	
product feature / for L-tripping / can be switched on/off	No
adjustable response value setting current (Ir) / of the L-trip / with I2t characteristic	
• minimum	10 A
maximum	25 A
adjustable response value delay time (tr) $\slash\ $ for L-tripping $\slash\ $ with I2t characteristic	
• minimum	0.5 s
maximum	25 s
adjustable response value setting current (lsd) / of S-trip / with l0t characteristic	
• minimum	15 A
maximum	250 A
adjustable response value setting current (Isd) / of S-trip / with I2t characteristic	
• minimum	15 A
maximum	250 A
adjustable response value delay time (tsd) / for S-tripping / with I0t characteristic	
• minimum	0.05 s
maximum	0.5 s
adjustable response value delay time (tsd) / for S-tripping / with I2t characteristic	
• minimum	0.05 s
• maximum	0.5 s
adjustable response value setting current (Ii) / for I-tripping	
• minimum	38 A
maximum adjustable current response value current / for G-tripping / with	300 A
standard characteristic • initial value	15 A
Initial value full-scale value	15 A 25 A
adjustable response value delay time (tg) / for G-tripping / with l0t characteristic	20 A
minimum	0.05 s
maximum	0.8 s
adjustable response value setting current (Ig) / for G-tripping / with I2t characteristic	
• minimum	15 A
maximum	25 A
adjustable response value delay time (tg) / for G-tripping / with I2t characteristic	
• minimum	0.05 s
maximum	0.8 s
adjustable setting current (InN) / for N-tripping	
• minimum	10 A
maximum	40 A
design of the N-conductor protection	adjustable OFF; 40% to 160%
product function / grounding protection	Yes
Mechanical Design	
product component	
undervoltage release	No

 voltage trigger 	No		
trip indicator	No		
height [in]	7.13 in		
height	181 mm		
width [in]	4.13 in		
width	105 mm		
depth [in]	3.39 in		
depth	86 mm		
Connections			
arrangement of electrical connectors / for main current circuit	Front terminal		
type of electrical connection / for main current circuit	on both sides nut keeper kit		
type of connectable conductor cross-sections / for flat-bar terminal connection / minimum	13 x 1 mm		
type of connectable conductor cross-sections / for flat-bar terminal connection / maximum	25 x 8 mm		
design of the surface / of the connections / on the top of the switch (N, 1, 3, 5)	tin		
design of the surface / of the connections / on the bottom of the switch $(N,2,4,6)$	tin		
Auxiliary circuit			
number of CO contacts / for auxiliary contacts	0		
Accessories			
product extension / optional / motor drive	Yes		
Environmental conditions			
protection class IP / on the front	IP40		
ambient temperature			
during operation / minimum	-25 °C		
during operation / maximum	70 °C		
during storage / minimum	-40 °C		
during storage / maximum	80 °C		
Certificates			
reference code / according to IEC 81346-2	Q		
General Product Approval		EMC	



Confirmation



Miscellaneous





Declaration of Conformity

Test Certificates

Marine / Shipping





Special Test Certificate

Miscellaneous

Type Test Certificates/Test Report



Marine / Shipping







CCS / China Classification Society

Miscellaneous

other

Confirmation

other

Dangerous Good

Environment

Miscellaneous

Transport Information

Environmental Confirmations

Further information

Siemens has decided to exit the Russian market (see here).

https://press.siemens.com/global/en/pressrelease/siemens-wind-down-russian-business

Siemens is working on the renewal of the current EAC certificates.

Please contact your local Siemens office on the status of validity of the EAC certification if you intend to import or offer to supply these products to an EAC relevant market (other than the sanctioned EAEU member states Russia or Belarus).

Information on the packaging

https://support.industry.siemens.com/cs/ww/en/view/109813875

Information- and Downloadcenter (Catalogs, Brochures,...)

http://www.siemens.com/lowvoltage/catalogs

Industry Mall (Online ordering system)

https://mall.industry.siemens.com/mall/en/en/Catalog/product?mlfb=3VA2025-8KQ32-0AA0

Service&Support (Manuals, Certificates, Characteristics, FAQs,...)

https://support.industry.siemens.com/cs/ww/en/ps/3VA2025-8KQ32-0AA0

Image database (product images, 2D dimension drawings, 3D models, device circuit diagrams, ...)

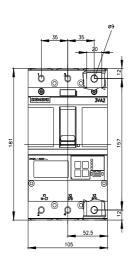
http://www.automation.siemens.com/bilddb/cax_en.aspx?mlfb=3VA2025-8KQ32-0AA0

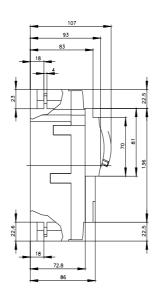
CAx-Online-Generator

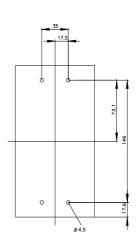
http://www.siemens.com/cax

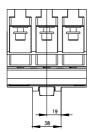
Tender specifications

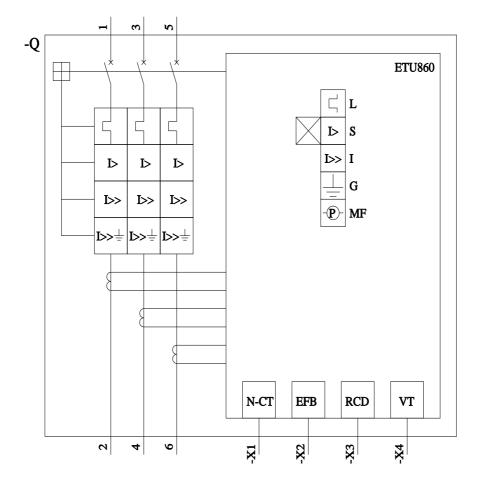
http://www.siemens.com/specifications











last modified: 7/19/2022 🖸

Mouser Electronics

Authorized Distributor

Click to View Pricing, Inventory, Delivery & Lifecycle Information:

Siemens:

3VA20258KQ320AA0