SIEMENS

Data sheet

3VA1163-3GE46-0AA0




circuit breaker 3VA1 IEC frame 160 breaking capacity class N lcu=25kA @ 415V 4-pole, line protection TM220, ATFM, In=63A overload protection Ir=44A...63A short-circuit protection li=10 x In N conductor protection 100% clamp connection

Model		
product brand name	SENTRON	
product designation	Molded case circuit breaker	
design of the product	Line protection	
design of the overcurrent release	TM220	
protection function of the overcurrent release	LI	
number of poles	4	
General technical data		
insulation voltage / rated value	800 V	
operating voltage / at DC / rated value	600 V	
operating voltage / at AC / rated value	690 V	
power loss [W] / maximum	17.3 W	
power loss [W] / for rated value of the current / at AC / in hot operating state / per pole	5.77 W	
mechanical service life (operating cycles) / typical	20 000	
electrical endurance (operating cycles) / at AC-1 / at 380/415 V	9 000	
electrical endurance (operating cycles) / at AC-1 / at 690 V	6 300	
product feature / for neutral conductors / upgradable/retrofittable / short-circuit and overload proof	No	
ground-fault monitoring version	Without	
product function		
 communication function 	No	
 other measurement function 	No	
Net Weight	1.3 kg	
Current		
operational current		
• at 40 °C	63 A	
● at 45 °C	63 A	
• at 50 °C	63 A	
● at 55 °C	62 A	
● at 60 °C	61 A	
● at 65 °C	60 A	
• at 70 °C	58 A	
Switching capacity according to IEC 60947		
switching capacity class of the circuit breaker	Ν	
maximum short-circuit current breaking capacity (Icu)		
• at 240 V	36 kA	
• at 415 V	25 kA	
• at 440 V	16 kA	
• at 500 V	7 kA	
• at 690 V	7 kA	

operating short-circuit current breaking capacity (lcs)	
• at 240 V	36 kA
• at 415 V	25 kA
• at 440 V	16 kA
• at 500 V	5 kA
• at 690 V	5 kA
short-circuit current making capacity (Icm)	
• at 240 V	75.6 kA
• at 415 V	52.5 kA
• at 440 V	32 kA
• at 500 V	11.9 kA
• at 690 V	11.9 kA
design of short-circuit protection	For switching power values in DC networks, see the 3VA molded case circuit breaker device manual: link to be found under Service & Support in the last

	breaker device manual; link to be found under Service & Support in the last chapter
Adjustable parameters	
product feature / for L-tripping / can be switched on/off	No
adjustable response value setting current (Ir) / of the L-trip / with I2t characteristic	
• minimum	44 A
• maximum	63 A
adjustable response value delay time (tr) / for L-tripping / with I2t characteristic	
• minimum	1 s
• maximum	1 s
adjustable response value setting current (li) / for I-tripping	
• minimum	630 A
• maximum	630 A
adjustable setting current (InN) / for N-tripping	
• minimum	63 A
• maximum	63 A
design of the N-conductor protection	100%
product function / grounding protection	No
Mechanical Design	
product component	
undervoltage release	No
voltage trigger	No
trip indicator	No
height [in]	5.12 in
height	130 mm
width [in]	4 in
type of connectable conductor cross-sections / of the round conductor terminal / stranded	1 x (1,5 - 70 mm²)
width	101.6 mm
depth [in]	2.76 in

	2.70 11
depth	70 mm
Connections	
arrangement of electrical connectors / for main current circuit	Front terminal
type of electrical connection / for main current circuit	box terminal on both sides
design of the surface / of the connections / on the top of the switch (N, 1, 3, 5)	Silver
design of the surface / of the connections / on the bottom of the switch (N, 2, 4, 6)	Tin
Auxiliary circuit	
number of CO contacts / for auxiliary contacts	0
Accessories	
product extension / optional / motor drive	Yes
Environmental conditions	
protection class IP / on the front	IP40
ambient temperature	
 during operation / minimum 	-25 °C
 during operation / maximum 	70 °C



Industry Mall (Online ordering system)

https://mall.industry.siemens.com/mall/en/en/Catalog/product?mlfb=3VA1163-3GE46-0AA0

Service&Support (Manuals, Certificates, Characteristics, FAQs,...)

https://support.industry.siemens.com/cs/ww/en/ps/3VA1163-3GE46-0AA0

Image database (product images, 2D dimension drawings, 3D models, device circuit diagrams, ...)

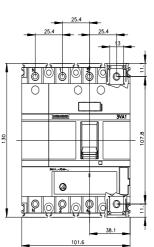
http://www.automation.siemens.com/bilddb/cax_en.aspx?mlfb=3VA1163-3GE46-0AA0

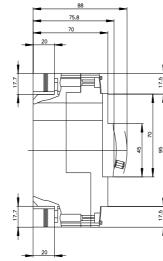
CAx-Online-Generator

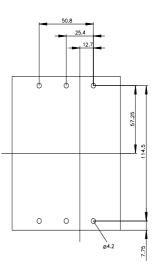
http://www.siemens.com/cax

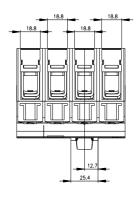
Tender specifications

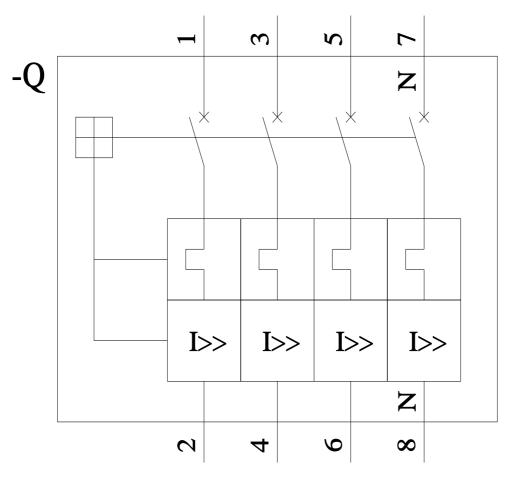
http://www.siemens.com/specifications











8/10/2023 🖸

Mouser Electronics

Authorized Distributor

Click to View Pricing, Inventory, Delivery & Lifecycle Information:

Siemens: 3VA11633GE460AA0