SIEMENS

Data sheet


3VA1140-5EE42-0AA0



circuit breaker 3VA1 IEC frame 160 breaking capacity class M Icu=55kA @ 415V 4-pole, line protection TM220, ATFM, In=40A overload protection Ir=28A...40A short-circuit protection Ii=10 x In N conductor unprotected nut keeper kit

| Model | | |
|--|-----------------------------|--|
| product brand name | SENTRON | |
| product designation | Molded case circuit breaker | |
| design of the product | Line protection | |
| design of the overcurrent release | TM220 | |
| protection function of the overcurrent release | LI | |
| number of poles | 4 | |
| General technical data | | |
| insulation voltage / rated value | 800 V | |
| operating voltage / at DC / rated value | 600 V | |
| operating voltage / at AC / rated value | 690 V | |
| power loss [W] / maximum | 10.8 W | |
| mechanical service life (operating cycles) / typical | 20 000 | |
| electrical endurance (operating cycles) / at AC-1 / at 380/415 V | 9 000 | |
| electrical endurance (operating cycles) / at AC-1 / at 690 V | 6 300 | |
| product feature / for neutral conductors / upgradable/retrofittable / short-circuit and overload proof | No | |
| ground-fault monitoring version | Without | |
| product function | | |
| communication function | No | |
| other measurement function | No | |
| Net Weight | 1.209 kg | |
| Current | | |
| operational current | | |
| ● at 40 °C | 40 A | |
| ● at 45 °C | 40 A | |
| ● at 50 °C | 40 A | |
| ● at 55 °C | 39 A | |
| ● at 60 °C | 39 A | |
| ● at 65 °C | 38 A | |
| ● at 70 °C | 37 A | |
| Switching capacity according to IEC 60947 | | |
| switching capacity class of the circuit breaker | М | |
| maximum short-circuit current breaking capacity (lcu) | | |
| • at 240 V | 85 kA | |
| • at 415 V | 55 kA | |
| • at 440 V | 36 kA | |
| • at 500 V | 10 kA | |
| • at 690 V | 10 kA | |
| operating short-circuit current breaking capacity (lcs) | | |

| • at 240 V | 85 kA |
|---|--|
| ● at 415 V | 55 kA |
| ● at 440 V | 36 kA |
| ● at 500 V | 5 kA |
| • at 690 V | 5 kA |
| short-circuit current making capacity (Icm) | |
| • at 240 V | 187 kA |
| ● at 415 V | 121 kA |
| • at 440 V | 75.6 kA |
| ● at 500 V | 17 kA |
| • at 690 V | 17 kA |
| design of short-circuit protection | For switching power values in DC networks, see the 3VA molded case circuit breaker device manual; link to be found under Service & Support in the last chapter |
| Adjustable parameters | |
| product feature / for L-tripping / can be switched on/off | No |
| adjustable response value setting current (Ir) / of the L-trip / with | |
| I2t characteristic | |
| • minimum | 28 A |
| • maximum | 40 A |
| adjustable response value delay time (tr) / for L-tripping / with I2t characteristic | |
| • minimum | 1s |
| • maximum | 1 s |
| adjustable response value setting current (li) / for I-tripping | |
| • minimum | 400 A |
| • maximum | 400 A |
| adjustable setting current (InN) / for N-tripping | |
| • minimum | 0 A |
| • maximum | 0 A |
| design of the N-conductor protection | without |
| product function / grounding protection | No |
| Mechanical Design | |
| product component | |
| undervoltage release | No |
| voltage trigger | No |
| trip indicator | No |
| height [in] | 5.12 in |
| height | 130 mm |
| width [in] | 4 in |
| width | 101.6 mm |
| depth [in] | 2.76 in |
| depth | 70 mm |
| Connections | |
| arrangement of electrical connectors / for main current circuit | Front terminal |
| type of electrical connection / for main current circuit | nut keeper kit on both ends |
| type of connectable conductor cross-sections / for flat-bar terminal connection / minimum | 12 x 1 mm |
| type of connectable conductor cross-sections / for flat-bar terminal connection / maximum | 17 x 6,5 mm |
| design of the surface / of the connections / on the top of the switch (N, 1, 3, 5) $$ | Silver |
| design of the surface / of the connections / on the bottom of the switch $(N,2,4,6)$ | Tin |
| Auxiliary circuit | |
| number of CO contacts / for auxiliary contacts | 0 |
| Accessories | |
| product extension / optional / motor drive | Yes |
| Environmental conditions | |
| | |
| protection class IP / on the front | IP40 |
| protection class IP / on the front ambient temperature | IP40 |
| | IP40 -25 °C |
| ambient temperature | |



Please contact your local Siemens office on the status of validity of the EAC certification if you intend to import or offer to supply these products to an EAC relevant market (other than the sanctioned EAEU member states Russia or Belarus).

Information on the packaging

https://support.industry.siemens.com/cs/ww/en/view/109813875

Information- and Downloadcenter (Catalogs, Brochures,...)

http://www.siemens.com/lowvoltage/catalogs

Industry Mall (Online ordering system)

https://mall.industry.siemens.com/mall/en/en/Catalog/product?mlfb=3VA1140-5EE42-0AA0

Service&Support (Manuals, Certificates, Characteristics, FAQs,...)

https://support.industry.siemens.com/cs/ww/en/ps/3VA1140-5EE42-0AA0

Image database (product images, 2D dimension drawings, 3D models, device circuit diagrams, ...)

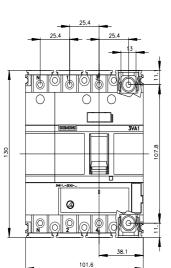
http://www.automation.siemens.com/bilddb/cax_en.aspx?mlfb=3VA1140-5EE42-0AA0

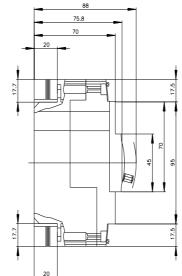
CAx-Online-Generator

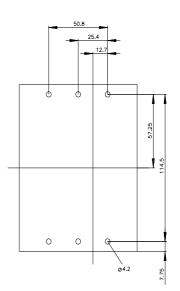
http://www.siemens.com/cax

Tender specifications

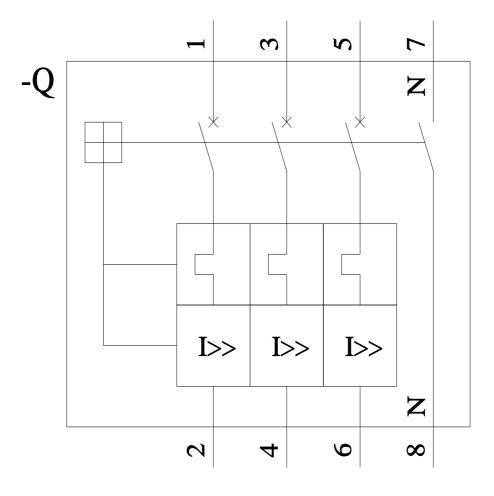
http://www.siemens.com/specifications







| 12.7 |
|----------|



8/10/2023 🖸

Mouser Electronics

Authorized Distributor

Click to View Pricing, Inventory, Delivery & Lifecycle Information:

Siemens: 3VA11405EE420AA0