SIEMENS

Data sheet

3VA1032-3ED32-0AA0




circuit breaker 3VA1 IEC frame 100 breaking capacity class N Icu=25kA @ 415V 3-pole, line protection TM210, FTFM, In=32A overload protection Ir=32A fixed short-circuit protection Ii=10 x In nut keeper kit

Model		
product brand name	SENTRON	
product designation	Molded case circuit breaker	
design of the product	Line protection	
design of the overcurrent release	TM210	
protection function of the overcurrent release	LI	
number of poles	3	
General technical data		
insulation voltage / rated value	800 V	
operating voltage / at DC / rated value	500 V	
operating voltage / at AC / rated value	690 V	
power loss [W] / maximum	10.6 W	
power loss [W] / for rated value of the current / at AC / in hot operating state / per pole	3.53 W	
mechanical service life (operating cycles) / typical	20 000	
electrical endurance (operating cycles) / at AC-1 / at 380/415 V	9 000	
electrical endurance (operating cycles) / at AC-1 / at 690 V	6 300	
product feature / for neutral conductors / upgradable/retrofittable / short-circuit and overload proof	No	
ground-fault monitoring version	Without	
product function		
 communication function 	No	
 other measurement function 	No	
Net Weight	955 g	
Current		
operational current		
• at 40 °C	32 A	
● at 45 °C	32 A	
• at 50 °C	32 A	
● at 55 °C	31 A	
• at 60 °C	31 A	
• at 65 °C	30 A	
• at 70 °C	30 A	
Switching capacity according to IEC 60947		
switching capacity class of the circuit breaker	Ν	
maximum short-circuit current breaking capacity (Icu)		
• at 240 V	36 kA	
• at 415 V	25 kA	
• at 440 V	16 kA	
• at 500 V	5 kA	
• at 690 V	5 kA	

operating short-circuit current breaking capacity (lcs)			
• at 240 V	36 kA		
• at 415 V	25 kA		
• at 440 V	16 kA		
• at 500 V	5 kA		
• at 690 V	5 kA		
short-circuit current making capacity (Icm)			
• at 240 V	75.6 kA		
• at 415 V	52.5 kA		
• at 440 V	32 kA		
• at 500 V	7.5 kA		
• at 690 V	7.5 kA		
design of short-circuit protection	For switching power values in DC networks, see the 3VA molded case circuit		

breaker device manual; link to be found under Service & Support in the last chapter

	chapter
Adjustable parameters	
product feature / for L-tripping / can be switched on/off	No
adjustable response value setting current (Ir) / of the L-trip / with I2t characteristic	
• minimum	32 A
• maximum	32 A
adjustable response value delay time (tr) / for L-tripping / with I2t characteristic	
• minimum	1 s
• maximum	1 s
adjustable response value setting current (li) / for I-tripping	
• minimum	320 A
• maximum	320 A
adjustable setting current (InN) / for N-tripping	
• minimum	0 A
• maximum	0 A
product function / grounding protection	No
Mechanical Design	
product component	
 undervoltage release 	No
voltage trigger	No
trip indicator	No
height [in]	5.12 in
height	130 mm
width [in]	3 in
width	76.2 mm
depth [in]	2.76 in
depth	70 mm
Connections	
arrangement of electrical connectors / for main current circuit	Front terminal
type of electrical connection / for main current circuit	nut keeper kit on both ends
type of connectable conductor cross-sections / for flat-bar terminal connection / minimum	12 x 1 mm
type of connectable conductor cross-sections / for flat-bar terminal connection / maximum	17 x 6,5 mm
design of the surface / of the connections / on the top of the switch (N, 1, 3, 5) $$	Silver
design of the surface / of the connections / on the bottom of the switch $({\sf N},2,4,6)$	Tin
Auxiliary circuit	
number of CO contacts / for auxiliary contacts	0
Accessories	
product extension / optional / motor drive	No
Environmental conditions	
protection class IP / on the front	IP40
ambient temperature	
 during operation / minimum 	-25 °C
 during operation / maximum 	70 °C



Industry Mall (Online ordering system)

https://mall.industry.siemens.com/mall/en/en/Catalog/product?mlfb=3VA1032-3ED32-0AA0

Service&Support (Manuals, Certificates, Characteristics, FAQs,...)

https://support.industry.siemens.com/cs/ww/en/ps/3VA1032-3ED32-0AA0

Image database (product images, 2D dimension drawings, 3D models, device circuit diagrams, ...)

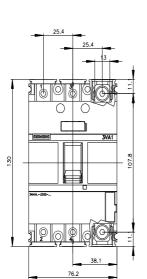
http://www.automation.siemens.com/bilddb/cax_en.aspx?mlfb=3VA1032-3ED32-0AA0

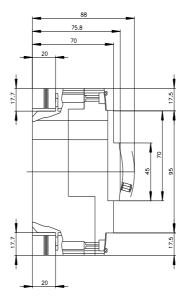
CAx-Online-Generator

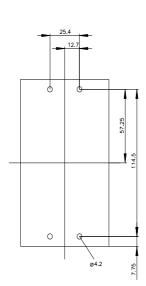
http://www.siemens.com/cax

Tender specifications

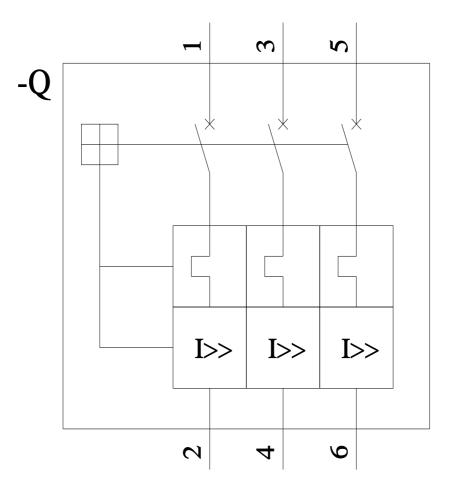
http://www.siemens.com/specifications







ſ	5	
	12.7 5.4	-



8/10/2023 🖸

Subject to change without notice © Copyright Siemens

Mouser Electronics

Authorized Distributor

Click to View Pricing, Inventory, Delivery & Lifecycle Information:

Siemens: 3VA10323ED320AA0