SIEMENS

Data sheet 3UG5461-1AA40



DC load monitoring relay for PROFINET, max. 2x8 A / 1x16 A DC, max. 800 V Width: 22.5 mm Monitoring for violation of upper and lower limit of current, voltage and power; Energy consumption counter, energy recovery counter, switching cycle counter, operating hours counter, warning and alarm thresholds, automatic or manual reset, ON delay 0-999.0 sec, OFF delay 0-999.0 sec, automatic reclosing delay 0-999.0 sec Supply voltage: 24 V DC 1 changeover contact, screw terminal

Figure similar

product brand name	SIRIUS
product designation	DC load monitoring relay
design of the product	for PROFINET
product type designation	3UG5
General technical data	
type of current for monitoring	DC
product function	DC load monitoring relay
power loss [W] maximum	3 W
insulation voltage	
 for overvoltage category II according to IEC 60664 with degree of pollution 3 rated value 	800 V
 for overvoltage category III according to IEC 60664 with degree of pollution 3 rated value 	600 V
 of the auxiliary and control circuit for overvoltage category III according to IEC 60664 with degree of pollution 3 rated value 	30 V
type of voltage for monitoring	DC
surge voltage resistance rated value	6 kV
maximum permissible voltage for protective separation	
 between auxiliary and auxiliary circuit 	24 V
 between control and auxiliary circuit 	24 V
protection class IP	IP20
shock resistance according to IEC 60068-2-27	sinusoidal half-wave 15g / 11 ms
vibration resistance according to IEC 60068-2-6	1 6 Hz: 15 mm, 6 500 Hz: 2g
mechanical service life (operating cycles) typical	10 000 000
electrical endurance (operating cycles) for relay outputs maximum	100 000
• note	0.5 A 125 V AC, with resistive load up to 40 °C
thermal current of the switching element with contacts maximum	1 A
certificate of suitability	CE
reference code according to IEC 81346-2	К
Substance Prohibitance (Date)	05/31/2019
SVHC substance name	Blei - 7439-92-1 Bleimonoxid (Bleioxid) - 1317-36-8 2-Methyl-1-(4-methylthiophenyl)-2-morpho - 71868-10-5
Product Function	
product function	
overvoltage detection DC	Yes
 undervoltage detection DC 	Yes
 overcurrent detection DC 	Yes
undercurrent detection DC	Yes

auto-RESET	Yes
manual RESET	Yes
Supply voltage	
type of voltage of the supply voltage	DC
supply voltage 1 at DC rated value	24 V
operating range factor supply voltage rated value at DC	0.85 1.15
Measuring circuit	3.55 1.10
measurable current	-8 +8 A
measurable current measurable voltage at DC	0 800 V
adjustable voltage range	0 800 V
adjustable voltage range	
• 1	-8 +8 A
• 2	-8 +8 A
adjustable response delay time	
when starting	0 999 s
with lower or upper limit violation	0 999 s
response time maximum	100 ms
relative temperature-related measurement deviation	0.5 %
internal resistance of the measuring circuit	10 mΩ
Communication/ Protocol	
protocol is supported	
PROFINET IO protocol	Yes
Address Resolution Protocol (ARP)	Yes
design of the interface Fast Ethernet interface	Yes
number of interfaces according to PROFINET	1
product function at the Ethernet interface Autocrossover	Yes
interface design 1 RJ45 (Ethernet)	Yes
product function at the 1st interface PROFINET IO device	Yes
number of ports at the 1st interface	1
service for open IE communication LLDP	Yes
transmission mode for Industrial Ethernet	PROFINET with 100 Mbps full duplex (100BASE-TX)
PROFINET conformity class	A
network load class according to PROFINET	1
Auxiliary circuit	
number of CO contacts for auxiliary contacts	1
ampacity of the output relay at DC-13	
• at 24 V	1 A
ampacity for overcurrent duration < 1 s maximum permissible	1 A
continuous current of the DIAZED fuse link of the output relay	2 A
Electromagnetic compatibility	
EMC emitted interference according to IEC 60947-1	ambience A (industrial sector)
EMC immunity according to IEC 60947-1	ambience A (industrial sector)
conducted interference	
 due to burst according to IEC 61000-4-4 	2 kV
 due to conductor-earth surge according to IEC 61000-4-5 	2 kV
due to conductor-conductor surge according to IEC 61000-4-5	1 kV
field-based interference according to IEC 61000-4-3	10 V/m
electrostatic discharge according to IEC 61000-4-2	6 kV contact discharge / 8 kV air discharge
Galvanic isolation	
design of the electrical isolation	Protective separation
galvanic isolation	
 between input and output 	Yes
between the voltage supply and other circuits	Yes
Safety related data	
electromagnetic compatibility	IEC 60947-1 / IEC 61000-6-2 / IEC 61000-6-4
Connections/ Terminals	
product component removable terminal for main circuit	Yes
product component removable terminal for auxiliary and	Yes

ype of electrical connection ype of connectable conductor cross-sections for main contacts	1x (0,5 4 mm²), 2x (0,5 2,5 mm²)
solid stranded	
• stranded	
	4 (0.5 4 3) 0 (0.5 0.5 3)
 finely stranded with core end processing 	1x (0,5 4 mm²), 2x (0,5 2,5 mm²)
	1x (0.5 4 mm²), 2x (0.5 2.5 mm²)
ype of connectable conductor cross-sections	
for auxiliary contacts	
— solid	1x (0.5 4 mm²), 2x (0.5 2.5 mm²)
 finely stranded with core end processing 	2x (0,5 1,5 mm²), 1x (0,5 4 mm²)
for AWG cables for auxiliary contacts	1x (20 12), 2x (20 14)
ightening torque	
 for main contacts with screw-type terminals 	0.6 0.8 N·m
for auxiliary contacts with screw-type terminals	0.6 0.8 N·m
stallation/ mounting/ dimensions	
nounting position	any
astening method	screw and snap-on mounting onto 35 mm DIN rail
neight	100 mm
vidth	22.5 mm
depth	141.6 mm
required spacing	
with side-by-side mounting	
— forwards	0 mm
— backwards	0 mm
— upwards	50 mm
— downwards	50 mm
— at the side	0 mm
for grounded parts	
— forwards	0 mm
— backwards	0 mm
— upwards	50 mm
— at the side	3 mm
— downwards	50 mm
for live parts	
— forwards	0 mm
— backwards	0 mm
— upwards	50 mm
— downwards	50 mm
— at the side	3 mm
nbient conditions	
nstallation altitude at height above sea level maximum	2 000 m
ambient temperature	
during operation	-25 +60 °C
during storage	-40 +80 °C
during transport	-40 +80 °C
ertificates/ approvals	
	Declaration of Con-

other

Declaration of Conformity



Profibus

Further information

Siemens has decided to exit the Russian market (see here).

https://press.siemens.com/global/en/pressrelease/siemens-wind-down-russian-business

Siemens is working on the renewal of the current EAC certificates.

Please contact your local Siemens office on the status of validity of the EAC certification if you intend to import or offer to supply these products to an EAC relevant market (other than the sanctioned EAEU member states Russia or Belarus).

Information on the packaging

https://support.industry.siemens.com/cs/ww/en/view/109813875

Information- and Downloadcenter (Catalogs, Brochures,...)

https://www.siemens.com/ic10

Industry Mall (Online ordering system)

https://mall.industry.siemens.com/mall/en/en/Catalog/product?mlfb=3UG5461-1AA40

Cax online generator

http://support.automation.siemens.com/WW/CAXorder/default.aspx?lang=en&mlfb=3UG5461-1AA40

Service&Support (Manuals, Certificates, Characteristics, FAQs,...)

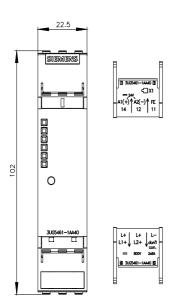
https://support.industry.siemens.com/cs/ww/en/ps/3UG5461-1AA40

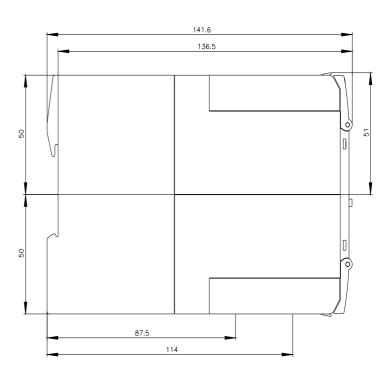
Image database (product images, 2D dimension drawings, 3D models, device circuit diagrams, EPLAN macros, ...)

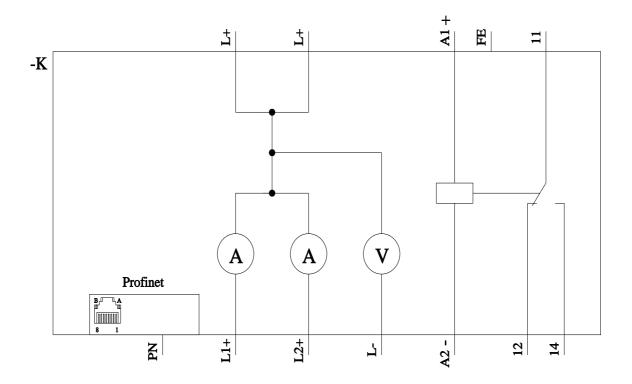
http://www.automation.siemens.com/bilddb/cax_de.aspx?mlfb=3UG5461-1AA40&lang=en

Characteristic: Derating

https://support.industry.siemens.com/cs/ww/en/ps/3UG5461-1AA40/manual







last modified: 8/11/2023 🖸

Mouser Electronics

Authorized Distributor

Click to View Pricing, Inventory, Delivery & Lifecycle Information:

Siemens:

3UG54611AA40