SIEMENS

Data sheet 3UF7011-1AU00-2



Basic unit SIMOCODE pro V PN GP Ethernet/PROFINET IO, PN system redundancy, OPC UA server, Web server, transmission rate 100 Mbps, 1 x bus connection via RJ45, 4 I/3 Q freely parameterizable, Us: 110...240 V AC/DC, input for thermistor connection Monostable relay outputs, expandable by 1 extension module(DM, TM, EM)

product brand name	SIRIUS
product designation	Motor management system
design of the product	basic unit 3
product type designation	SIMOCODE pro V PN GP
eneral technical data	
product function	
 bus communication 	Yes
data acquisition function	Yes
 diagnostics function 	Yes
 password protection 	Yes
• test function	Yes
maintenance function	Yes
product component	
 input for thermistor connection 	Yes
digital input	Yes
 input for analog temperature sensors 	No
input for ground fault detection	No
• relay output	Yes
product extension	
• temperature monitoring module	Yes
current measuring module	Yes
 current/voltage measuring module 	No
• fail-safe digital I/O module	No
ground-fault monitoring module	Yes
control unit with display	No
• control unit	Yes
analog I/O module	No
apparent power consumption	8.3 VA
consumed active power	4.8 W
insulation voltage with degree of pollution 3 at AC rated value	300 V
surge voltage resistance rated value	4 000 V
protection class IP	IP20
shock resistance	
• according to IEC 60068-2-27	15g / 11 ms
vibration resistance	1-6 Hz / 15 mm; 6-500 Hz / 2 g
switching capacity current of the NO contacts of the relay outputs at AC-15	
• at 24 V	6 A
• at 120 V	6 A

a at 220 V	2.0
• at 230 V	3 A
switching capacity current of the NO contacts of the relay outputs at DC-13	
• at 24 V	2 A
• at 60 V	0.55 A
• at 125 V	0.25 A
mechanical service life (operating cycles) typical	10 000 000
· · · · · · · · · · · · · · · · · · ·	100 000
electrical endurance (operating cycles) typical	
buffering time in the event of power failure	0 s F
reference code according to IEC 81346-2	r
continuous current of the NO contacts of the relay outputs	
• at 50 °C	6 A
• at 60 °C	5 A
type of input characteristic	Type 1 in accordance with EN 61131-2
Substance Prohibitance (Date)	08/31/2018
certificate of suitability	
 according to ATEX directive 2014/34/EU 	BVS 06 ATEX F001
 acc. to Equipment and Protective System Intended for Use in Potentially Explosive Atmospheres Regulations 2016 (S.I. 2016 No.1107) 	ITS21UKEX0464, ITS21UKEX0455X
according to UKCA	ITS21UKEX0464
explosion device group and category according to ATEX	II (2) G, II (2) D, I (M2)
directive 2014/34/EU	
Electromagnetic compatibility	
EMC emitted interference according to IEC 60947-1	class A
EMC immunity according to IEC 60947-1	corresponds to degree of severity 3
conducted interference	
 due to burst according to IEC 61000-4-4 	2 kV (power ports) / 1 kV (signal ports)
• due to conductor-earth surge according to IEC 61000-4-5	2 kV
due to conductor-conductor surge according to IEC	1 kV
61000-4-5	
 due to high-frequency radiation according to IEC 61000- 4-6 	10 V
field-based interference according to IEC 61000-4-3	10 V/m
electrostatic discharge according to IEC 61000-4-2	6 kV contact discharge / 8 kV air discharge
conducted HF interference emissions according to CISPR11	corresponds to degree of severity A
field-bound HF interference emission according to CISPR11	corresponds to degree of severity A
Inputs/ Outputs	
product function	
parameterizable inputs	Yes
parameterizable outputs	Yes
number of inputs	4
for thermistor connection	1
number of digital inputs with a common reference potential	4
digital input version	
• type 1 acc. to IEC 61131	Yes
input voltage at digital input at DC rated value	24 V
number of outputs	3
number of semiconductor outputs	0
number of outputs as contact-affected switching element	3
switching behavior	monostable
type of relay outputs	Monostable
wire length for digital signals maximum	300 m
wire length for thermistor connection	
 with conductor cross-section = 0.5 mm² maximum 	50 m
 with conductor cross-section = 1.5 mm² maximum 	150 m
• with conductor cross-section = 2.5 mm² maximum	250 m
Protective and monitoring functions	
product function	
asymmetry detection	Yes
blocking current evaluation	Yes
- blooking outlonk evaluation	
power factor monitoring	No

and the desired of th	
ground fault detection	Yes
 phase failure detection 	Yes
 phase sequence recognition 	No
voltage detection	No
 monitoring of number of start operations 	Yes
overvoltage detection	No
overcurrent detection 1 phase	Yes
undervoltage detection	No
undervoltage detection undercurrent detection 1 phase	Yes
·	
active power monitoring	No
product function	
current detection	Yes
 overload protection 	Yes
evaluation of thermistor motor protection	Yes
total cold resistance number of sensors in series maximum	1.5 kΩ
response value of thermoresistor	3 400 3 800 Ω
of the short-circuit control	9 Ω
release value of thermoresistor	1 500 1 650 Ω
Motor control functions	
product function	
parameterizable overload relay	Yes
circuit breaker control	Yes
direct start	Yes
reverse starting	Yes
star-delta circuit	Yes
star-delta reversing circuit	No
Dahlander circuit	No
Dahlander reversing circuit	No
 pole-changing switch circuit 	No
 pole-changing switch reversing circuit 	No
slide control	No
slide controlvalve control	No No
• valve control	
• valve control	
valve control Communication/ Protocol	No
valve control Communication/ Protocol protocol is supported PROFIBUS DP protocol	No No
valve control Communication/ Protocol protocol is supported PROFIBUS DP protocol protocol is supported PROFINET IO protocol	No No Yes
valve control Communication/ Protocol protocol is supported PROFIBUS DP protocol protocol is supported PROFINET IO protocol protocol is supported PROFIsafe protocol	No No Yes No
valve control Communication/ Protocol protocol is supported PROFIBUS DP protocol protocol is supported PROFINET IO protocol protocol is supported PROFIsafe protocol protocol is supported Modbus RTU	No No Yes No No
valve control Communication/ Protocol protocol is supported PROFIBUS DP protocol protocol is supported PROFINET IO protocol protocol is supported PROFIsafe protocol protocol is supported Modbus RTU protocol is supported EtherNet/IP protocol is supported OPC UA Server	No Yes No No No No No Yes
valve control Communication/ Protocol protocol is supported PROFIBUS DP protocol protocol is supported PROFINET IO protocol protocol is supported PROFIsafe protocol protocol is supported Modbus RTU protocol is supported EtherNet/IP protocol is supported OPC UA Server protocol is supported LLDP	No Yes No No No No Yes Yes Yes
valve control Communication/ Protocol protocol is supported PROFIBUS DP protocol protocol is supported PROFINET IO protocol protocol is supported PROFIsafe protocol protocol is supported Modbus RTU protocol is supported EtherNet/IP protocol is supported OPC UA Server protocol is supported LLDP protocol is supported Address Resolution Protocol (ARP)	No Yes No No No No Yes Yes Yes
valve control Communication/ Protocol protocol is supported PROFIBUS DP protocol protocol is supported PROFINET IO protocol protocol is supported PROFIsafe protocol protocol is supported Modbus RTU protocol is supported EtherNet/IP protocol is supported OPC UA Server protocol is supported LLDP protocol is supported Address Resolution Protocol (ARP) protocol is supported SNMP	No Yes No No No No Yes Yes Yes Yes Yes
valve control Communication/ Protocol protocol is supported PROFIBUS DP protocol protocol is supported PROFINET IO protocol protocol is supported PROFIsafe protocol protocol is supported Modbus RTU protocol is supported EtherNet/IP protocol is supported OPC UA Server protocol is supported LLDP protocol is supported Address Resolution Protocol (ARP) protocol is supported SNMP protocol is supported HTTPS	No Yes No No No No Yes Yes Yes Yes Yes Yes
valve control Communication/ Protocol protocol is supported PROFIBUS DP protocol protocol is supported PROFINET IO protocol protocol is supported PROFIsafe protocol protocol is supported Modbus RTU protocol is supported EtherNet/IP protocol is supported OPC UA Server protocol is supported LLDP protocol is supported Address Resolution Protocol (ARP) protocol is supported SNMP protocol is supported HTTPS protocol is supported NTP	No Yes No No No No Yes Yes Yes Yes Yes Yes Yes Yes
valve control Communication/ Protocol protocol is supported PROFIBUS DP protocol protocol is supported PROFINET IO protocol protocol is supported PROFISafe protocol protocol is supported Modbus RTU protocol is supported EtherNet/IP protocol is supported OPC UA Server protocol is supported LLDP protocol is supported Address Resolution Protocol (ARP) protocol is supported SNMP protocol is supported HTTPS protocol is supported NTP protocol is supported Media Redundancy Protocol (MRP)	No Yes No No No No Yes
valve control Communication/ Protocol protocol is supported PROFIBUS DP protocol protocol is supported PROFINET IO protocol protocol is supported PROFISafe protocol protocol is supported Modbus RTU protocol is supported EtherNet/IP protocol is supported OPC UA Server protocol is supported LLDP protocol is supported Address Resolution Protocol (ARP) protocol is supported SNMP protocol is supported HTTPS protocol is supported NTP protocol is supported Media Redundancy Protocol (MRP) protocol is supported Device Level Ring (DLR)	No Yes No No No No Yes Yes Yes Yes Yes Yes Yes Yes
valve control Communication/ Protocol protocol is supported PROFIBUS DP protocol protocol is supported PROFINET IO protocol protocol is supported PROFISafe protocol protocol is supported Modbus RTU protocol is supported EtherNet/IP protocol is supported OPC UA Server protocol is supported LLDP protocol is supported Address Resolution Protocol (ARP) protocol is supported SNMP protocol is supported HTTPS protocol is supported NTP protocol is supported Media Redundancy Protocol (MRP) product function is supported Device Level Ring (DLR) number of interfaces	No Yes No No No No Yes Yes Yes Yes Yes Yes Yes Yos No No No
valve control Communication/ Protocol protocol is supported PROFIBUS DP protocol protocol is supported PROFINET IO protocol protocol is supported PROFISafe protocol protocol is supported Modbus RTU protocol is supported EtherNet/IP protocol is supported OPC UA Server protocol is supported LLDP protocol is supported Address Resolution Protocol (ARP) protocol is supported SNMP protocol is supported HTTPS protocol is supported NTP protocol is supported Media Redundancy Protocol (MRP) protocol is supported Device Level Ring (DLR)	No Yes No No No No Yes
valve control Communication/ Protocol protocol is supported PROFIBUS DP protocol protocol is supported PROFINET IO protocol protocol is supported PROFISATe protocol protocol is supported Modbus RTU protocol is supported EtherNet/IP protocol is supported OPC UA Server protocol is supported LLDP protocol is supported Address Resolution Protocol (ARP) protocol is supported SNMP protocol is supported HTTPS protocol is supported NTP protocol is supported Media Redundancy Protocol (MRP) product function is supported Device Level Ring (DLR) number of interfaces	No Yes No No No No Yes Yes Yes Yes Yes Yes Yes Yos No No No
valve control Communication/ Protocol protocol is supported PROFIBUS DP protocol protocol is supported PROFINET IO protocol protocol is supported PROFISafe protocol protocol is supported Modbus RTU protocol is supported EtherNet/IP protocol is supported OPC UA Server protocol is supported LLDP protocol is supported Address Resolution Protocol (ARP) protocol is supported SNMP protocol is supported HTTPS protocol is supported NTP protocol is supported Media Redundancy Protocol (MRP) product function is supported Device Level Ring (DLR) number of interfaces according to PROFINET	No Yes No No No No Yes Yes Yes Yes Yes Yes Yos No No No
valve control Communication/ Protocol protocol is supported PROFIBUS DP protocol protocol is supported PROFINET IO protocol protocol is supported PROFISafe protocol protocol is supported Modbus RTU protocol is supported EtherNet/IP protocol is supported OPC UA Server protocol is supported LLDP protocol is supported Address Resolution Protocol (ARP) protocol is supported SNMP protocol is supported HTTPS protocol is supported NTP protocol is supported Media Redundancy Protocol (MRP) product function is supported Device Level Ring (DLR) number of interfaces according to PROFIBUS	No Yes No No No No Yes Yes Yes Yes Yes Yes Yos No No No No
valve control Communication/ Protocol protocol is supported PROFIBUS DP protocol protocol is supported PROFINET IO protocol protocol is supported PROFISafe protocol protocol is supported Modbus RTU protocol is supported EtherNet/IP protocol is supported OPC UA Server protocol is supported LLDP protocol is supported Address Resolution Protocol (ARP) protocol is supported SNMP protocol is supported HTTPS protocol is supported Media Redundancy Protocol (MRP) protocol is supported Media Redundancy Protocol (MRP) product function is supported Device Level Ring (DLR) number of interfaces according to PROFINET according to PROFIBUS according to Ethernet/IP	No Yes No No No No Yes Yes Yes Yes Yes Yes Yos No No No No
valve control Communication/ Protocol protocol is supported PROFIBUS DP protocol protocol is supported PROFINET IO protocol protocol is supported PROFISafe protocol protocol is supported Modbus RTU protocol is supported EtherNet/IP protocol is supported OPC UA Server protocol is supported LLDP protocol is supported Address Resolution Protocol (ARP) protocol is supported SNMP protocol is supported HTTPS protocol is supported Media Redundancy Protocol (MRP) protocol is supported Device Level Ring (DLR) number of interfaces according to PROFINET according to PROFIBUS according to Ethernet/IP product function	No Yes No No No No Yes Yes Yes Yes Yes Yes Yos No No No No
valve control Communication/ Protocol protocol is supported PROFIBUS DP protocol protocol is supported PROFINET IO protocol protocol is supported PROFISafe protocol protocol is supported Modbus RTU protocol is supported EtherNet/IP protocol is supported OPC UA Server protocol is supported LLDP protocol is supported Address Resolution Protocol (ARP) protocol is supported SNMP protocol is supported HTTPS protocol is supported Media Redundancy Protocol (MRP) product function is supported Device Level Ring (DLR) number of interfaces according to PROFIBUS according to Ethernet/IP product function web server	No Yes No No No No Yes Yes Yes Yes Yes Yes No No No 1 0 0
valve control Communication/ Protocol protocol is supported PROFIBUS DP protocol protocol is supported PROFINET IO protocol protocol is supported PROFISafe protocol protocol is supported Modbus RTU protocol is supported EtherNet/IP protocol is supported OPC UA Server protocol is supported LLDP protocol is supported Address Resolution Protocol (ARP) protocol is supported SNMP protocol is supported HTTPS protocol is supported Media Redundancy Protocol (MRP) protocol is supported Media Redundancy Protocol (MRP) product function is supported Device Level Ring (DLR) number of interfaces according to PROFIBUS according to Ethernet/IP product function web server shared device at the Ethernet interface Autocrossover	No Yes No No No No Yes Yes Yes Yes Yes Yes Yes Yes No No No 1 0 0 0 Yes
valve control Communication/ Protocol protocol is supported PROFIBUS DP protocol protocol is supported PROFINET IO protocol protocol is supported PROFISafe protocol protocol is supported Modbus RTU protocol is supported EtherNet/IP protocol is supported OPC UA Server protocol is supported LLDP protocol is supported Address Resolution Protocol (ARP) protocol is supported SNMP protocol is supported HTTPS protocol is supported Media Redundancy Protocol (MRP) protocol is supported Media Redundancy Protocol (MRP) product function is supported Device Level Ring (DLR) number of interfaces according to PROFIBUS according to Ethernet/IP product function web server shared device at the Ethernet interface Autocrossover at the Ethernet interface Autonegotiation	No Yes No No No No Yes Yes Yes Yes Yes Yes No No No 1 0 0 0 Yes No Yes Yes Yes
valve control Communication/ Protocol protocol is supported PROFIBUS DP protocol protocol is supported PROFINET IO protocol protocol is supported PROFISafe protocol protocol is supported Modbus RTU protocol is supported EtherNet/IP protocol is supported OPC UA Server protocol is supported LLDP protocol is supported Address Resolution Protocol (ARP) protocol is supported SNMP protocol is supported HTTPS protocol is supported Media Redundancy Protocol (MRP) protocol is supported Media Redundancy Protocol (MRP) product function is supported Device Level Ring (DLR) number of interfaces according to PROFINET according to PROFIBUS according to Ethernet/IP product function web server shared device at the Ethernet interface Autocrossover at the Ethernet interface Autonegotiation at the Ethernet interface Autosensing	No Yes No No No No Yes Yes Yes Yes Yes Yes No No No 1 0 0 Yes No Yes Yes Yes Yes
valve control Communication/ Protocol protocol is supported PROFIBUS DP protocol protocol is supported PROFINET IO protocol protocol is supported PROFISafe protocol protocol is supported Modbus RTU protocol is supported EtherNet/IP protocol is supported OPC UA Server protocol is supported LLDP protocol is supported Address Resolution Protocol (ARP) protocol is supported SNMP protocol is supported HTTPS protocol is supported Media Redundancy Protocol (MRP) protocol is supported Media Redundancy Protocol (MRP) product function is supported Device Level Ring (DLR) number of interfaces according to PROFINET according to PROFIBUS according to Ethernet/IP product function web server shared device at the Ethernet interface Autocrossover at the Ethernet interface Autosensing Media Redundancy Protocol for Planned Duplication	No Yes No No No No Yes Yes Yes Yes Yes Yes No No No 1 0 0 0 Yes No Yes Yes Yes
valve control Communication/ Protocol protocol is supported PROFIBUS DP protocol protocol is supported PROFINET IO protocol protocol is supported PROFISafe protocol protocol is supported Modbus RTU protocol is supported EtherNet/IP protocol is supported OPC UA Server protocol is supported LLDP protocol is supported Address Resolution Protocol (ARP) protocol is supported SNMP protocol is supported HTTPS protocol is supported Media Redundancy Protocol (MRP) protocol is supported Media Redundancy Protocol (MRP) product function is supported Device Level Ring (DLR) number of interfaces according to PROFINET according to PROFIBUS according to Ethernet/IP product function web server shared device at the Ethernet interface Autocrossover at the Ethernet interface Autonegotiation at the Ethernet interface Autosensing	No Yes No No No No Yes Yes Yes Yes Yes Yes No No No 1 0 0 Yes No Yes Yes Yes Yes

supports PROFlenergy shutdown	Yes
transfer rate maximum	100 Mbit/s
PROFINET conformity class	В
identification & maintenance function	
 I&M0 - device-specific information 	Yes
 I&M1 - higher level designation/location designation 	Yes
I&M2 - installation date	Yes
• I&M3 - comment	Yes
type of electrical connection of the communication interface	1 x RJ45
Installation/ mounting/ dimensions	
mounting position	any
fastening method	screw and snap-on mounting
height	111 mm
width	45 mm
depth	124 mm
required spacing	
• top	40 mm
• bottom	40 mm
• left	0 mm
• right	0 mm
Connections/ Terminals	
product component removable terminal for auxiliary and	Yes
control circuit	
type of connectable conductor cross-sections	
• solid	1x (0.5 4.0 mm²), 2x (0.5 2.5 mm²)
 finely stranded with core end processing 	1x (0.5 2.5 mm²), 2x (0.5 1.5 mm²)
 for AWG cables solid 	1x (20 12), 2x (20 14)
for AWG cables stranded	1x (20 14), 2x (20 16)
tightening torque with screw-type terminals	0.8 1.2 N·m
tightening torque [lbf·in] with screw-type terminals	7 10.3 lbf·in
Ambient conditions	
installation altitude at height above sea level	
• 1 maximum	2 000 m
• 2 maximum	3 000 m; max. +50 °C (no protective separation)
	3 000 m; max. +50 °C (no protective separation) 4 000 m; max. +40 °C (no protective separation)
• 2 maximum	
2 maximum 3 maximum	
2 maximum 3 maximum ambient temperature	4 000 m; max. +40 °C (no protective separation)
2 maximum 3 maximum ambient temperature during operation	4 000 m; max. +40 °C (no protective separation)
2 maximum 3 maximum ambient temperature during operation during storage	4 000 m; max. +40 °C (no protective separation) -25 +60 °C -40 +80 °C
2 maximum 3 maximum ambient temperature during operation during storage during transport	4 000 m; max. +40 °C (no protective separation) -25 +60 °C -40 +80 °C -40 +80 °C 3K6 (no formation of ice, no condensation, relative humidity 10 95%), 3C3
2 maximum 3 maximum ambient temperature during operation during storage during transport environmental category during operation according to IEC 60721	4 000 m; max. +40 °C (no protective separation) -25 +60 °C -40 +80 °C -40 +80 °C 3K6 (no formation of ice, no condensation, relative humidity 10 95%), 3C3 (no salt mist), 3S2 (sand must not get into the devices), 3M6
2 maximum 3 maximum ambient temperature during operation during storage during transport environmental category	4 000 m; max. +40 °C (no protective separation) -25 +60 °C -40 +80 °C -40 +80 °C 3K6 (no formation of ice, no condensation, relative humidity 10 95%), 3C3 (no salt mist), 3S2 (sand must not get into the devices), 3M6 1K6 (no condensation, relative humidity 10 95%), 1C2 (no salt mist), 1S2
2 maximum 3 maximum ambient temperature • during operation • during storage • during transport environmental category • during operation according to IEC 60721 • during storage according to IEC 60721	4 000 m; max. +40 °C (no protective separation) -25 +60 °C -40 +80 °C -40 +80 °C 3K6 (no formation of ice, no condensation, relative humidity 10 95%), 3C3 (no salt mist), 3S2 (sand must not get into the devices), 3M6 1K6 (no condensation, relative humidity 10 95%), 1C2 (no salt mist), 1S2 (sand must not get into the devices), 1M4
2 maximum 3 maximum ambient temperature • during operation • during storage • during transport environmental category • during operation according to IEC 60721 • during storage according to IEC 60721 • during transport according to IEC 60721	4 000 m; max. +40 °C (no protective separation) -25 +60 °C -40 +80 °C -40 +80 °C 3K6 (no formation of ice, no condensation, relative humidity 10 95%), 3C3 (no salt mist), 3S2 (sand must not get into the devices), 3M6 1K6 (no condensation, relative humidity 10 95%), 1C2 (no salt mist), 1S2
2 maximum 3 maximum ambient temperature during operation during storage during transport environmental category during operation according to IEC 60721 during storage according to IEC 60721 during transport according to IEC 60721 relative humidity	4 000 m; max. +40 °C (no protective separation) -25 +60 °C -40 +80 °C -40 +80 °C 3K6 (no formation of ice, no condensation, relative humidity 10 95%), 3C3 (no salt mist), 3S2 (sand must not get into the devices), 3M6 1K6 (no condensation, relative humidity 10 95%), 1C2 (no salt mist), 1S2 (sand must not get into the devices), 1M4
2 maximum 3 maximum ambient temperature during operation during storage during transport environmental category during operation according to IEC 60721 during storage according to IEC 60721 during transport according to IEC 60721 relative humidity during operation	4 000 m; max. +40 °C (no protective separation) -25 +60 °C -40 +80 °C -40 +80 °C 3K6 (no formation of ice, no condensation, relative humidity 10 95%), 3C3 (no salt mist), 3S2 (sand must not get into the devices), 3M6 1K6 (no condensation, relative humidity 10 95%), 1C2 (no salt mist), 1S2 (sand must not get into the devices), 1M4 2K2, 2C1, 2S1, 2M2
2 maximum 3 maximum ambient temperature during operation during storage during transport environmental category during operation according to IEC 60721 during storage according to IEC 60721 during transport according to IEC 60721 relative humidity during operation contact rating of auxiliary contacts according to UL	4 000 m; max. +40 °C (no protective separation) -25 +60 °C -40 +80 °C -40 +80 °C 3K6 (no formation of ice, no condensation, relative humidity 10 95%), 3C3 (no salt mist), 3S2 (sand must not get into the devices), 3M6 1K6 (no condensation, relative humidity 10 95%), 1C2 (no salt mist), 1S2 (sand must not get into the devices), 1M4 2K2, 2C1, 2S1, 2M2 5 95 %
2 maximum 3 maximum ambient temperature during operation during storage during transport environmental category during operation according to IEC 60721 during storage according to IEC 60721 during transport according to IEC 60721 during transport according to IEC 60721 relative humidity during operation contact rating of auxiliary contacts according to UL Short-circuit protection	4 000 m; max. +40 °C (no protective separation) -25 +60 °C -40 +80 °C -40 +80 °C 3K6 (no formation of ice, no condensation, relative humidity 10 95%), 3C3 (no salt mist), 3S2 (sand must not get into the devices), 3M6 1K6 (no condensation, relative humidity 10 95%), 1C2 (no salt mist), 1S2 (sand must not get into the devices), 1M4 2K2, 2C1, 2S1, 2M2 5 95 % B300 / R300
2 maximum 3 maximum ambient temperature during operation during storage during transport environmental category during operation according to IEC 60721 during storage according to IEC 60721 during transport according to IEC 60721 relative humidity during operation contact rating of auxiliary contacts according to UL	4 000 m; max. +40 °C (no protective separation) -25 +60 °C -40 +80 °C -40 +80 °C 3K6 (no formation of ice, no condensation, relative humidity 10 95%), 3C3 (no salt mist), 3S2 (sand must not get into the devices), 3M6 1K6 (no condensation, relative humidity 10 95%), 1C2 (no salt mist), 1S2 (sand must not get into the devices), 1M4 2K2, 2C1, 2S1, 2M2 5 95 %
2 maximum 3 maximum ambient temperature during operation during storage during transport environmental category during operation according to IEC 60721 during storage according to IEC 60721 during transport according to IEC 60721 during transport according to IEC 60721 relative humidity during operation contact rating of auxiliary contacts according to UL Short-circuit protection	4 000 m; max. +40 °C (no protective separation) -25 +60 °C -40 +80 °C -40 +80 °C 3K6 (no formation of ice, no condensation, relative humidity 10 95%), 3C3 (no salt mist), 3S2 (sand must not get into the devices), 3M6 1K6 (no condensation, relative humidity 10 95%), 1C2 (no salt mist), 1S2 (sand must not get into the devices), 1M4 2K2, 2C1, 2S1, 2M2 5 95 % B300 / R300
2 maximum 3 maximum ambient temperature during operation during storage during transport environmental category during operation according to IEC 60721 during storage according to IEC 60721 during transport according to IEC 60721 during transport according to IEC 60721 relative humidity during operation contact rating of auxiliary contacts according to UL Short-circuit protection design of short-circuit protection per output	4 000 m; max. +40 °C (no protective separation) -25 +60 °C -40 +80 °C -40 +80 °C 3K6 (no formation of ice, no condensation, relative humidity 10 95%), 3C3 (no salt mist), 3S2 (sand must not get into the devices), 3M6 1K6 (no condensation, relative humidity 10 95%), 1C2 (no salt mist), 1S2 (sand must not get into the devices), 1M4 2K2, 2C1, 2S1, 2M2 5 95 % B300 / R300
2 maximum 3 maximum ambient temperature during operation during storage during transport environmental category during operation according to IEC 60721 during storage according to IEC 60721 during transport according to IEC 60721 during transport according to IEC 60721 relative humidity during operation contact rating of auxiliary contacts according to UL Short-circuit protection design of short-circuit protection per output Safety related data	4 000 m; max. +40 °C (no protective separation) -25 +60 °C -40 +80 °C -40 +80 °C 3K6 (no formation of ice, no condensation, relative humidity 10 95%), 3C3 (no salt mist), 3S2 (sand must not get into the devices), 3M6 1K6 (no condensation, relative humidity 10 95%), 1C2 (no salt mist), 1S2 (sand must not get into the devices), 1M4 2K2, 2C1, 2S1, 2M2 5 95 % B300 / R300 Fuse links: gG 6 A, quick-response 10 A (IEC 60947-5-1), miniature circuit-breaker C char.: 1.6 A (IEC 60947-5-1) or 6 A (I_K < 500 A)
2 maximum 3 maximum ambient temperature • during operation • during storage • during transport environmental category • during operation according to IEC 60721 • during storage according to IEC 60721 • during transport according to IEC 60721 relative humidity • during operation contact rating of auxiliary contacts according to UL Short-circuit protection design of short-circuit protection per output Safety related data touch protection against electrical shock	4 000 m; max. +40 °C (no protective separation) -25 +60 °C -40 +80 °C -40 +80 °C 3K6 (no formation of ice, no condensation, relative humidity 10 95%), 3C3 (no salt mist), 3S2 (sand must not get into the devices), 3M6 1K6 (no condensation, relative humidity 10 95%), 1C2 (no salt mist), 1S2 (sand must not get into the devices), 1M4 2K2, 2C1, 2S1, 2M2 5 95 % B300 / R300 Fuse links: gG 6 A, quick-response 10 A (IEC 60947-5-1), miniature circuit-breaker C char.: 1.6 A (IEC 60947-5-1) or 6 A (I_K < 500 A)
2 maximum 3 maximum ambient temperature during operation during storage during transport environmental category during operation according to IEC 60721 during storage according to IEC 60721 during transport according to IEC 60721 during transport according to IEC 60721 relative humidity during operation contact rating of auxiliary contacts according to UL Short-circuit protection design of short-circuit protection per output Safety related data touch protection against electrical shock Galvanic isolation	4 000 m; max. +40 °C (no protective separation) -25 +60 °C -40 +80 °C -40 +80 °C 3K6 (no formation of ice, no condensation, relative humidity 10 95%), 3C3 (no salt mist), 3S2 (sand must not get into the devices), 3M6 1K6 (no condensation, relative humidity 10 95%), 1C2 (no salt mist), 1S2 (sand must not get into the devices), 1M4 2K2, 2C1, 2S1, 2M2 5 95 % B300 / R300 Fuse links: gG 6 A, quick-response 10 A (IEC 60947-5-1), miniature circuit-breaker C char.: 1.6 A (IEC 60947-5-1) or 6 A (I_K < 500 A) finger-safe All circuits with protective separation (double creepage paths and clearances), the information in the "Protective Separation" test report, No. A0258, must be
2 maximum 3 maximum ambient temperature • during operation • during storage • during transport environmental category • during operation according to IEC 60721 • during storage according to IEC 60721 • during transport according to IEC 60721 • during transport according to IEC 60721 relative humidity • during operation contact rating of auxiliary contacts according to UL Short-circuit protection design of short-circuit protection per output Safety related data touch protection against electrical shock Galvanic isolation (electrically) protective separation according to IEC 60947-1	4 000 m; max. +40 °C (no protective separation) -25 +60 °C -40 +80 °C -40 +80 °C 3K6 (no formation of ice, no condensation, relative humidity 10 95%), 3C3 (no salt mist), 3S2 (sand must not get into the devices), 3M6 1K6 (no condensation, relative humidity 10 95%), 1C2 (no salt mist), 1S2 (sand must not get into the devices), 1M4 2K2, 2C1, 2S1, 2M2 5 95 % B300 / R300 Fuse links: gG 6 A, quick-response 10 A (IEC 60947-5-1), miniature circuit-breaker C char.: 1.6 A (IEC 60947-5-1) or 6 A (I_K < 500 A) finger-safe All circuits with protective separation (double creepage paths and clearances), the information in the "Protective Separation" test report, No. A0258, must be
2 maximum 3 maximum ambient temperature during operation during storage during transport environmental category during operation according to IEC 60721 during storage according to IEC 60721 during transport according to IEC 60721 during transport according to IEC 60721 relative humidity during operation contact rating of auxiliary contacts according to UL Short-circuit protection design of short-circuit protection per output Safety related data touch protection against electrical shock Galvanic isolation (electrically) protective separation according to IEC 60947-1 Control circuit/ Control	4 000 m; max. +40 °C (no protective separation) -25 +60 °C -40 +80 °C -40 +80 °C 3K6 (no formation of ice, no condensation, relative humidity 10 95%), 3C3 (no salt mist), 3S2 (sand must not get into the devices), 3M6 1K6 (no condensation, relative humidity 10 95%), 1C2 (no salt mist), 1S2 (sand must not get into the devices), 1M4 2K2, 2C1, 2S1, 2M2 5 95 % B300 / R300 Fuse links: gG 6 A, quick-response 10 A (IEC 60947-5-1), miniature circuit-breaker C char.: 1.6 A (IEC 60947-5-1) or 6 A (I_K < 500 A) finger-safe All circuits with protective separation (double creepage paths and clearances), the information in the "Protective Separation" test report, No. A0258, must be observed (link see further information)
2 maximum 3 maximum ambient temperature during operation during storage during transport environmental category during storage according to IEC 60721 during storage according to IEC 60721 during transport according to IEC 60721 during transport according to IEC 60721 relative humidity during operation contact rating of auxiliary contacts according to UL Short-circuit protection design of short-circuit protection per output Safety related data touch protection against electrical shock Galvanic isolation (electrically) protective separation according to IEC 60947-1 Control circuit/ Control product function soft starter control	4 000 m; max. +40 °C (no protective separation) -25 +60 °C -40 +80 °C -40 +80 °C 3K6 (no formation of ice, no condensation, relative humidity 10 95%), 3C3 (no salt mist), 3S2 (sand must not get into the devices), 3M6 1K6 (no condensation, relative humidity 10 95%), 1C2 (no salt mist), 1S2 (sand must not get into the devices), 1M4 2K2, 2C1, 2S1, 2M2 5 95 % B300 / R300 Fuse links: gG 6 A, quick-response 10 A (IEC 60947-5-1), miniature circuit-breaker C char.: 1.6 A (IEC 60947-5-1) or 6 A (I_K < 500 A) finger-safe All circuits with protective separation (double creepage paths and clearances), the information in the "Protective Separation" test report, No. A0258, must be observed (link see further information)
2 maximum 3 maximum ambient temperature during operation during storage during transport environmental category during operation according to IEC 60721 during storage according to IEC 60721 during transport according to IEC 60721 during transport according to IEC 60721 relative humidity during operation contact rating of auxiliary contacts according to UL Short-circuit protection design of short-circuit protection per output Safety related data touch protection against electrical shock Galvanic isolation (electrically) protective separation according to IEC 60947-1 Control circuit/ Control product function soft starter control type of voltage of the control supply voltage	4 000 m; max. +40 °C (no protective separation) -25 +60 °C -40 +80 °C -40 +80 °C 3K6 (no formation of ice, no condensation, relative humidity 10 95%), 3C3 (no salt mist), 3S2 (sand must not get into the devices), 3M6 1K6 (no condensation, relative humidity 10 95%), 1C2 (no salt mist), 1S2 (sand must not get into the devices), 1M4 2K2, 2C1, 2S1, 2M2 5 95 % B300 / R300 Fuse links: gG 6 A, quick-response 10 A (IEC 60947-5-1), miniature circuit-breaker C char.: 1.6 A (IEC 60947-5-1) or 6 A (I_K < 500 A) finger-safe All circuits with protective separation (double creepage paths and clearances), the information in the "Protective Separation" test report, No. A0258, must be observed (link see further information)

at 60 Hz rated value	110 240 V
control supply voltage frequency	
1 rated value	50 Hz
• 2 rated value	60 Hz
relative symmetrical tolerance of the control supply voltage frequency	5 %
control supply voltage at DC	
rated value	110 240 V
operating range factor control supply voltage rated value at DC	
• initial value	0.85
• full-scale value	1.1
operating range factor control supply voltage rated value at AC at 50 Hz	
• initial value	0.85
full-scale value	1.1
operating range factor control supply voltage rated value at AC at 60 Hz	
• initial value	0.85
• full-scale value	1.1
inrush current peak	
• at 240 V	5 A
duration of inrush current peak	
● at 240 V	1 ms
ertificates/ approvals	

Certificates/ approvals

General Product Approval

EMC



Confirmation









For use in hazardous locations

Declaration of Conformity









Explosion Protection Certificate



Declaration of Conformity

Test Certificates

Marine / Shipping



Type Test Certificates/Test Report

Special Test Certific-<u>ate</u>

Special Test Certificate





Marine / Shipping

other





Confirmation



Siemens has decided to exit the Russian market (see here).

https://press.siemens.com/global/en/pressrelease/siemens-wind-down-russian-business

Siemens is working on the renewal of the current EAC certificates.

Please contact your local Siemens office on the status of validity of the EAC certification if you intend to import or offer to supply these products to an EAC relevant market (other than the sanctioned EAEU member states Russia or Belarus).

Information on the packaging

https://support.industry.siemens.com/cs/ww/en/view/109813875

Information- and Downloadcenter (Catalogs, Brochures,...)

https://www.siemens.com/ic10

Industry Mall (Online ordering system)
https://mall.industry.siemens.com/mall/en/en/Catalog/product?mlfb=3UF7011-1AU00-2

Cax online generator

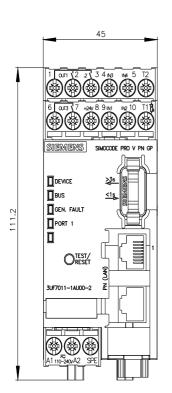
http://support.automation.siemens.com/WW/CAXorder/default.aspx?lang=en&mlfb=3UF7011-1AU00-2

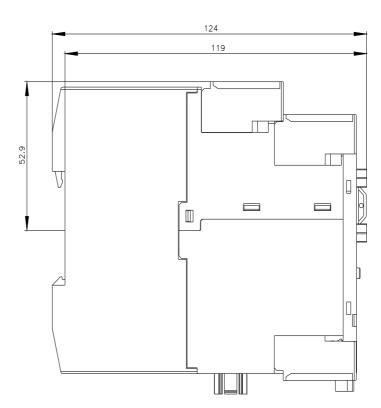
Service&Support (Manuals, Certificates, Characteristics, FAQs,...)

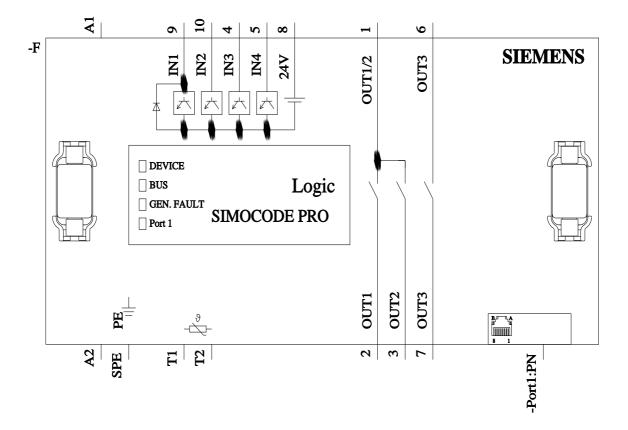
https://support.industry.siemens.com/cs/ww/en/ps/3UF7011-1AU00-2

Image database (product images, 2D dimension drawings, 3D models, device circuit diagrams, EPLAN macros, ...) http://www.automation.siemens.com/bilddb/cax_de.aspx?mlfb=3UF7011-1AU00-2&lang=en

Test report No. A0258, protective separation https://support.industry.siemens.com/cs/ww/en/view/109748152







last modified: 4/6/2023 🖸

Mouser Electronics

Authorized Distributor

Click to View Pricing, Inventory, Delivery & Lifecycle Information:

Siemens:

3UF70111AU002