SIEMENS

Data sheet 3TY7561-1KA00



Auxiliary switch block, for size 3...12 2nd auxiliary switch block left or right

product designation	Second auxiliary switch left / right
suitability for use	Contactor relay and power contactor
General technical data	
size of contactor	2 14
insulation voltage with degree of pollution 3 at AC rated value	690 V
surge voltage resistance rated value	6 kV
protection class IP on the front	IP20
mechanical service life (operating cycles) typical	10 000 000
Substance Prohibitance (Date)	07/01/2006
number of NC contacts for auxiliary contacts	
 instantaneous contact 	1
 lagging switching 	0
number of NO contacts for auxiliary contacts	
• instantaneous contact	1
leading contact	0
number of CO contacts of auxiliary contacts instantaneous contact	0
operational current at AC-15 at 690 V rated value	2.3 A
operational current of auxiliary contacts at AC-12	
• at 24 V	10 A
• at 230 V	10 A
operational current of auxiliary contacts at AC-14	
● at 125 V	10 A
operational current of auxiliary contacts at AC-12 maximum	10 A
operational current of auxiliary contacts at AC-15	
● at 24 V	10 A
● at 230 V	5.6 A
● at 400 V	3.6 A
operational current of auxiliary contacts at DC-12	
● at 24 V	10 A
• at 110 V	3.2 A
• at 220 V	0.9 A
operational current of auxiliary contacts at DC-13	
● at 24 V	10 A
• at 48 V	5 A
● at 60 V	5 A
• at 110 V	1.14 A
• at 125 V	0.98 A
• at 220 V	0.48 A
Ambient conditions	

ambient temperature	
during operation	-25 +55 °C
during storage	-55 +80 °C
Safety related data	
product function	
 positively driven operation according to IEC 60947-5-1 	Yes
Installation/ mounting/ dimensions	
fastening method	snap-on mounting
height	70 mm
width	12 mm
depth	51.5 mm
Connections/ Terminals	
type of electrical connection for auxiliary and control circuit	screw-type terminals
connectable conductor cross-section for auxiliary contacts	
solid or stranded	0.5 2.5 mm²
finely stranded with core end processing	0.5 2.5 mm²
type of connectable conductor cross-sections	
 for auxiliary contacts 	
— solid or stranded	2x (0,5 1,0 mm²), 2x (1,0 2,5 mm²)
 finely stranded with core end processing 	2x (0.5 1.0 mm²), 2x (0.75 2.5 mm²)
for AWG cables for auxiliary contacts	2x (18 12)
AWG number as coded connectable conductor cross section for auxiliary contacts	18 12
Approvals Cortificates	

Approvals Certificates

General Product Approval





Confirmation



<u>KC</u>



Declaration of Conformity

Test Certificates

othe





Special Test Certificate

Confirmation

Further information

Siemens has decided to exit the Russian market (see here).

https://press.siemens.com/global/en/pressrelease/siemens-wind-down-russian-business

Siemens is working on the renewal of the current EAC certificates.

Please contact your local Siemens office on the status of validity of the EAC certification if you intend to import or offer to supply these products to an EAC relevant market (other than the sanctioned EAEU member states Russia or Belarus).

Information on the packaging

https://support.industry.siemens.com/cs/ww/en/view/109813875

Information- and Downloadcenter (Catalogs, Brochures,...)

https://www.siemens.com/ic10

Industry Mall (Online ordering system)

https://mall.industry.siemens.com/mall/en/en/Catalog/product?mlfb=3TY7561-1KA00

Cax online generator

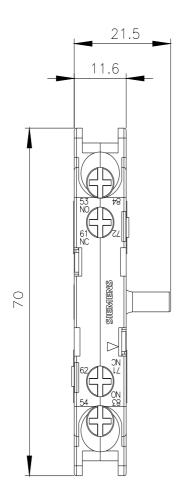
 $\underline{http://support.automation.siemens.com/WW/CAXorder/default.aspx?lang=en\&mlfb=3TY7561-1KA00}$

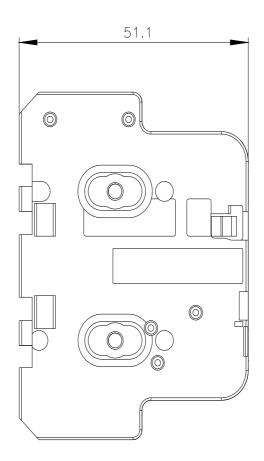
Service&Support (Manuals, Certificates, Characteristics, FAQs,...)

 $\underline{\text{https://support.industry.siemens.com/cs/ww/en/ps/3TY7561-1KA00}}$

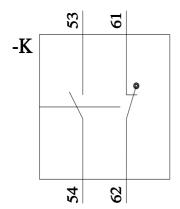
 $Image\ database\ (product\ images,\ 2D\ dimension\ drawings,\ 3D\ models,\ device\ circuit\ diagrams,\ EPLAN\ macros,\ ...)$

http://www.automation.siemens.com/bilddb/cax_de.aspx?mlfb=3TY7561-1KA00&lang=en

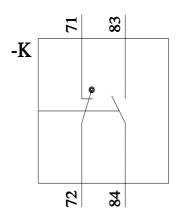




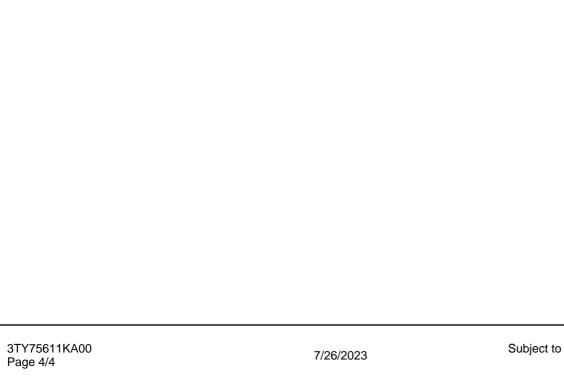
Links/Left



Rechts/Right



last modified: 12/23/2020 🖸



Mouser Electronics

Authorized Distributor

Click to View Pricing, Inventory, Delivery & Lifecycle Information:

Siemens:

3TY75611KA00