## SIEMENS

## Data sheet

## 3TC7414-0EB



Contactor, size 12, 1-pole, DC-3 and 5, 400 A Auxiliary switch 4 NO+4 NC 24 V DC DC operation DC operation

(min ex	
product designation	Contactor
product type designation	3TC
General technical data	
size of contactor	12
product extension	
<ul> <li>function module for communication</li> </ul>	No
auxiliary switch	No
insulation voltage rated value	1 500 V
surge voltage resistance rated value	8 kV
maximum permissible voltage for protective separation between coil and main contacts according to EN 60947-1	630 V
mechanical service life (operating cycles)	
<ul> <li>of contactor typical</li> </ul>	30 000 000
<ul> <li>of the contactor with added auxiliary switch block typical</li> </ul>	30 000 000
reference code according to IEC 81346-2	Q
Substance Prohibitance (Date)	03/01/2017
Ambient conditions	
ambient temperature	
<ul> <li>during operation</li> </ul>	-25 +55 °C
during storage	-50 +80 °C
relative humidity minimum	10 %
relative humidity at 55 °C according to IEC 60068-2-30 maximum	95 %
Main circuit	
number of poles	1
number of poles for main current circuit	1
number of NO contacts for main contacts	1
number of NC contacts for main contacts	0
type of voltage	DC
operational current	
<ul> <li>at 1 current path at DC-1</li> </ul>	
— at 24 V rated value	500 A
— at 110 V rated value	500 A
— at 220 V rated value	500 A
— at 440 V rated value	500 A
— at 600 V rated value	500 A
— at 750 V rated value	500 A
<ul> <li>at 1 current path at DC-3 at DC-5</li> </ul>	
— at 24 V rated value	400 A
— at 110 V rated value	400 A
— at 220 V rated value	400 A

— at 440 V rated value	400 A
— at 600 V rated value	400 A 400 A
— at 750 V rated value	400 A 400 A
	400 A
operating power • at DC-1	
- at 110 V rated value	55 kW
— at 220 V rated value	110 kW
— at 440 V rated value	220 kW
— at 750 V rated value	375 kW
• at DC-3 at DC-5	575 KVV
at DC-5 at DC-5     — at 110 V rated value	35 kW
— at 220 V rated value	70 kW
— at 440 V rated value	140 kW
— at 600 V rated value	200 kW
at 750 V rated value	250 kW
operating frequency	
• at DC-1 maximum	750 1/h
• at DC-3 maximum	500 1/h
• at DC-5 maximum	500 1/h
Control circuit/ Control	
type of voltage of the control supply voltage	DC
control supply voltage at DC	
rated value	24 V
operating range factor control supply voltage rated value of	
magnet coil at AC	0.0 4.0
• at 50 Hz	0.8 1.2
closing power of magnet coil at DC	46 W
holding power of magnet coil at DC	46 W
closing delay at DC	60 100 ms
opening delay at DC	20 35 ms
arcing time	40 70 ms
Auviliant aireuit	
Auxiliary circuit	4
number of NC contacts for auxiliary contacts	4
number of NC contacts for auxiliary contacts <ul> <li>instantaneous contact</li> </ul>	4
number of NC contacts for auxiliary contacts <ul> <li>instantaneous contact</li> </ul> <li>number of NO contacts for auxiliary contacts</li>	4 4
number of NC contacts for auxiliary contacts <ul> <li>instantaneous contact</li> </ul> <li>number of NO contacts for auxiliary contacts <ul> <li>instantaneous contact</li> </ul> </li>	4 4 4
number of NC contacts for auxiliary contacts       • instantaneous contact         number of NO contacts for auxiliary contacts       • instantaneous contact         number of CO contacts for auxiliary contacts	4 4 4 0
number of NC contacts for auxiliary contacts       • instantaneous contact         number of NO contacts for auxiliary contacts       • instantaneous contact         • instantaneous contact       • instantaneous contact         number of CO contacts for auxiliary contacts       • identification number and letter for switching elements	4 4 4 0 44
number of NC contacts for auxiliary contacts <ul> <li>instantaneous contact</li> </ul> number of NO contacts for auxiliary contacts <ul> <li>instantaneous contact</li> <li>instantaneous contact</li> <li>number of CO contacts for auxiliary contacts</li> <li>identification number and letter for switching elements</li> <li>operational current at AC-12 maximum</li> </ul>	4 4 4 0
number of NC contacts for auxiliary contacts         • instantaneous contact         number of NO contacts for auxiliary contacts         • instantaneous contact         number of CO contacts for auxiliary contacts         identification number and letter for switching elements         operational current at AC-12 maximum         operational current at AC-15	4 4 4 0 44 10 A
number of NC contacts for auxiliary contacts         • instantaneous contact         number of NO contacts for auxiliary contacts         • instantaneous contact         number of CO contacts for auxiliary contacts         identification number and letter for switching elements         operational current at AC-12 maximum         operational current at AC-15         • at 230 V rated value	4 4 4 0 44 10 A 5.6 A
number of NC contacts for auxiliary contacts         • instantaneous contact         number of NO contacts for auxiliary contacts         • instantaneous contact         number of CO contacts for auxiliary contacts         identification number and letter for switching elements         operational current at AC-12 maximum         operational current at AC-15         • at 230 V rated value         • at 400 V rated value	4 4 4 0 44 10 A 5.6 A 3.6 A
number of NC contacts for auxiliary contacts         • instantaneous contact         number of NO contacts for auxiliary contacts         • instantaneous contact         number of CO contacts for auxiliary contacts         identification number and letter for switching elements         operational current at AC-12 maximum         operational current at AC-15         • at 230 V rated value         • at 500 V rated value	4 4 4 0 44 10 A 5.6 A
number of NC contacts for auxiliary contacts         • instantaneous contact         number of NO contacts for auxiliary contacts         • instantaneous contact         number of CO contacts for auxiliary contacts         identification number and letter for switching elements         operational current at AC-12 maximum         operational current at AC-15         • at 230 V rated value         • at 500 V rated value         • at 500 V rated value	4 4 4 0 44 10 A 5.6 A 3.6 A 2.5 A
number of NC contacts for auxiliary contacts         • instantaneous contact         number of NO contacts for auxiliary contacts         • instantaneous contact         number of CO contacts for auxiliary contacts         identification number and letter for switching elements         operational current at AC-12 maximum         operational current at AC-15         • at 230 V rated value         • at 500 V rated value         • at 500 V rated value         • at 24 V rated value	4 4 4 0 44 10 A 5.6 A 3.6 A 2.5 A 10 A
number of NC contacts for auxiliary contacts         • instantaneous contact         number of NO contacts for auxiliary contacts         • instantaneous contact         number of CO contacts for auxiliary contacts         identification number and letter for switching elements         operational current at AC-12 maximum         operational current at AC-15         • at 230 V rated value         • at 500 V rated value         • at 24 V rated value         • at 48 V rated value	4 4 0 44 10 A 5.6 A 3.6 A 2.5 A 10 A
number of NC contacts for auxiliary contacts         • instantaneous contact         number of NO contacts for auxiliary contacts         • instantaneous contact         number of CO contacts for auxiliary contacts         identification number and letter for switching elements         operational current at AC-12 maximum         operational current at AC-15         • at 230 V rated value         • at 500 V rated value         • at 24 V rated value         • at 48 V rated value         • at 60 V rated value	4 4 4 0 44 10 A 5.6 A 3.6 A 2.5 A 10 A 10 A 10 A
number of NC contacts for auxiliary contacts         • instantaneous contact         number of NO contacts for auxiliary contacts         • instantaneous contact         number of CO contacts for auxiliary contacts         identification number and letter for switching elements         operational current at AC-12 maximum         operational current at AC-15         • at 230 V rated value         • at 500 V rated value         • at 24 V rated value         • at 48 V rated value         • at 60 V rated value         • at 110 V rated value	4 4 4 0 44 10 A 5.6 A 3.6 A 2.5 A 10 A 10 A 10 A 10 A 10 A 10 A 10 A
number of NC contacts for auxiliary contacts         • instantaneous contact         number of NO contacts for auxiliary contacts         • instantaneous contact         number of CO contacts for auxiliary contacts         identification number and letter for switching elements         operational current at AC-12 maximum         operational current at AC-15         • at 230 V rated value         • at 500 V rated value         • at 24 V rated value         • at 48 V rated value         • at 110 V rated value         • at 125 V rated value	4 4 4 0 44 10 A 5.6 A 3.6 A 2.5 A 10 A 10 A 10 A 10 A 2.5 A
number of NC contacts for auxiliary contacts         • instantaneous contact         number of NO contacts for auxiliary contacts         • instantaneous contact         number of CO contacts for auxiliary contacts         identification number and letter for switching elements         operational current at AC-12 maximum         operational current at AC-15         • at 230 V rated value         • at 500 V rated value         • at 24 V rated value         • at 48 V rated value         • at 110 V rated value         • at 220 V rated value	4 4 4 0 44 10 A 5.6 A 3.6 A 2.5 A 10 A 10 A 10 A 10 A 10 A 10 A 10 A 10 A 10 A
number of NC contacts for auxiliary contacts         • instantaneous contact         number of NO contacts for auxiliary contacts         • instantaneous contact         number of CO contacts for auxiliary contacts         identification number and letter for switching elements         operational current at AC-12 maximum         operational current at AC-15         • at 230 V rated value         • at 500 V rated value         • at 24 V rated value         • at 48 V rated value         • at 110 V rated value         • at 125 V rated value         • at 125 V rated value         • at 120 V rated value         • at 60 V rated value         • at 125 V rated value         • at 600 V rated value	4 4 4 0 44 10 A 5.6 A 3.6 A 2.5 A 10 A 10 A 10 A 10 A 2.5 A
number of NC contacts for auxiliary contacts         • instantaneous contact         number of NO contacts for auxiliary contacts         • instantaneous contact         number of CO contacts for auxiliary contacts         identification number and letter for switching elements         operational current at AC-12 maximum         operational current at AC-15         • at 230 V rated value         • at 500 V rated value         • at 24 V rated value         • at 48 V rated value         • at 10 V rated value         • at 220 V rated value         • at 220 V rated value         • at 600 V rated value         • at 600 V rated value         • at 600 V rated value         • at 220 V rated value         • at 600 V rated value         • at 600 V rated value         • at 600 V rated value         • at 220 V rated value         • at 600 V rated value         • at 600 V rated value         • at 600 V rated value	4 4 0 44 10 A 5.6 A 3.6 A 2.5 A 10 A
number of NC contacts for auxiliary contacts         • instantaneous contact         number of NO contacts for auxiliary contacts         • instantaneous contact         number of CO contacts for auxiliary contacts         identification number and letter for switching elements         operational current at AC-12 maximum         operational current at AC-15         • at 230 V rated value         • at 500 V rated value         • at 24 V rated value         • at 48 V rated value         • at 110 V rated value         • at 125 V rated value         • at 125 V rated value         • at 120 V rated value         • at 60 V rated value         • at 125 V rated value         • at 600 V rated value	4 4 4 0 44 10 A 5.6 A 3.6 A 2.5 A 10 A 10 A 10 A 10 A 10 A 10 A 10 A 10 A 10 A
number of NC contacts for auxiliary contacts         • instantaneous contact         number of NO contacts for auxiliary contacts         • instantaneous contact         number of CO contacts for auxiliary contacts         identification number and letter for switching elements         operational current at AC-12 maximum         operational current at AC-15         • at 230 V rated value         • at 500 V rated value         • at 24 V rated value         • at 48 V rated value         • at 10 V rated value         • at 220 V rated value         • at 220 V rated value         • at 600 V rated value         • at 600 V rated value         • at 600 V rated value         • at 220 V rated value         • at 600 V rated value         • at 600 V rated value         • at 600 V rated value         • at 220 V rated value         • at 600 V rated value         • at 600 V rated value         • at 600 V rated value	4 4 0 44 10 A 5.6 A 3.6 A 2.5 A 10 A
number of NC contacts for auxiliary contacts         • instantaneous contact         number of NO contacts for auxiliary contacts         • instantaneous contact         number of CO contacts for auxiliary contacts         identification number and letter for switching elements         operational current at AC-12 maximum         operational current at AC-15         • at 230 V rated value         • at 500 V rated value         • at 24 V rated value         • at 110 V rated value         • at 125 V rated value         • at 220 V rated value         • at 220 V rated value         • at 24 V rated value         • at 24 V rated value         • at 24 V rated value         • at 60 V rated value         • at 24 V rated value         • at 60 V rated value         • at 24 V rated value	4 4 4 0 44 10 A 5.6 A 3.6 A 2.5 A 10 A
number of NC contacts for auxiliary contacts         • instantaneous contact         number of NO contacts for auxiliary contacts         • instantaneous contact         number of CO contacts for auxiliary contacts         identification number and letter for switching elements         operational current at AC-12 maximum         operational current at AC-15         • at 230 V rated value         • at 500 V rated value         • at 42 V rated value         • at 48 V rated value         • at 110 V rated value         • at 220 V rated value         • at 220 V rated value         • at 24 V rated value </td <td>4 4 4 0 44 10 A 5.6 A 3.6 A 2.5 A 10 A</td>	4 4 4 0 44 10 A 5.6 A 3.6 A 2.5 A 10 A
number of NC contacts for auxiliary contacts         • instantaneous contact         number of NO contacts for auxiliary contacts         • instantaneous contact         number of CO contacts for auxiliary contacts         identification number and letter for switching elements         operational current at AC-12 maximum         operational current at AC-15         • at 230 V rated value         • at 500 V rated value         • at 400 V rated value         • at 400 V rated value         • at 500 V rated value         • at 24 V rated value         • at 110 V rated value         • at 220 V rated value         • at 220 V rated value         • at 220 V rated value         • at 24 V rated value         • at 24 V rated value         • at 220 V rated value         • at 220 V rated value         • at 24 V rated value         • at 48 V rated value         • at 24 V rated value	4 4 4 0 44 10 A 5.6 A 3.6 A 2.5 A 10 A
number of NC contacts for auxiliary contacts         • instantaneous contact         number of NO contacts for auxiliary contacts         • instantaneous contact         number of CO contacts for auxiliary contacts         identification number and letter for switching elements         operational current at AC-12 maximum         operational current at AC-15         • at 230 V rated value         • at 500 V rated value         • at 48 V rated value         • at 110 V rated value         • at 125 V rated value         • at 220 V rated value         • at 125 V rated value         • at 220 V rated value         • at 125 V rated value         • at 220 V rated value         • at 125 V rated value         • at 220 V rated value         • at 220 V rated value         • at 220 V rated value         • at 24 V rated value         • at 25 V rated value         • at 24 V rated value         • at 24 V rated value         • at 600 V rated value         • at 48 V rated value <td>4 4 4 0 44 10 A 5.6 A 3.6 A 2.5 A 10 A</td>	4 4 4 0 44 10 A 5.6 A 3.6 A 2.5 A 10 A
number of NC contacts for auxiliary contacts         • instantaneous contact         number of NO contacts for auxiliary contacts         • instantaneous contact         number of CO contacts for auxiliary contacts         identification number and letter for switching elements         operational current at AC-12 maximum         operational current at AC-15         • at 230 V rated value         • at 500 V rated value         • at 400 V rated value         • at 230 V rated value         • at 400 V rated value         • at 24 V rated value         • at 60 V rated value         • at 600 V rated value         • at 48 V rated value<	4 4 4 0 44 10 A 5.6 A 3.6 A 2.5 A 10 A
number of NC contacts for auxiliary contacts         • instantaneous contact         number of NO contacts for auxiliary contacts         • instantaneous contact         number of CO contacts for auxiliary contacts         identification number and letter for switching elements         operational current at AC-12 maximum         operational current at AC-15         • at 230 V rated value         • at 500 V rated value         • at 24 V rated value         • at 48 V rated value         • at 10 V rated value         • at 220 V rated value         • at 220 V rated value         • at 48 V rated value         • at 24 V rated value         • at 10 V rated value         • at 220 V rated value         • at 24 V rated value         • at 24 V rated value         • at 600 V rated value         • at 24 V rated value         • at 25 V rated value         • at 24 V rated value         • at 10 V rated value     <	4 4 4 0 44 10 A 5.6 A 3.6 A 2.5 A 10 A
number of NC contacts for auxiliary contacts         • instantaneous contact         number of NO contacts for auxiliary contacts         • instantaneous contact         number of CO contacts for auxiliary contacts         identification number and letter for switching elements         operational current at AC-12 maximum         operational current at AC-15         • at 230 V rated value         • at 500 V rated value         • at 24 V rated value         • at 48 V rated value         • at 10 V rated value         • at 220 V rated value         • at 220 V rated value         • at 48 V rated value         • at 24 V rated value         • at 600 V rated value         • at 220 V rated value         • at 600 V rated value         • at 600 V rated value         • at 220 V rated value         • at 220 V rated value         • at 24 V rated value         • at 25 V rated value         • at 20 V rated value         • at 20 V rated value         • at 220 V rated value         • at 220 V rated value         • at 125 V rated value         • at 125 V rated value         • at 125 V rated value         • at 220 V rated value         • at 220 V rated value	4 4 4 0 44 10 A 5.6 A 3.6 A 2.5 A 10 A

<ul> <li>for short-circuit protection of the main circuit</li> </ul>	
<ul> <li>— with type of coordination 1 required</li> </ul>	2 x 3NE1330-4D (315 A) parallel (750 V, 12 kA)
<ul> <li>— with type of assignment 2 required</li> </ul>	2 x 3NE1330-4D (315 A) parallel (750 V, 12 kA)
<ul> <li>for short-circuit protection of the auxiliary switch required</li> </ul>	gG: 16 A (500 V, 1 kA)
Installation/ mounting/ dimensions	
mounting position	+/-22,5° rotation possible on vertical mounting surface; can be tilted forward and backward by +/- 22.5° on vertical mounting surface; standing, on horizontal mounting surface
fastening method	screw fixing
<ul> <li>side-by-side mounting</li> </ul>	Yes
height	360 mm
width	78 mm
depth	276 mm
required spacing	
<ul> <li>with side-by-side mounting</li> </ul>	
— forwards	20 mm
— backwards	0 mm
— upwards	25 mm
— downwards	10 mm
— at the side	10 mm
<ul> <li>for grounded parts</li> </ul>	
— forwards	50 mm
— backwards	0 mm
— upwards	25 mm
— at the side	10 mm
— downwards	10 mm
<ul> <li>for live parts</li> </ul>	
— forwards	50 mm
— backwards	0 mm
— upwards	25 mm
— downwards	10 mm
— at the side	10 mm
Connections/ Terminals	
type of electrical connection	screw-type terminals
<ul> <li>for main current circuit</li> </ul>	screw-type terminals
<ul> <li>for auxiliary and control circuit</li> </ul>	screw-type terminals
type of connectable conductor cross-sections	
<ul> <li>for auxiliary contacts</li> </ul>	
— solid or stranded	2x (1 2.5 mm²)
<ul> <li>finely stranded with core end processing</li> </ul>	2x (0.75 1.5 mm²)
Safety related data	
product function mirror contact according to IEC 60947-4-1	Yes
protection class IP on the front according to IEC 60529	IP00
Certificates/ approvals	
General Product Approval	Functional Safety/Safety of Machinery Declaration of Con- formity
	Type Examination Cer-       Type Examination Cer-         tificate       tificate         Get Conf.
Declaration of Con- formity Test Certificates	other Dangerous Good
UK Miscellaneous Type Test Ce ates/Test Re	

Further information

Subject to change without notice © Copyright Siemens Siemens has decided to exit the Russian market (see here).

https://press.siemens.com/global/en/pressrelease/siemens-wind-down-russian-business

Siemens is working on the renewal of the current EAC certificates.

Please contact your local Siemens office on the status of validity of the EAC certification if you intend to import or offer to supply these products to an EAC relevant market (other than the sanctioned EAEU member states Russia or Belarus).

Information on the packaging

https://support.industry.siemens.com/cs/ww/en/view/109813875

Information- and Downloadcenter (Catalogs, Brochures,...)

https://www.siemens.com/ic10

Industry Mall (Online ordering system) https://mall.industry.siemens.com/mall/en/en/Catalog/product?mlfb=3TC7414-0EB

Cax online generator

http://support.automation.siemens.com/WW/CAXorder/default.aspx?lang=en&mlfb=3TC7414-0EB

Service&Support (Manuals, Certificates, Characteristics, FAQs,...)

https://support.industry.siemens.com/cs/ww/en/ps/3TC7414-0EB

Image database (product images, 2D dimension drawings, 3D models, device circuit diagrams, EPLAN macros, ...)

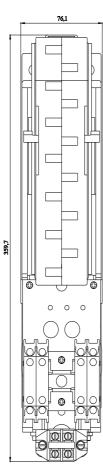
http://www.automation.siemens.com/bilddb/cax\_de.aspx?mlfb=3TC7414-0EB&lang=en

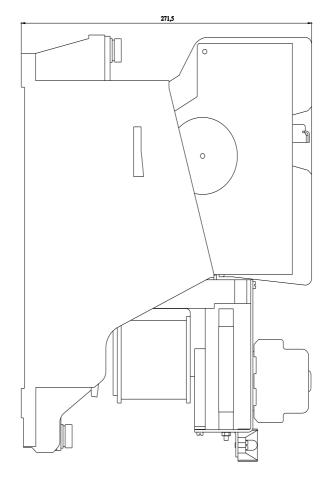
Characteristic: Tripping characteristics, I<sup>2</sup>t, Let-through current

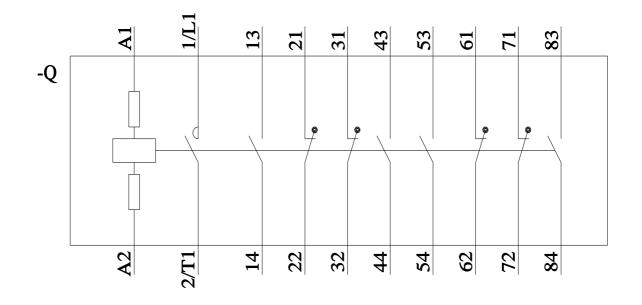
https://support.industry.siemens.com/cs/ww/en/ps/3TC7414-0EB/char

Further characteristics (e.g. electrical endurance, switching frequency)

http://www.automation.siemens.com/bilddb/index.aspx?view=Search&mlfb=3TC7414-0EB&objecttype=14&gridview=view1







last modified:

2/13/2023 🖸

## **Mouser Electronics**

Authorized Distributor

Click to View Pricing, Inventory, Delivery & Lifecycle Information:

Siemens: 3TC74140EB