SIEMENS

Data sheet

product brand name

3SU1853-3NB00-1AA1

two-hand operation console for command devices, 22 mm, round, enclosure material metal, enclosure top part gray, 3 control points metal, standard equipment: 2 mushroom pushbuttons black 40 mm, 2x1NO+1NC, screw terminal, 1 EMERGENCY STOP red, 40 mm, 2 NC, screw terminal



product brand name	SINIUS ACT	
product designation	Two-hand operation console	
product type designation	3SU1	
manufacturer's article number		
of supplied contact module	R2 = 3SU1400-1AA10-1BA0 / L2 = 3SU1400-1AA10-1BA0 / M1 = 3SU1400-1AA10-1CA0 / R1 = 3SU1400-1AA10-1CA0 / L1 = 3SU1400-1AA10-1CA0 / M3 = 3SU1400-1AA10-1CA0	
 of supplied contact module at the command point A 1 	3SU1400-1AA10-1CA0	
 of supplied contact module at the command point A 3 	3SU1400-1AA10-1BA0	
 of supplied contact module at the command point B 1 	3SU1400-1AA10-1CA0	
 of supplied contact module at the command point B 3 	3SU1400-1AA10-1CA0	
 of supplied contact module at the command point C 1 	3SU1400-1AA10-1CA0	
 of supplied contact module at the command point C 3 	3SU1400-1AA10-1BA0	
 of the supplied holder at the command point A 	3SU1550-0AA10-0AA0	
 of the supplied holder at the command point B 	3SU1550-0AA10-0AA0	
 of the supplied holder at the command point C 	3SU1550-0AA10-0AA0	
 of the supplied actuator at the command point A 	3SU1050-1BD10-0AA0	
 of the supplied actuator at the command point B 	3SU1050-1HB20-0AA0	
 of the supplied actuator at the command point C 	3SU1050-1BD10-0AA0	
 of supplied empty enclosure 	3SU1853-3AA00-0AA1	
 of the supplied accessories at the command point B 	3SU1900-0BB31-0AT0	
Enclosure		
design of the housing	Two-hand operating console with standard components	
material of the enclosure	metal	
number of command points	3	
color of the enclosure top part	grey	
delivery state		
• as a kit	No	
 pre-wired on strip terminal 	No	
fastening method of the enclosure	Horizontal	
Actuator		
design of the actuating element	A = mushroom pushbutton / B = EMERGENCY STOP mushroom pushbutton / C = mushroom pushbutton	
principle of operation of the actuating element	A = momentary contact / B = latching / C = momentary contact	
product feature		
lockout	No	
staggered switching	No	
color of the actuating element	A = black / B = red / C = black	
material of the actuating element	metal	
shape of the actuating element	round	
number of contact modules	6	

SIRIUS ACT

type of unlocking device	A = none / B = rotate to unlock / C = none		
Front ring	A - Holle / B - Totate to utiliock / C - Holle		
	Yes		
product component front ring			
material of the front ring	metal		
color of the front ring Holder	silver		
material of the holder	Motol		
General technical data	Metal		
product function	Voc		
positive opening FMERCENCY OFF function	Yes		
EMERGENCY OFF function EMERGENCY STOP function	Yes		
	Yes		
product component stand/pedestal	No IP66		
protection class IP			
degree of protection NEMA rating	1, 2, 3, 3R, 4, 4X, 12, 13		
shock resistance according to IEC 60068-2-27	sinusoidal half-wave 15g / 11 ms		
vibration resistance according to IEC 60068-2-6	10 500 Hz: 5g S		
reference code according to IEC 81346-2 continuous current of the C characteristic MCB	10 A; for a short-circuit current smaller than 400 A		
	10 A, for a short-circuit current smaller than 400 A		
continuous current of the quick DIAZED fuse link continuous current of the DIAZED fuse link gG	10 A		
Substance Prohibitance (Date)	10/A 10/01/2014		
Auxiliary circuit	10/01/2014		
	Cilvar alloy		
design of the contact of auxiliary contacts	Silver alloy 4		
number of NC contacts for auxiliary contacts number of NO contacts for auxiliary contacts	2		
Connections/ Terminals	2		
	Cable routing at the rear 2 v M25		
type of electrical connection on enclosure Safety related data	Cable routing at the rear 2 x M25		
	400,000		
B10 value with high demand rate according to SN 31920	100 000		
proportion of dangerous failures	20.0/		
with low demand rate according to SN 31920 with high demand rate according to SN 31920	20 %		
with high demand rate according to SN 31920 failure rate ICITI with law demand rate according to SN 31920	20 % 100 FIT		
failure rate [FIT] with low demand rate according to SN 31920	100 F11		
Ambient conditions			
ambient temperature	05 +70 %0		
during operation	-25 +70 °C		
during storage	-40 +80 °C		
environmental category during operation according to IEC 60721	3M6, 3S2, 3B2, 3C3, 3K6 (with relative air humidity of 10 95%, no condensation in operation permitted for all devices behind front panel)		
Installation/ mounting/ dimensions			
fastening method of modules and accessories	Front plate mounting		
height	185.6 mm		
width	492.4 mm		
depth	159.5 mm		
Accessories			
number of backing plates	1		
marking of backing plate	EMERGENCY-STOP		
color of backing plate	Yellow		
Certificates/ approvals			
		Declaration of Con-	
General Product Approval		formity	



Confirmation









Declaration of Conformity

Test Certificates

Marine / Shipping



Special Test Certificate

Type Test Certificates/Test Report







Marine / Shipping

other

Environment



Confirmation

Environmental Confirmations

Further information

Siemens has decided to exit the Russian market (see here).

https://press.siemens.com/global/en/pressrelease/siemens-wind-down-russian-business

Siemens is working on the renewal of the current EAC certificates.

Please contact your local Siemens office on the status of validity of the EAC certification if you intend to import or offer to supply these products to an EAC relevant market (other than the sanctioned EAEU member states Russia or Belarus).

Information on the packaging

https://support.industry.siemens.com/cs/ww/en/view/109813875

Information- and Downloadcenter (Catalogs, Brochures,...)

https://www.siemens.com/ic10

Industry Mall (Online ordering system)

https://mall.industry.siemens.com/mall/en/en/Catalog/product?mlfb=3SU1853-3NB00-1AA1

Cax online generator

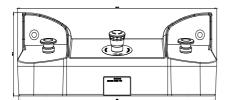
http://support.automation.siemens.com/WW/CAXorder/default.aspx?lang=en&mlfb=3SU1853-3NB00-1AA1

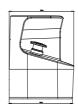
Service&Support (Manuals, Certificates, Characteristics, FAQs,...)

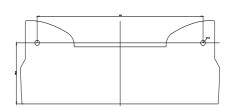
https://support.industry.siemens.com/cs/ww/en/ps/3SU1853-3NB00-1AA1

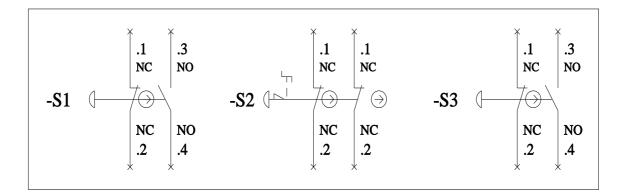
Image database (product images, 2D dimension drawings, 3D models, device circuit diagrams, EPLAN macros, ...)

http://www.automation.siemens.com/bilddb/cax_de.aspx?mlfb=3SU1853-3NB00-1AA1&lang=en









last modified: 1/26/2022 🖸

Mouser Electronics

Authorized Distributor

Click to View Pricing, Inventory, Delivery & Lifecycle Information:

Siemens:

3SU18533NB001AA1