SIEMENS

Data sheet

3SU1851-0NB10-4GC2



AS-Interface enclosure for command devices 22 mm, round, Enclosure material metal, Enclosure top part yellow, with protective collar, 1 control point metal, A=EMERGENCY STOP mushroom pushbutton red, 40 mm, rotate-to-unlatch, 1 NC, 1 NC, spring-type terminal, floor mounting, AS-i shaped cable Direct entry top/right

product brand name	SIRIUS ACT
product designation	Enclosures
product type designation	3SU1
equipment of commanding and signaling device	A = EMERGENCY STOP mushroom pushbutton, 40 mm, with positive latching acc. to ISO 13850 and rotate-to-unlatch mechanism
manufacturer's article number	
 of supplied contact module 	A1 = 3SU1400-2AA10-3CA0, A2 = 3SU1400-2AA10-3CA0
 of supplied contact module at the command point A 1 	<u>3SU1400-2AA10-3CA0</u>
 of supplied contact module at the command point A 2 	<u>3SU1400-2AA10-3CA0</u>
 of supplied communication module 	AB = 3SU1400-2EA10-6AA0
 of the supplied holder 	A = 3SU1550-0AA10-0AA0
 of the supplied holder at the command point A 	<u>3SU1550-0AA10-0AA0</u>
 of the supplied actuator 	A = 3SU1050-1HB20-0AA0
 of the supplied actuator at the command point A 	<u>3SU1050-1HB20-0AA0</u>
 of supplied empty enclosure 	<u>3SU1851-0AA00-0AC2</u>
Enclosure	
design of the housing	with protective collar
shape of the enclosure front	Square
material of the enclosure	metal
number of command points	1
product component	
EMERGENCY STOP device	Yes
protective collar	No
color of the enclosure top part	yellow
delivery state	
• as a kit	No
 pre-wired on strip terminal 	No
fastening method of the enclosure	Vertical
Actuator	
design of the actuating element	EMERGENCY STOP mushroom pushbutton
suitability for use EMERGENCY OFF switch	Yes
product feature lockout	No
product extension optional light source	No
color of the actuating element	red
material of the actuating element	plastic
shape of the actuating element	round
number of contact modules	2
type of unlocking device	A = rotate-to-unlatch mechanism
Front ring	
product component front ring	No

design of the front ring	Standard
Holder	
material of the holder	Plastic
	T IdStic
Display	<u>^</u>
number of LED modules	0
General technical data	
product function	
 positive opening 	Yes
 EMERGENCY OFF function 	Yes
EMERGENCY STOP function	Yes
protection class IP	IP66, IP67, IP69(IP69K)
degree of protection NEMA rating	1, 2, 3, 3R, 4, 4X, 12, 13
shock resistance	
 according to IEC 60068-2-27 	sinusoidal half-wave 15g / 11 ms
vibration resistance	
 according to IEC 60068-2-6 	10 500 Hz: 5g
reference code according to IEC 81346-2	S
continuous current of the C characteristic MCB	10 A; for a short-circuit current smaller than 400 A
continuous current of the quick DIAZED fuse link	10 A
continuous current of the DIAZED fuse link gG	10 A
Substance Prohibitance (Date)	10/01/2014
operating voltage	
• at AC	
— at 50 Hz rated value	5 500 V
— at 60 Hz rated value	5 500 V
 at DC rated value 	5 500 V
cable entry type	Adapter ASI shaped cable (insulation displacement method) M20 cable entry
Communication/ Protocol	
design of the interface for communication	AS-i
design of the interface for communication Auxiliary circuit	AS-i
Auxiliary circuit	
Auxiliary circuit design of the contact of auxiliary contacts	Silver alloy
Auxiliary circuit design of the contact of auxiliary contacts number of NC contacts for auxiliary contacts	
Auxiliary circuit design of the contact of auxiliary contacts number of NC contacts for auxiliary contacts number of NO contacts for auxiliary contacts	Silver alloy 2
Auxiliary circuit design of the contact of auxiliary contacts number of NC contacts for auxiliary contacts number of NO contacts for auxiliary contacts Connections/ Terminals	Silver alloy 2 0
Auxiliary circuit design of the contact of auxiliary contacts number of NC contacts for auxiliary contacts number of NO contacts for auxiliary contacts Connections/ Terminals type of electrical connection of modules and accessories	Silver alloy 2 0 Spring-type terminal
Auxiliary circuit design of the contact of auxiliary contacts number of NC contacts for auxiliary contacts number of NO contacts for auxiliary contacts Connections/ Terminals type of electrical connection of modules and accessories type of electrical connection on enclosure	Silver alloy 2 0 Spring-type terminal Adapter ASI shaped cable (insulation displacement method)
Auxiliary circuit design of the contact of auxiliary contacts number of NC contacts for auxiliary contacts number of NO contacts for auxiliary contacts Connections/ Terminals type of electrical connection of modules and accessories type of electrical connection on enclosure tightening torque of the screws in the bracket	Silver alloy 2 0 Spring-type terminal Adapter ASI shaped cable (insulation displacement method) 1 1.2 N·m
Auxiliary circuit design of the contact of auxiliary contacts number of NC contacts for auxiliary contacts number of NO contacts for auxiliary contacts Connections/ Terminals type of electrical connection of modules and accessories type of electrical connection on enclosure tightening torque of the screws in the bracket tightening torque of fixing screws in the enclosure cover	Silver alloy 2 0 Spring-type terminal Adapter ASI shaped cable (insulation displacement method)
Auxiliary circuit design of the contact of auxiliary contacts number of NC contacts for auxiliary contacts number of NO contacts for auxiliary contacts Connections/ Terminals type of electrical connection of modules and accessories type of electrical connection on enclosure tightening torque of the screws in the bracket tightening torque of fixing screws in the enclosure cover Ambient conditions	Silver alloy 2 0 Spring-type terminal Adapter ASI shaped cable (insulation displacement method) 1 1.2 N·m
Auxiliary circuit design of the contact of auxiliary contacts number of NC contacts for auxiliary contacts number of NO contacts for auxiliary contacts Connections/ Terminals type of electrical connection of modules and accessories type of electrical connection on enclosure tightening torque of the screws in the bracket tightening torque of fixing screws in the enclosure cover Ambient conditions ambient temperature	Silver alloy 2 0 Spring-type terminal Adapter ASI shaped cable (insulation displacement method) 1 1.2 N·m 1.5 1.7 N·m
Auxiliary circuit design of the contact of auxiliary contacts number of NC contacts for auxiliary contacts number of NO contacts for auxiliary contacts Connections/ Terminals type of electrical connection of modules and accessories type of electrical connection on enclosure tightening torque of the screws in the bracket tightening torque of fixing screws in the enclosure cover Ambient conditions ambient temperature • during operation	Silver alloy 2 0 Spring-type terminal Adapter ASI shaped cable (insulation displacement method) 1 1.2 N·m 1.5 1.7 N·m -25 +70 °C
Auxiliary circuit design of the contact of auxiliary contacts number of NC contacts for auxiliary contacts number of NO contacts for auxiliary contacts Connections/ Terminals type of electrical connection of modules and accessories type of electrical connection on enclosure tightening torque of the screws in the bracket tightening torque of fixing screws in the enclosure cover Ambient conditions ambient temperature • during operation • during storage	Silver alloy 2 0 Spring-type terminal Adapter ASI shaped cable (insulation displacement method) 1 1.2 N·m 1.5 1.7 N·m -25 +70 °C -40 +80 °C
Auxiliary circuit design of the contact of auxiliary contacts number of NC contacts for auxiliary contacts number of NO contacts for auxiliary contacts Connections/ Terminals type of electrical connection of modules and accessories type of electrical connection on enclosure tightening torque of the screws in the bracket tightening torque of fixing screws in the enclosure cover Ambient conditions ambient temperature • during operation	Silver alloy 2 0 Spring-type terminal Adapter ASI shaped cable (insulation displacement method) 1 1.2 N·m 1.5 1.7 N·m -25 +70 °C
Auxiliary circuit design of the contact of auxiliary contacts number of NC contacts for auxiliary contacts number of NO contacts for auxiliary contacts Connections/ Terminals type of electrical connection of modules and accessories type of electrical connection on enclosure tightening torque of the screws in the bracket tightening torque of fixing screws in the enclosure cover Ambient conditions ambient temperature • during operation • during storage environmental category during operation according to IEC	Silver alloy 2 0 Spring-type terminal Adapter ASI shaped cable (insulation displacement method) 1 1.2 N·m 1.5 1.7 N·m -25 +70 °C -40 +80 °C 3M6, 3S2, 3B2, 3C3, 3K6 (with relative air humidity of 10 95%, no
Auxiliary circuit design of the contact of auxiliary contacts number of NC contacts for auxiliary contacts number of NO contacts for auxiliary contacts Connections/ Terminals type of electrical connection of modules and accessories type of electrical connection on enclosure tightening torque of the screws in the bracket tightening torque of fixing screws in the enclosure cover Ambient conditions ambient temperature • during operation • during storage environmental category during operation according to IEC 60721	Silver alloy 2 0 Spring-type terminal Adapter ASI shaped cable (insulation displacement method) 1 1.2 N·m 1.5 1.7 N·m -25 +70 °C -40 +80 °C 3M6, 3S2, 3B2, 3C3, 3K6 (with relative air humidity of 10 95%, no
Auxiliary circuit design of the contact of auxiliary contacts number of NC contacts for auxiliary contacts number of NO contacts for auxiliary contacts Connections/ Terminals type of electrical connection of modules and accessories type of electrical connection on enclosure tightening torque of the screws in the bracket tightening torque of fixing screws in the enclosure cover Ambient conditions ambient temperature • during operation • during storage environmental category during operation according to IEC 60721 Installation/ mounting/ dimensions	Silver alloy 2 0 Spring-type terminal Adapter ASI shaped cable (insulation displacement method) 1 1.2 N·m 1.5 1.7 N·m -25 +70 °C -40 +80 °C 3M6, 3S2, 3B2, 3C3, 3K6 (with relative air humidity of 10 95%, no condensation in operation permitted for all devices behind front panel)
Auxiliary circuit design of the contact of auxiliary contacts number of NC contacts for auxiliary contacts number of NO contacts for auxiliary contacts Connections/ Terminals type of electrical connection of modules and accessories type of electrical connection on enclosure tightening torque of the screws in the bracket tightening torque of fixing screws in the enclosure cover Ambient conditions ambient temperature • during operation • during storage environmental category during operation according to IEC 60721 Installation/ mounting/ dimensions fastening method of modules and accessories	Silver alloy 2 0 Spring-type terminal Adapter ASI shaped cable (insulation displacement method) 1 1.2 N·m 1.5 1.7 N·m -25 +70 °C -40 +80 °C 3M6, 3S2, 3B2, 3C3, 3K6 (with relative air humidity of 10 95%, no condensation in operation permitted for all devices behind front panel) Floor mounting
Auxiliary circuit design of the contact of auxiliary contacts number of NC contacts for auxiliary contacts number of NO contacts for auxiliary contacts Connections/ Terminals type of electrical connection of modules and accessories type of electrical connection on enclosure tightening torque of the screws in the bracket tightening torque of fixing screws in the enclosure cover Ambient conditions ambient temperature • during operation • during storage environmental category during operation according to IEC 60721 Installation/ mounting/ dimensions fastening method of modules and accessories height	Silver alloy 2 0 Spring-type terminal Adapter ASI shaped cable (insulation displacement method) 1 1.2 N·m 1.5 1.7 N·m -25 +70 °C -40 +80 °C 3M6, 3S2, 3B2, 3C3, 3K6 (with relative air humidity of 10 95%, no condensation in operation permitted for all devices behind front panel) Floor mounting 105.4 mm
Auxiliary circuit design of the contact of auxiliary contacts number of NC contacts for auxiliary contacts number of NO contacts for auxiliary contacts Connections/ Terminals type of electrical connection of modules and accessories type of electrical connection on enclosure tightening torque of the screws in the bracket tightening torque of fixing screws in the enclosure cover Ambient conditions ambient temperature • during operation • during storage environmental category during operation according to IEC 60721 Installation/ mounting/ dimensions fastening method of modules and accessories height width	Silver alloy 2 0 Spring-type terminal Adapter ASI shaped cable (insulation displacement method) 1 1.2 N·m 1.5 1.7 N·m -25 +70 °C -40 +80 °C 3M6, 3S2, 3B2, 3C3, 3K6 (with relative air humidity of 10 95%, no condensation in operation permitted for all devices behind front panel) Floor mounting 105.4 mm 85 mm
Auxiliary circuit design of the contact of auxiliary contacts number of NC contacts for auxiliary contacts number of NO contacts for auxiliary contacts Connections/ Terminals type of electrical connection of modules and accessories type of electrical connection on enclosure tightening torque of the screws in the bracket tightening torque of fixing screws in the enclosure cover Ambient conditions ambient temperature • during operation • during storage environmental category during operation according to IEC 60721 Installation/ mounting/ dimensions fastening method of modules and accessories height width depth	Silver alloy 2 0 Spring-type terminal Adapter ASI shaped cable (insulation displacement method) 1 1.2 N·m 1.5 1.7 N·m -25 +70 °C -40 +80 °C 3M6, 3S2, 3B2, 3C3, 3K6 (with relative air humidity of 10 95%, no condensation in operation permitted for all devices behind front panel) Floor mounting 105.4 mm 85 mm 112.5 mm
Auxiliary circuit design of the contact of auxiliary contacts number of NC contacts for auxiliary contacts number of NO contacts for auxiliary contacts Connections/ Terminals type of electrical connection of modules and accessories type of electrical connection on enclosure tightening torque of the screws in the bracket tightening torque of fixing screws in the enclosure cover Ambient conditions ambient temperature • during operation • during storage environmental category during operation according to IEC 60721 Installation/ mounting/ dimensions fastening method of modules and accessories height width depth shape of the installation opening	Silver alloy 2 0 Spring-type terminal Adapter ASI shaped cable (insulation displacement method) 1 1.2 N·m 1.5 1.7 N·m -25 +70 °C -40 +80 °C 3M6, 3S2, 3B2, 3C3, 3K6 (with relative air humidity of 10 95%, no condensation in operation permitted for all devices behind front panel) Floor mounting 105.4 mm 85 mm 112.5 mm
Auxiliary circuit design of the contact of auxiliary contacts number of NC contacts for auxiliary contacts number of NO contacts for auxiliary contacts Connections/ Terminals type of electrical connection of modules and accessories type of electrical connection on enclosure tightening torque of the screws in the bracket tightening torque of fixing screws in the enclosure cover Ambient conditions ambient temperature • during operation • during storage environmental category during operation according to IEC 60721 Installation/ mounting/ dimensions fastening method of modules and accessories height width depth shape of the installation opening Accessories	Silver alloy 2 0 Spring-type terminal Adapter ASI shaped cable (insulation displacement method) 1 1.2 N·m 1.5 1.7 N·m -25 +70 °C -40 +80 °C 3M6, 3S2, 3B2, 3C3, 3K6 (with relative air humidity of 10 95%, no condensation in operation permitted for all devices behind front panel) Floor mounting 105.4 mm 85 mm 112.5 mm round
Auxiliary circuit design of the contact of auxiliary contacts number of NC contacts for auxiliary contacts number of NO contacts for auxiliary contacts Connections/ Terminals type of electrical connection of modules and accessories type of electrical connection on enclosure tightening torque of the screws in the bracket tightening torque of fixing screws in the enclosure cover Ambient conditions ambient temperature • during operation • during storage environmental category during operation according to IEC 60721 Installation/ mounting/ dimensions fastening method of modules and accessories height width depth shape of the installation opening Accessories number of labels	Silver alloy 2 0 Spring-type terminal Adapter ASI shaped cable (insulation displacement method) 1 1.2 N·m 1.5 1.7 N·m -25 +70 °C -40 +80 °C 3M6, 3S2, 3B2, 3C3, 3K6 (with relative air humidity of 10 95%, no condensation in operation permitted for all devices behind front panel) Floor mounting 105.4 mm 85 mm 112.5 mm round 1
Auxiliary circuit design of the contact of auxiliary contacts number of NC contacts for auxiliary contacts number of NO contacts for auxiliary contacts Connections/ Terminals type of electrical connection of modules and accessories type of electrical connection on enclosure tightening torque of the screws in the bracket tightening torque of fixing screws in the enclosure cover Ambient conditions ambient temperature • during operation • during storage environmental category during operation according to IEC 60721 Installation/ mounting/ dimensions fastening method of modules and accessories height width depth shape of the installation opening Accessories number of labels marking of the name plate for command devices	Silver alloy 2 0 Spring-type terminal Adapter ASI shaped cable (insulation displacement method) 1 1.2 N·m 1.5 1.7 N·m -25 +70 °C -40 +80 °C 3M6, 3S2, 3B2, 3C3, 3K6 (with relative air humidity of 10 95%, no condensation in operation permitted for all devices behind front panel) Floor mounting 105.4 mm 85 mm 112.5 mm round 1 A = 1
Auxiliary circuit design of the contact of auxiliary contacts number of NC contacts for auxiliary contacts number of NO contacts for auxiliary contacts Connections/ Terminals type of electrical connection of modules and accessories type of electrical connection on enclosure tightening torque of the screws in the bracket tightening torque of fixing screws in the enclosure cover Ambient conditions ambient temperature • during operation • during storage environmental category during operation according to IEC 60721 Installation/ mounting/ dimensions fastening method of modules and accessories height width depth shape of the installation opening Accessories number of labels marking of the name plate for command devices number of inscription plates	Silver alloy 2 0 Spring-type terminal Adapter ASI shaped cable (insulation displacement method) 1 1.2 N·m 1.5 1.7 N·m -25 +70 °C -40 +80 °C 3M6, 3S2, 3B2, 3C3, 3K6 (with relative air humidity of 10 95%, no condensation in operation permitted for all devices behind front panel) Floor mounting 105.4 mm 85 mm 112.5 mm round 1 A = 1



Further information

Siemens has decided to exit the Russian market (see here).

https://press.siemens.com/global/en/pressrelease/siemens-wind-down-russian-business

Siemens is working on the renewal of the current EAC certificates.

Please contact your local Siemens office on the status of validity of the EAC certification if you intend to import or offer to supply these products to an EAC relevant market (other than the sanctioned EAEU member states Russia or Belarus).

Information on the packaging

https://support.industry.siemens.com/cs/ww/en/view/109813875

Information- and Downloadcenter (Catalogs, Brochures,...)

https://www.siemens.com/ic10

Industry Mall (Online ordering system)

https://mall.industry.siemens.com/mall/en/en/Catalog/product?mlfb=3SU1851-0NB10-4GC2

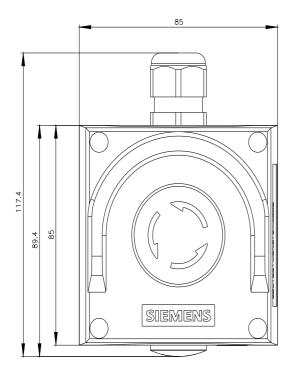
Cax online generator

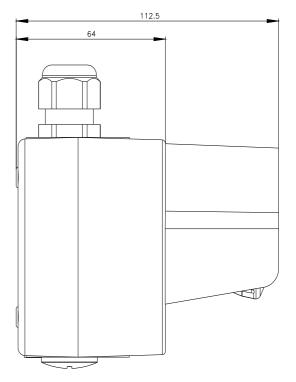
http://support.automation.siemens.com/WW/CAXorder/default.aspx?lang=en&mlfb=3SU1851-0NB10-4GC2

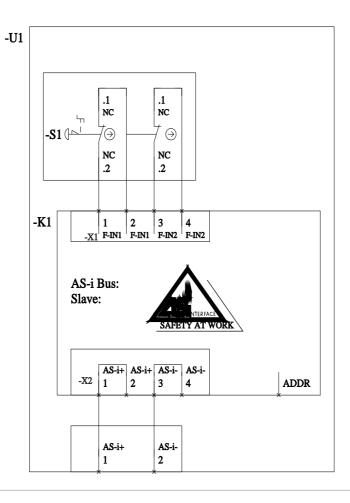
Service&Support (Manuals, Certificates, Characteristics, FAQs,...)

https://support.industry.siemens.com/cs/ww/en/ps/3SU1851-0NB10-4GC2

Image database (product images, 2D dimension drawings, 3D models, device circuit diagrams, EPLAN macros, ...) http://www.automation.siemens.com/bilddb/cax_de.aspx?mlfb=3SU1851-0NB10-4GC2&lang=en







last modified:

1/26/2022 🖸

Mouser Electronics

Authorized Distributor

Click to View Pricing, Inventory, Delivery & Lifecycle Information:

Siemens: 3SU18510NB104GC2