SIEMENS

Data sheet

3SU1802-0AC00-2AB1



Enclosure for command devices, 22 mm, round, Enclosure material plastic, enclosure top part gray, 2 control points plastic, Recess for labels, B=Pushbutton white, label: I, 1 NO, screw terminal, A=Pushbutton black label: O 1 NC, screw terminal, floor mounting, Labels enclosed

product brand name	SIRIUS ACT
product designation	Enclosures
product type designation	3SU1
equipment of commanding and signaling device	A = Pushbutton / B = Pushbutton
manufacturer's article number	
 of supplied contact module 	A1 = 3SU1400-2AA10-1CA0 / B2 = 3SU1400-2AA10-1BA0
 of supplied contact module at the command point A 1 	<u>3SU1400-2AA10-1CA0</u>
 of supplied contact module at the command point B 2 	<u>3SU1400-2AA10-1BA0</u>
 of the supplied holder 	A = 3SU1500-0AA10-0AA0, B = 3SU1500-0AA10-0AA0
 of the supplied holder at the command point A 	<u>3SU1500-0AA10-0AA0</u>
 of the supplied holder at the command point B 	<u>3SU1500-0AA10-0AA0</u>
 of the supplied actuator 	A = 3SU1000-0AB10-0AA0 / B = 3SU1000-0AB60-0AA0
 of the supplied actuator at the command point A 	<u>3SU1000-0AB10-0AA0</u>
 of the supplied actuator at the command point B 	<u>3SU1000-0AB60-0AA0</u>
 of supplied empty enclosure 	<u>3SU1802-0AA00-0AB1</u>
 of supplied accessory 	A = 3SU1900-0AF16-0QA0, B = 3SU1900-0AF16-0QB0
 of the supplied accessories at the command point A 	<u>3SU1900-0AF16-0QA0</u>
 of the supplied accessories at the command point B 	<u>3SU1900-0AF16-0QB0</u>
Inclosure	
design of the housing	with recess for label
shape of the enclosure front	rectangular
material of the enclosure	plastic
number of command points	2
product component	
EMERGENCY STOP device	No
protective collar	No
color of the enclosure top part	grey
delivery state	
• as a kit	No
 pre-wired on strip terminal 	No
fastening method of the enclosure	Vertical
Actuator	
design of the actuating element	Pushbutton / pushbutton
suitability for use EMERGENCY OFF switch	No
product feature lockout	No
product extension optional light source	No
color of the actuating element	A = black / B = white
material of the actuating element	plastic
shape of the actuating element	round
number of contact modules	2

type of unlocking device	A = none / B = none
Front ring	
	Yes
product component front ring	Standard
design of the front ring material of the front ring	plastic
color of the front ring	black
Holder	
material of the holder	Plastic
Display	
number of LED modules	0
General technical data	u de la companya de la
product function	
positive opening	Yes
EMERGENCY OFF function	No
EMERGENCY STOP function	No
protection class IP	IP66, IP67, IP69(IP69K)
degree of protection NEMA rating	1, 2, 3, 3R, 4, 4X, 12K, 13
shock resistance	
according to IEC 60068-2-27	sinusoidal half-wave 15g / 11 ms
• for railway applications according to EN 61373	Category 1, Class B
vibration resistance	
according to IEC 60068-2-6	10 500 Hz: 5g
 for railway applications according to EN 61373 	Category 1, Class B
reference code according to IEC 81346-2	S
continuous current of the C characteristic MCB	10 A; for a short-circuit current smaller than 400 A
continuous current of the quick DIAZED fuse link	10 A
continuous current of the DIAZED fuse link gG	10 A
Substance Prohibitance (Date)	10/01/2014
operating voltage	
• at AC	
— at 50 Hz rated value	5 500 V
— at 60 Hz rated value	5 500 V
• at DC rated value	5 500 V
Communication/ Protocol	
design of the interface for communication	without
Auxiliary circuit	
design of the contact of auxiliary contacts	Silver alloy
number of NC contacts for auxiliary contacts	1
number of NO contacts for auxiliary contacts	1
Connections/ Terminals	
type of electrical connection of modules and accessories	Screw-type terminal
type of electrical connection on enclosure	Cable routing above and below, both 1 x M20
tightening torque of the screws in the bracket	1 1.2 N·m
tightening torque of fixing screws in the enclosure cover	1.5 1.7 N·m
tightening torque with screw-type terminals	0.8 0.9 N·m
Ambient conditions	
ambient temperature	
 during operation 	-25 +70 °C
during storage	-40 +80 °C
environmental category during operation according to IEC 60721	3M6, 3S2, 3B2, 3C3, 3K6 (with relative air humidity of 10 95%, no condensation in operation permitted for all devices behind front panel)
Installation/ mounting/ dimensions	condensation in operation permitted for an devices benind front parter)
	Floor mounting
fastening method of modules and accessories	Floor mounting 114 mm
height width	114 mm 85 mm
	85 mm 75 mm
depth shape of the installation opening	round
Accessories	
number of labels	2
	2 A = O / B = I
marking of the name plate for command devices	

color of the label		A = black / B = black			
number of inscription pl	ates	0			
Certificates/ approvals					
General Product Approv	val				
SP M		<u>Confirmation</u>		VDE	EHC
Declaration of Conform	ity	Test Certificates		Marine / Shipping	
UK CA	CE EG-Konf.	Special Test Certific- ate	Type Test Certific- ates/Test Report	ABS	Lloyd's Register us
Marine / Shipping		other	Environment		
PRS	RINA	<u>Confirmation</u>	Environmental Con- firmations		

Further information

Siemens has decided to exit the Russian market (see here).

https://press.siemens.com/global/en/pressrelease/siemens-wind-down-russian-business

Siemens is working on the renewal of the current EAC certificates.

Please contact your local Siemens office on the status of validity of the EAC certification if you intend to import or offer to supply these products to an EAC relevant market (other than the sanctioned EAEU member states Russia or Belarus).

Information on the packaging

https://support.industry.siemens.com/cs/ww/en/view/109813875

Information- and Downloadcenter (Catalogs, Brochures,...)

https://www.siemens.com/ic10

Industry Mall (Online ordering system)

https://mall.industry.siemens.com/mall/en/en/Catalog/product?mlfb=3SU1802-0AC00-2AB1

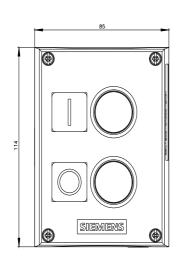
Cax online generator

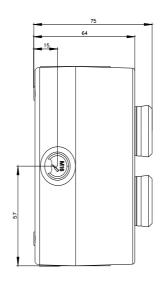
http://support.automation.siemens.com/WW/CAXorder/default.aspx?lang=en&mlfb=3SU1802-0AC00-2AB1

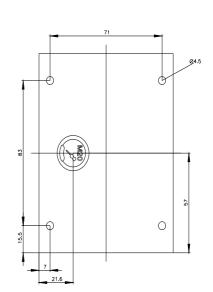
Service&Support (Manuals, Certificates, Characteristics, FAQs,...)

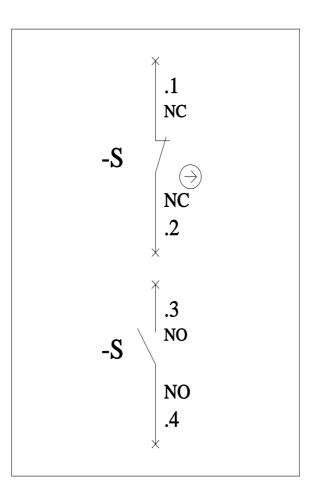
https://support.industry.siemens.com/cs/ww/en/ps/3SU1802-0AC00-2AB1

Image database (product images, 2D dimension drawings, 3D models, device circuit diagrams, EPLAN macros, ...) http://www.automation.siemens.com/bilddb/cax_de.aspx?mlfb=3SU1802-0AC00-2AB1&lang=en









last modified:

1/26/2022 🖸

Mouser Electronics

Authorized Distributor

Click to View Pricing, Inventory, Delivery & Lifecycle Information:

Siemens: 3SU18020AC002AB1