SIEMENS

Data sheet

product brand name



Enclosure for command devices, 22 mm, round, Enclosure material plastic, Enclosure top part yellow, 1 control point plastic, Control point in center, A=EMERGENCY STOP mushroom pushbutton red, 40 mm, rotate-to-unlatch, 1 NC, screw terminal, floor mounting, 1xM20 each on top and bottom

P		
product designation	Enclosures	
product type designation	3SU1	
equipment of commanding and signaling device	A = EMERGENCY STOP mushroom pushbutton, 40 mm, with positive latching acc. to ISO 13850 and rotate-to-unlatch mechanism	
manufacturer's article number		
 of supplied contact module 	A1 = 3SU1400-2AA10-1CA0	
 of supplied contact module at the command point A 1 	3SU1400-2AA10-1CA0	
 of the supplied holder 	A = 3SU1500-0AA10-0AA0	
 of the supplied holder at the command point A 	3SU1500-0AA10-0AA0	
 of the supplied actuator 	A = 3SU1000-1HB20-0AA0	
 of the supplied actuator at the command point A 	3SU1000-1HB20-0AA0	
 of supplied empty enclosure 	3SU1801-0AA00-0AA2	
Enclosure		
design of the housing	Command point in center	
shape of the enclosure front	Square	
material of the enclosure	plastic	
number of command points	1	
product component		
 EMERGENCY STOP device 	Yes	
protective collar	No	
color of the enclosure top part	yellow	
delivery state		
• as a kit	No	
 pre-wired on strip terminal 	No	
fastening method of the enclosure	Vertical	
Actuator		
design of the actuating element	EMERGENCY STOP mushroom pushbutton	
suitability for use EMERGENCY OFF switch	Yes	
product feature lockout	No	
product extension optional light source	No	
color of the actuating element	red	
material of the actuating element	plastic	
shape of the actuating element	round	
number of contact modules	1	
type of unlocking device	A = rotate-to-unlatch mechanism	
Front ring		
product component front ring	No	
design of the front ring	Standard	
Holder		

SIRIUS ACT

number of LED modules General technical data product function • positive opening • EMERGENCY OFF function	O Yes		
General technical data product function • positive opening			
product function • positive opening	Yes		
• positive opening	Yes		
	Yes		
 EMERGENCY OFF function 	Yes		
	Yes		
 EMERGENCY STOP function 	Yes		
protection class IP	IP66, IP67, IP69(IP69K)		
degree of protection NEMA rating	1, 2, 3, 3R, 4, 4X, 12K, 13		
shock resistance			
 according to IEC 60068-2-27 	sinusoidal half-wave 15g / 11 ms		
 for railway applications according to EN 61373 	Category 1, Class B		
vibration resistance			
according to IEC 60068-2-6	10 500 Hz: 5g		
 for railway applications according to EN 61373 	Category 1, Class B		
reference code according to IEC 81346-2	S		
continuous current of the C characteristic MCB	10 A; for a short-circuit current smaller than 400 A		
continuous current of the quick DIAZED fuse link	10 A		
continuous current of the DIAZED fuse link gG	10 A		
Substance Prohibitance (Date)	10/01/2014		
operating voltage			
• at AC			
— at 50 Hz rated value	5 500 V		
— at 60 Hz rated value	5 500 V		
at DC rated value	5 500 V		
Communication/ Protocol			
design of the interface for communication	without		
Auxiliary circuit			
design of the contact of auxiliary contacts	Silver alloy		
number of NC contacts for auxiliary contacts	1		
number of NO contacts for auxiliary contacts	0		
Connections/ Terminals			
type of electrical connection of modules and accessories	Screw-type terminal		
type of electrical connection on enclosure	Cable routing above and below, both 1 x M20		
tightening torque of the screws in the bracket	1 1.2 N·m		
tightening torque of fixing screws in the enclosure cover	1.5 1.7 N·m		
tightening torque with screw-type terminals	0.8 0.9 N·m		
Ambient conditions			
ambient temperature			
during operation	-25 +70 °C		
during storage	-40 +80 °C		
environmental category during operation according to IEC 60721	3M6, 3S2, 3B2, 3C3, 3K6 (with relative air humidity of 10 95%, no condensation in operation permitted for all devices behind front panel)		
Installation/ mounting/ dimensions			
fastening method of modules and accessories	Floor mounting		
height	85 mm		
width	85 mm		
depth	109 mm		
shape of the installation opening	round		
Accessories			
number of labels	0		
number of inscription plates	0		
Certificates/ approvals			
General Product Approval		Declaration of Conformity	



Confirmation









Declaration of Conformity

Test Certificates

Marine / Shipping



Special Test Certificate

Type Test Certificates/Test Report







Marine / Shipping

other

Environment



Confirmation

Environmental Confirmations

Further information

Siemens has decided to exit the Russian market (see here).

https://press.siemens.com/global/en/pressrelease/siemens-wind-down-russian-business

Siemens is working on the renewal of the current EAC certificates.

Please contact your local Siemens office on the status of validity of the EAC certification if you intend to import or offer to supply these products to an EAC relevant market (other than the sanctioned EAEU member states Russia or Belarus).

Information on the packaging

https://support.industry.siemens.com/cs/ww/en/view/109813875

Information- and Downloadcenter (Catalogs, Brochures,...)

https://www.siemens.com/ic10

Industry Mall (Online ordering system)

https://mall.industry.siemens.com/mall/en/en/Catalog/product?mlfb=3SU1801-0NA00-2AA2

Cax online generator

 $\underline{\text{http://support.automation.siemens.com/WW/CAXorder/default.aspx?lang=en\&mlfb=3SU1801-0NA00-2AA2}$

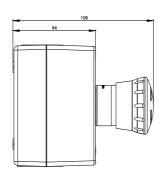
Service&Support (Manuals, Certificates, Characteristics, FAQs,...)

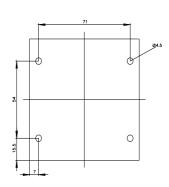
https://support.industry.siemens.com/cs/ww/en/ps/3SU1801-0NA00-2AA2

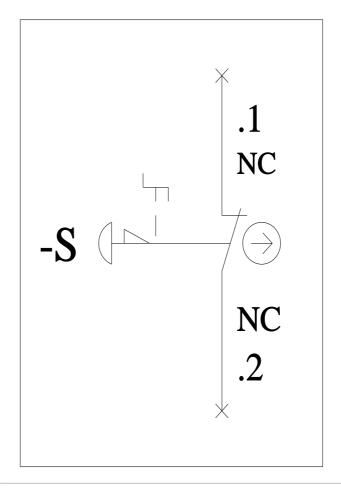
Image database (product images, 2D dimension drawings, 3D models, device circuit diagrams, EPLAN macros, ...)

http://www.automation.siemens.com/bilddb/cax_de.aspx?mlfb=3SU1801-0NA00-2AA2&lang=en









last modified: 1/26/2022 🖸

Mouser Electronics

Authorized Distributor

Click to View Pricing, Inventory, Delivery & Lifecycle Information:

Siemens:

3SU18010NA002AA2