3SU1401-1BB30-1AA2

Data sheet



LED module with integrated LED 24 V AC/DC, yellow, screw terminal, for front plate mounting, ATEX Zone 1-2: Intrinsic safety

product brand name	SIRIUS ACT
product designation	LED module
product type designation	3SU1
General technical data	
product component	
• diode	Yes
lamp transformer	No
• light source	Yes
series resistor	No
insulation voltage rated value	320 V
degree of pollution	3
type of voltage of the operating voltage	AC/DC
for actuation	AC/DC
surge voltage resistance rated value	4 kV
consumed current maximum	20 mA
protection class IP	
 of the enclosure 	IP30
of the terminal	IP20
shock resistance	
according to IEC 60068-2-27	sinusoidal half-wave 15g / 11 ms
 for railway applications according to EN 61373 	Category 1, Class B
vibration resistance	
according to IEC 60068-2-6	10 500 Hz: 5g
 for railway applications according to EN 61373 	Category 1, Class B
operating period typical	100 000 h
reference code according to IEC 81346-2	P
Substance Prohibitance (Date)	10/01/2014
operating voltage 1	
• at AC	
— at 50 Hz rated value	24 V
— at 60 Hz rated value	24 V
 at DC rated value 	24 V
Control circuit/ Control	
inrush current maximum	2 A
Connections/ Terminals	
type of electrical connection	screw-type terminals
type of connectable conductor cross-sections	
 solid with core end processing 	2x (0.5 0.75 mm²)
 solid without core end processing 	2x (1.0 1.5 mm²)
 finely stranded with core end processing 	2x (0.5 1.5 mm²)

tightening torque with screw-type terminals amp type of light source color of the light source light intensity certificate of suitability • ATEX • IECEX • for gas explosion protection for zone 1/2 explosion device group and category according to ATEX Ex-Marking according to ATEX equipment protection level (EPL) according to ATEX maximum input voltage (Ui) • at AC • at DC type of protection according to ATEX mbient conditions ambient temperature • during operation • during storage environmental category during operation according to IEC 60721 stallation/ mounting/ dimensions fastening method • of modules and accessories height width	2x (18 14) 0.8 0.9 N·m LED yellow 450 1 120 mcd Yes; BVS 18 ATEX E 030 (IEC 11:2012; ATEX-product guideli Yes; IECEx BVS 18.0023 (IEC 0:2017-12 Edition 7.0) Yes II C II 2G Ex ib IIC T4 Gb Gb 28.8 V 28.8 V Ex ib	ne 2014/34/EU)	
type of light source color of the light source light intensity certificate of suitability	LED yellow 450 1 120 mcd Yes; BVS 18 ATEX E 030 (IEC 11:2012; ATEX-product guideli Yes; IECEx BVS 18.0023 (IEC 0:2017-12 Edition 7.0) Yes II C II 2G Ex ib IIC T4 Gb Gb 28.8 V 28.8 V Ex ib	ne 2014/34/EU)	
type of light source color of the light source light intensity certificate of suitability	yellow 450 1 120 mcd Yes; BVS 18 ATEX E 030 (IEC 11:2012; ATEX-product guidelityes; IECEx BVS 18.0023 (IEC 0:2017-12 Edition 7.0) Yes II C II 2G Ex ib IIC T4 Gb Gb 28.8 V 28.8 V Ex ib	ne 2014/34/EU)	
color of the light source light intensity certificate of suitability	yellow 450 1 120 mcd Yes; BVS 18 ATEX E 030 (IEC 11:2012; ATEX-product guidelityes; IECEx BVS 18.0023 (IEC 0:2017-12 Edition 7.0) Yes II C II 2G Ex ib IIC T4 Gb Gb 28.8 V 28.8 V Ex ib	ne 2014/34/EU)	
light intensity certificate of suitability	450 1 120 mcd Yes; BVS 18 ATEX E 030 (IEC 11:2012; ATEX-product guideli Yes; IECEx BVS 18.0023 (IEC 0:2017-12 Edition 7.0) Yes II C II 2G Ex ib IIC T4 Gb Gb 28.8 V Ex ib	ne 2014/34/EU)	
extificate of suitability ATEX IECEX IECEX IFOR gas explosion protection for zone 1/2 explosion device group and category according to ATEX Ex-Marking according to ATEX equipment protection level (EPL) according to ATEX maximum input voltage (Ui) at AC at DC type of protection according to ATEX mbient conditions ambient temperature during operation during storage environmental category during operation according to IEC 60721 stallation/ mounting/ dimensions fastening method of modules and accessories height width	Yes; BVS 18 ATEX E 030 (IEC 11:2012; ATEX-product guideli Yes; IECEx BVS 18.0023 (IEC 0:2017-12 Edition 7.0) Yes II C II 2G Ex ib IIC T4 Gb Gb 28.8 V 28.8 V Ex ib	ne 2014/34/EU)	
ATEX IECEx for gas explosion protection for zone 1/2 explosion device group and category according to ATEX Ex-Marking according to ATEX equipment protection level (EPL) according to ATEX maximum input voltage (Ui) at AC at DC type of protection according to ATEX mbient conditions ambient temperature during operation during storage environmental category during operation according to IEC 60721 stallation/ mounting/ dimensions fastening method of modules and accessories height width	11:2012; ATEX-product guideli Yes; IECEx BVS 18.0023 (IEC 0:2017-12 Edition 7.0) Yes II C II 2G Ex ib IIC T4 Gb Gb 28.8 V 28.8 V Ex ib	ne 2014/34/EU)	
for gas explosion protection for zone 1/2 explosion device group and category according to ATEX Ex-Marking according to ATEX equipment protection level (EPL) according to ATEX maximum input voltage (Ui)	11:2012; ATEX-product guideli Yes; IECEx BVS 18.0023 (IEC 0:2017-12 Edition 7.0) Yes II C II 2G Ex ib IIC T4 Gb Gb 28.8 V 28.8 V Ex ib	ne 2014/34/EU)	
• for gas explosion protection for zone 1/2 explosion device group and category according to ATEX Ex-Marking according to ATEX equipment protection level (EPL) according to ATEX maximum input voltage (Ui) • at AC • at DC type of protection according to ATEX mbient conditions ambient temperature • during operation • during storage environmental category during operation according to IEC 60721 stallation/ mounting/ dimensions fastening method • of modules and accessories height width	2:2017-12 Edition 7.0) Yes II C II 2G Ex ib IIC T4 Gb Gb 28.8 V 28.8 V Ex ib	60079-11:2011-06 Edition	n 6.0; IEC 60079-
explosion device group and category according to ATEX Ex-Marking according to ATEX equipment protection level (EPL) according to ATEX maximum input voltage (Ui) • at AC • at DC type of protection according to ATEX mbient conditions ambient temperature • during operation • during storage environmental category during operation according to IEC 60721 stallation/ mounting/ dimensions fastening method • of modules and accessories height width	II C II 2G Ex ib IIC T4 Gb Gb 28.8 V 28.8 V Ex ib		
Ex-Marking according to ATEX equipment protection level (EPL) according to ATEX maximum input voltage (Ui) • at AC • at DC type of protection according to ATEX mbient conditions ambient temperature • during operation • during storage environmental category during operation according to IEC 60721 stallation/ mounting/ dimensions fastening method • of modules and accessories height width	28.8 V 28.8 V Ex ib		
equipment protection level (EPL) according to ATEX maximum input voltage (Ui) • at AC • at DC type of protection according to ATEX mbient conditions ambient temperature • during operation • during storage environmental category during operation according to IEC 60721 stallation/ mounting/ dimensions fastening method • of modules and accessories height width	28.8 V 28.8 V Ex ib		
maximum input voltage (Ui) • at AC • at DC type of protection according to ATEX mbient conditions ambient temperature • during operation • during storage environmental category during operation according to IEC 60721 stallation/ mounting/ dimensions fastening method • of modules and accessories height width	28.8 V 28.8 V Ex ib		
at AC at DC type of protection according to ATEX mbient conditions ambient temperature aduring operation during storage environmental category during operation according to IEC 60721 stallation/ mounting/ dimensions fastening method a of modules and accessories height width	28.8 V Ex ib -25 +70 °C		
at DC type of protection according to ATEX mbient conditions ambient temperature	28.8 V Ex ib -25 +70 °C		
type of protection according to ATEX mbient conditions ambient temperature	Ex ib -25 +70 °C		
mbient conditions ambient temperature	-25 +70 °C		
environmental category during operation according to IEC 60721 stallation/ mounting/ dimensions fastening method of modules and accessories height width			
• during operation • during storage environmental category during operation according to IEC 60721 stallation/ mounting/ dimensions fastening method • of modules and accessories height width			
• during storage environmental category during operation according to IEC 60721 stallation/ mounting/ dimensions fastening method • of modules and accessories height width			
environmental category during operation according to IEC 60721 stallation/ mounting/ dimensions fastening method			
istallation/ mounting/ dimensions fastening method	-40 +80 °C		
fastening method • of modules and accessories height width	3M6, 3S2, 3B2, 3C3, 3K6 (with condensation in operation perm) 95%, no
of modules and accessories height width			
height width			
width	Front plate mounting		
	33.2 mm		
depth	9.8 mm		
	29.4 mm		
suitability for integration			
plastic enclosure	Yes		
metal enclosure			
ertificates/ approvals	Yes		
General Product Approval	Yes		

For use in hazardous locations



Confirmation









IECEx

For use in hazardous locations

Declaration of Conformity

Test Certificates

Marine / Shipping



CE EG-Konf.



Special Test Certificate

Type Test Certificates/Test Report



Marine / Shipping

LRS



Confirmation

other

Environmental Confirmations

Environment

Further information

Siemens has decided to exit the Russian market (see here).

https://press.siemens.com/global/en/pressrelease/siemens-wind-down-russian-business

Siemens is working on the renewal of the current EAC certificates.

Please contact your local Siemens office on the status of validity of the EAC certification if you intend to import or offer to supply these products to an EAC relevant market (other than the sanctioned EAEU member states Russia or Belarus).

Information on the packaging

https://support.industry.siemens.com/cs/ww/en/view/109813875

Information- and Downloadcenter (Catalogs, Brochures,...)

https://www.siemens.com/ic10

Industry Mall (Online ordering system)

https://mall.industry.siemens.com/mall/en/en/Catalog/product?mlfb=3SU1401-1BB30-1AA2

Cax online generator

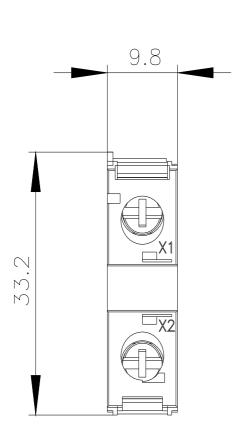
http://support.automation.siemens.com/WW/CAXorder/default.aspx?lang=en&mlfb=3SU1401-1BB30-1AA2

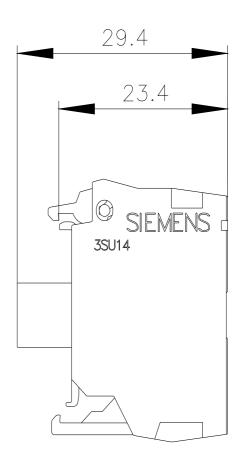
Service&Support (Manuals, Certificates, Characteristics, FAQs,...)

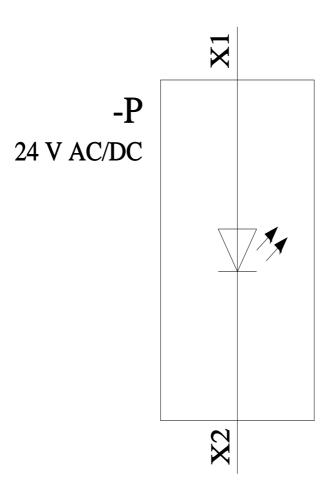
https://support.industry.siemens.com/cs/ww/en/ps/3SU1401-1BB30-1AA2

 $Image\ database\ (product\ images,\ 2D\ dimension\ drawings,\ 3D\ models,\ device\ circuit\ diagrams,\ EPLAN\ macros,\ ...)$

http://www.automation.siemens.com/bilddb/cax_de.aspx?mlfb=3SU1401-1BB30-1AA2&lang=en







last modified: 3/9/2022 🖸

Mouser Electronics

Authorized Distributor

Click to View Pricing, Inventory, Delivery & Lifecycle Information:

Siemens:

3SU14011BB301AA2