SIEMENS

Data sheet



Contact module with 2 contact elements, 1 NO+1 NC, gold-plated contacts, screw terminal, for front plate mounting $\,$

product brand name	SIRIUS ACT
product designation	Contact module
product type designation	3SU1
Contact block/ lampholder	
socket design	other
General technical data	
product function positive opening	Yes
insulation voltage rated value	500 V
degree of pollution	3
type of voltage	
 of the operating voltage 	AC/DC
 of the input voltage 	AC/DC
surge voltage resistance rated value	6 kV
protection class IP	
• of the enclosure	IP40
of the terminal	IP20, clamping screw tightened
shock resistance	
• according to IEC 60068-2-27	sinusoidal half-wave 15g / 11 ms
 for railway applications according to EN 61373 	Category 1, Class B
vibration resistance	
according to IEC 60068-2-6	10 500 Hz: 5g
 for railway applications according to EN 61373 	Category 1, Class B
operating frequency maximum	3 600 1/h
mechanical service life (operating cycles) typical	10 000 000
electrical endurance (operating cycles) typical	10 000 000
thermal current	10 A
reference code according to IEC 81346-2	S
continuous current of the C characteristic MCB	10 A
Substance Prohibitance (Date)	10/01/2014
operating voltage	
• at AC	
— at 50 Hz rated value	5 500 V
— at 60 Hz rated value	5 500 V
at DC rated value	5 500 V
Power Electronics	
contact reliability	One maloperation per 100 million (17 V, 5 mA), one maloperation per 10 million (5 V, 1 mA)
Auxiliary circuit	
design of the contact of auxiliary contacts	Gold-plated
number of NC contacts for auxiliary contacts	1

lagging switching	0
number of NO contacts for auxiliary contacts	1
leading contact	0
operational current at AC-12	
 at 24 V rated value 	10 A
 at 48 V rated value 	10 A
• at 110 V rated value	10 A
at 230 V rated value	8 A
• at 400 V rated value	8 A
operational current at AC-15	
at 24 V rated value	6 A
at 48 V rated value	6 A
at 110 V rated value	6 A
at 230 V rated value	6 A
at 400 V rated value	3 A
at 500 V rated value	1.4 A
operational current at DC-12	
• at 24 V rated value	10 A
at 48 V rated value	5 A
• at 110 V rated value	2.5 A
at 230 V rated valueat 400 V rated value	1 A 0.3 A
• at 500 V rated value	0.3 A
operational current at DC-13	
at 24 V rated value	3 A
• at 48 V rated value	1.5 A
at 110 V rated value	0.7 A
	0.3 A
at 230 V rated value	
• at 400 V rated value	0.1 A
at 400 V rated valueat 500 V rated value	
 at 400 V rated value at 500 V rated value Connections/ Terminals	0.1 A
at 400 V rated value at 500 V rated value Connections/ Terminals type of electrical connection	0.1 A
 at 400 V rated value at 500 V rated value Connections/ Terminals	0.1 A 0.1 A
at 400 V rated value at 500 V rated value Connections/ Terminals type of electrical connection	0.1 A 0.1 A
at 400 V rated value at 500 V rated value Connections/ Terminals type of electrical connection type of connectable conductor cross-sections	0.1 A 0.1 A screw-type terminals
at 400 V rated value at 500 V rated value Connections/ Terminals type of electrical connection type of connectable conductor cross-sections solid with core end processing	0.1 A 0.1 A screw-type terminals 2x (0.5 0.75 mm²)
at 400 V rated value at 500 V rated value Connections/ Terminals type of electrical connection type of connectable conductor cross-sections solid with core end processing solid without core end processing	0.1 A 0.1 A screw-type terminals 2x (0.5 0.75 mm²) 2x (1.0 1.5 mm²)
at 400 V rated value at 500 V rated value Connections/ Terminals type of electrical connection type of connectable conductor cross-sections solid with core end processing solid without core end processing finely stranded with core end processing	0.1 A 0.1 A screw-type terminals 2x (0.5 0.75 mm²) 2x (1.0 1.5 mm²) 2x (0.5 1.5 mm²)
at 400 V rated value at 500 V rated value Connections/ Terminals type of electrical connection type of connectable conductor cross-sections a solid with core end processing a solid without core end processing a finely stranded with core end processing a finely stranded without core end processing	0.1 A 0.1 A screw-type terminals 2x (0.5 0.75 mm²) 2x (1.0 1.5 mm²) 2x (0.5 1.5 mm²) 2x (1.0 1.5 mm²)
at 400 V rated value at 500 V rated value Connections/ Terminals type of electrical connection type of connectable conductor cross-sections solid with core end processing solid without core end processing finely stranded with core end processing finely stranded without core end processing finely stranded without core end processing for AWG cables	0.1 A 0.1 A screw-type terminals 2x (0.5 0.75 mm²) 2x (1.0 1.5 mm²) 2x (0.5 1.5 mm²) 2x (1,0 1,5 mm²) 2x (1,0 1,4 mm²)
at 400 V rated value at 500 V rated value Connections/ Terminals type of electrical connection type of connectable conductor cross-sections solid with core end processing solid without core end processing finely stranded with core end processing finely stranded without core end processing for AWG cables tightening torque with screw-type terminals	0.1 A 0.1 A screw-type terminals 2x (0.5 0.75 mm²) 2x (1.0 1.5 mm²) 2x (0.5 1.5 mm²) 2x (1,0 1,5 mm²) 2x (1,0 1,4 mm²)
at 400 V rated value at 500 V rated value Connections/ Terminals type of electrical connection type of connectable conductor cross-sections solid with core end processing solid without core end processing finely stranded with core end processing finely stranded without core end processing finely stranded without core end processing for AWG cables tightening torque with screw-type terminals Ambient conditions	0.1 A 0.1 A screw-type terminals 2x (0.5 0.75 mm²) 2x (1.0 1.5 mm²) 2x (0.5 1.5 mm²) 2x (1,0 1,5 mm²) 2x (1,0 1,4 mm²)
at 400 V rated value at 500 V rated value Connections/ Terminals type of electrical connection type of connectable conductor cross-sections solid with core end processing solid without core end processing finely stranded with core end processing finely stranded without core end processing finely stranded without core end processing for AWG cables tightening torque with screw-type terminals Ambient conditions ambient temperature	0.1 A 0.1 A screw-type terminals 2x (0.5 0.75 mm²) 2x (1.0 1.5 mm²) 2x (0.5 1.5 mm²) 2x (1,0 1,5 mm²) 2x (1,0 1,5 mm²) 2x (1,0 1,5 mm²)
at 400 V rated value at 500 V rated value Connections/ Terminals type of electrical connection type of connectable conductor cross-sections solid with core end processing solid without core end processing finely stranded with core end processing finely stranded without core end processing finely stranded without core end processing for AWG cables tightening torque with screw-type terminals Ambient conditions ambient temperature during operation	0.1 A 0.1 A screw-type terminals 2x (0.5 0.75 mm²) 2x (1.0 1.5 mm²) 2x (0.5 1.5 mm²) 2x (1,0 1,5 mm²) 2x (1,0 1,5 mm²) 2x (18 14) 0.8 0.9 N·m
at 400 V rated value at 500 V rated value Connections/ Terminals type of electrical connection type of connectable conductor cross-sections solid with core end processing solid without core end processing finely stranded with core end processing finely stranded without core end processing for AWG cables tightening torque with screw-type terminals Ambient conditions ambient temperature during operation during storage environmental category during operation according to IEC	0.1 A 0.1 A screw-type terminals 2x (0.5 0.75 mm²) 2x (1.0 1.5 mm²) 2x (0.5 1.5 mm²) 2x (1,0 1,5 mm²) 2x (1,0 1,5 mm²) 2x (18 14) 0.8 0.9 N·m
at 400 V rated value at 500 V rated value Connections/ Terminals type of electrical connection type of connectable conductor cross-sections solid with core end processing solid without core end processing finely stranded with core end processing finely stranded without core end processing for AWG cables tightening torque with screw-type terminals Ambient conditions ambient temperature during operation during storage environmental category during operation according to IEC 60721	0.1 A 0.1 A screw-type terminals 2x (0.5 0.75 mm²) 2x (1.0 1.5 mm²) 2x (0.5 1.5 mm²) 2x (1,0 1,5 mm²) 2x (1,0 1,5 mm²) 2x (18 14) 0.8 0.9 N·m
at 400 V rated value at 500 V rated value Connections/ Terminals type of electrical connection type of connectable conductor cross-sections solid with core end processing solid without core end processing finely stranded with core end processing finely stranded without core end processing finely stranded without core end processing for AWG cables tightening torque with screw-type terminals Ambient conditions ambient temperature during operation during storage environmental category during operation according to IEC 60721 Installation/ mounting/ dimensions	0.1 A 0.1 A 0.1 A screw-type terminals 2x (0.5 0.75 mm²) 2x (1.0 1.5 mm²) 2x (0.5 1.5 mm²) 2x (1,0 1,5 mm²) 2x (1,0 1,5 mm²) 2x (18 14) 0.8 0.9 N·m -25 +70 °C -40 +80 °C 3M6, 3S2, 3B2, 3C3 (without salt spray), 3K6 (with relative humidity of 10 95%, no condensation in operation permitted)
at 400 V rated value at 500 V rated value Connections/ Terminals type of electrical connection type of connectable conductor cross-sections solid with core end processing solid without core end processing finely stranded with core end processing finely stranded without core end processing for AWG cables tightening torque with screw-type terminals Ambient conditions ambient temperature during operation during storage environmental category during operation according to IEC 60721 Installation/ mounting/ dimensions fastening method	0.1 A 0.1 A 0.1 A screw-type terminals 2x (0.5 0.75 mm²) 2x (1.0 1.5 mm²) 2x (0.5 1.5 mm²) 2x (1,0 1,5 mm²) 2x (1,0 1,5 mm²) 2x (18 14) 0.8 0.9 N·m -25 +70 °C -40 +80 °C 3M6, 3S2, 3B2, 3C3 (without salt spray), 3K6 (with relative humidity of 10 95%, no condensation in operation permitted)
 at 400 V rated value at 500 V rated value Connections/ Terminals type of electrical connection type of connectable conductor cross-sections solid with core end processing solid without core end processing finely stranded with core end processing finely stranded without core end processing for AWG cables tightening torque with screw-type terminals Ambient conditions ambient temperature during operation during storage environmental category during operation according to IEC 60721 Installation/ mounting/ dimensions fastening method of modules and accessories 	0.1 A 0.1 A 0.1 A screw-type terminals 2x (0.5 0.75 mm²) 2x (1.0 1.5 mm²) 2x (0.5 1.5 mm²) 2x (1,0 1,5 mm²) 2x (1,0 1,5 mm²) 2x (18 14) 0.8 0.9 N·m -25 +70 °C -40 +80 °C 3M6, 3S2, 3B2, 3C3 (without salt spray), 3K6 (with relative humidity of 10 95%, no condensation in operation permitted) front plate mounting Front plate mounting
 at 400 V rated value at 500 V rated value Connections/ Terminals type of electrical connection type of connectable conductor cross-sections solid with core end processing solid without core end processing finely stranded with core end processing finely stranded without core end processing for AWG cables tightening torque with screw-type terminals Ambient conditions ambient temperature during operation during storage environmental category during operation according to IEC 60721 Installation/ mounting/ dimensions fastening method of modules and accessories height	0.1 A 0.1 A 0.1 A screw-type terminals 2x (0.5 0.75 mm²) 2x (1.0 1.5 mm²) 2x (0.5 1.5 mm²) 2x (1,0 1,5 mm²) 2x (1,0 1,5 mm²) 2x (18 14) 0.8 0.9 N·m -25 +70 °C -40 +80 °C 3M6, 3S2, 3B2, 3C3 (without salt spray), 3K6 (with relative humidity of 10 95%, no condensation in operation permitted) front plate mounting Front plate mounting Front plate mounting 34 mm
at 400 V rated value at 500 V rated value Connections/ Terminals type of electrical connection type of connectable conductor cross-sections solid with core end processing solid without core end processing finely stranded with core end processing finely stranded without core end processing finely stranded without core end processing for AWG cables tightening torque with screw-type terminals Ambient conditions ambient temperature during operation during storage environmental category during operation according to IEC 60721 Installation/ mounting/ dimensions fastening method of modules and accessories height width depth	0.1 A 0.1 A 0.1 A screw-type terminals 2x (0.5 0.75 mm²) 2x (1.0 1.5 mm²) 2x (0.5 1.5 mm²) 2x (1,0 1,5 mm²) 2x (1,0 1,5 mm²) 2x (18 14) 0.8 0.9 N⋅m -25 +70 °C -40 +80 °C 3M6, 3S2, 3B2, 3C3 (without salt spray), 3K6 (with relative humidity of 10 95%, no condensation in operation permitted) front plate mounting Front plate mounting Front plate mounting Front plate mounting 34 mm 9.8 mm
at 400 V rated value at 500 V rated value Connections/ Terminals type of electrical connection type of connectable conductor cross-sections solid with core end processing solid without core end processing finely stranded with core end processing finely stranded without core end processing finely stranded without core end processing for AWG cables tightening torque with screw-type terminals Ambient conditions ambient temperature during operation during storage environmental category during operation according to IEC 60721 Installation/ mounting/ dimensions fastening method of modules and accessories height width	0.1 A 0.1 A 0.1 A screw-type terminals 2x (0.5 0.75 mm²) 2x (1.0 1.5 mm²) 2x (0.5 1.5 mm²) 2x (1,0 1,5 mm²) 2x (1,0 1,5 mm²) 2x (18 14) 0.8 0.9 N⋅m -25 +70 °C -40 +80 °C 3M6, 3S2, 3B2, 3C3 (without salt spray), 3K6 (with relative humidity of 10 95%, no condensation in operation permitted) front plate mounting Front plate mounting Front plate mounting Front plate mounting 34 mm 9.8 mm
at 400 V rated value at 500 V rated value Connections/ Terminals type of electrical connection type of connectable conductor cross-sections solid with core end processing solid without core end processing finely stranded with core end processing finely stranded without core end processing finely stranded without core end processing for AWG cables tightening torque with screw-type terminals Ambient conditions ambient temperature during operation during storage environmental category during operation according to IEC 60721 Installation/ mounting/ dimensions fastening method for modules and accessories height width depth suitability for integration	0.1 A 0.1 A screw-type terminals 2x (0.5 0.75 mm²) 2x (1.0 1.5 mm²) 2x (0.5 1.5 mm²) 2x (1,0 1,5 mm²) 2x (18 14) 0.8 0.9 N·m -25 +70 °C -40 +80 °C 3M6, 3S2, 3B2, 3C3 (without salt spray), 3K6 (with relative humidity of 10 95%, no condensation in operation permitted) front plate mounting Front plate mounting Front plate mounting 34 mm 9.8 mm 49.7 mm
 at 400 V rated value at 500 V rated value Connections/ Terminals type of electrical connection type of connectable conductor cross-sections solid with core end processing solid without core end processing finely stranded with core end processing finely stranded without core end processing for AWG cables tightening torque with screw-type terminals Ambient conditions ambient temperature during operation during storage environmental category during operation according to IEC 60721 Installation/ mounting/ dimensions fastening method of modules and accessories height width depth suitability for integration plastic enclosure metal enclosure 	0.1 A 0.1 A screw-type terminals 2x (0.5 0.75 mm²) 2x (1.0 1.5 mm²) 2x (0.5 1.5 mm²) 2x (1,0 1,5 mm²) 3x (1,0 1,5 mm²) 4y (1,0 1,5 mm²) 3x (1,0 1,5
 at 400 V rated value at 500 V rated value Connections/ Terminals type of electrical connection type of connectable conductor cross-sections solid with core end processing solid without core end processing finely stranded with core end processing finely stranded without core end processing for AWG cables tightening torque with screw-type terminals Ambient conditions ambient temperature during operation during storage environmental category during operation according to IEC 60721 Installation/ mounting/ dimensions fastening method of modules and accessories height width depth suitability for integration plastic enclosure 	0.1 A 0.1 A screw-type terminals 2x (0.5 0.75 mm²) 2x (1.0 1.5 mm²) 2x (0.5 1.5 mm²) 2x (1,0 1,5 mm²) 3x (1,0 1,5 mm²) 4y (1,0 1,5 mm²) 3x (1,0 1,5





Confirmation



<u>KC</u>



Declaration of Conformity

Test Certificates

Marine / Shipping





Special Test Certificate

ate

Type Test Certificates/Test Report





Marine / Shipping

other

Environment





Confirmation

Environmental Confirmations

Further information

Siemens has decided to exit the Russian market (see here).

https://press.siemens.com/global/en/pressrelease/siemens-wind-down-russian-business

Siemens is working on the renewal of the current EAC certificates.

Please contact your local Siemens office on the status of validity of the EAC certification if you intend to import or offer to supply these products to an EAC relevant market (other than the sanctioned EAEU member states Russia or Belarus).

Information on the packaging

https://support.industry.siemens.com/cs/ww/en/view/109813875

Information- and Downloadcenter (Catalogs, Brochures,...)

https://www.siemens.com/ic10

Industry Mall (Online ordering system)

https://mall.industry.siemens.com/mall/en/en/Catalog/product?mlfb=3SU1400-1AA10-1QA0

Cax online generator

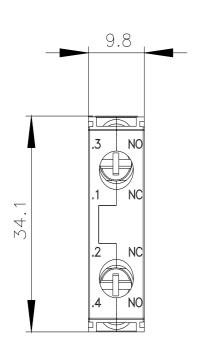
http://support.automation.siemens.com/WW/CAXorder/default.aspx?lang=en&mlfb=3SU1400-1AA10-1QA0

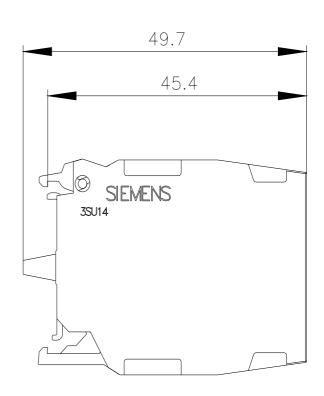
Service&Support (Manuals, Certificates, Characteristics, FAQs,...)

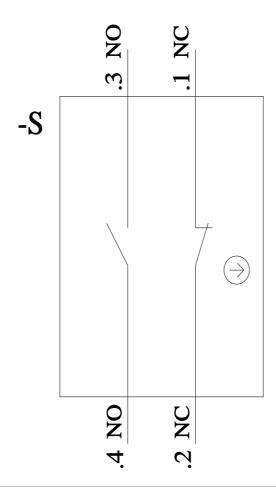
https://support.industry.siemens.com/cs/ww/en/ps/3SU1400-1AA10-1QA0

Image database (product images, 2D dimension drawings, 3D models, device circuit diagrams, EPLAN macros, ...)

http://www.automation.siemens.com/bilddb/cax_de.aspx?mlfb=3SU1400-1AA10-1QA0&lang=en







last modified: 3/9/2022 🖸

Mouser Electronics

Authorized Distributor

Click to View Pricing, Inventory, Delivery & Lifecycle Information:

Siemens:

3SU14001AA101QA0