3SU1400-1AA10-1GA0

Data sheet



Contact module with 2 contact elements, 1 NO leading + 1 NC lagging, screw terminal, for front plate mounting

| product brand name | SIRIUS ACT |
|--|--|
| product designation | Contact module |
| product type designation | 3SU1 |
| Contact block/ lampholder | |
| socket design | other |
| General technical data | |
| product function positive opening | Yes |
| insulation voltage rated value | 500 V |
| degree of pollution | 3 |
| type of voltage | |
| of the operating voltage | AC/DC |
| of the input voltage | AC/DC |
| surge voltage resistance rated value | 6 kV |
| protection class IP | |
| • of the enclosure | IP40 |
| of the terminal | IP20, clamping screw tightened |
| shock resistance | |
| according to IEC 60068-2-27 | sinusoidal half-wave 15g / 11 ms |
| for railway applications according to EN 61373 | Category 1, Class B |
| vibration resistance | |
| • according to IEC 60068-2-6 | 10 500 Hz: 5g |
| for railway applications according to EN 61373 | Category 1, Class B |
| operating frequency maximum | 3 600 1/h |
| mechanical service life (operating cycles) typical | 10 000 000 |
| electrical endurance (operating cycles) typical | 10 000 000 |
| thermal current | 10 A |
| reference code according to IEC 81346-2 | S |
| continuous current of the C characteristic MCB | 10 A |
| Substance Prohibitance (Date) | 10/01/2014 |
| operating voltage | |
| • at AC | |
| — at 50 Hz rated value | 5 500 V |
| — at 60 Hz rated value | 5 500 V |
| at DC rated value | 5 500 V |
| Power Electronics | |
| contact reliability | One maloperation per 100 million (17 V, 5 mA), one maloperation per 10 million (5 V, 1 mA) |
| Auxiliary circuit | |
| design of the contact of auxiliary contacts | Silver alloy |
| number of NC contacts for auxiliary contacts | 1 |
| | |

| 1 2 2 2 2 2 2 2 2 2 2 2 2 2 2 2 2 2 2 2 | |
|--|--|
| lagging switching | 1 |
| number of NO contacts for auxiliary contacts | 1 |
| leading contact | 1 |
| operational current at AC-12 | |
| at 24 V rated value | 10 A |
| at 48 V rated value | 10 A |
| at 110 V rated value | 10 A |
| at 230 V rated value | 8 A |
| at 400 V rated value | 6 A |
| operational current at AC-15 | |
| at 24 V rated value | 6 A |
| at 48 V rated value | 6 A |
| at 110 V rated value | 6 A |
| at 230 V rated value | 4 A |
| at 400 V rated value | 3 A |
| at 500 V rated value | 1.4 A |
| operational current at DC-12 | |
| at 24 V rated value | 10 A |
| at 48 V rated value | 5 A |
| operational current at DC-13 | |
| at 24 V rated value | 3 A |
| at 48 V rated value | 1.5 A |
| at 110 V rated value | 0.7 A |
| at 230 V rated value | 0.3 A |
| at 400 V rated value | 0.1 A |
| at 500 V rated value | 0.1 A |
| Connections/ Terminals | |
| type of electrical connection | screw-type terminals |
| type of connectable conductor cross-sections | or a second seco |
| solid with core end processing | 2x (0.5 0.75 mm²) |
| solid without core end processing | 2x (1.0 1.5 mm²) |
| finely stranded with core end processing | 2x (0.5 1.5 mm²) |
| finely stranded without core end processing | 2x (1,0 1,5 mm²) |
| • for AWG cables | 2x (18 14) |
| tightening torque with screw-type terminals | 0.8 0.9 N·m |
| Ambient conditions | 0.0 0.0 IVIII |
| | |
| ambient temperature • during operation | -25 +70 °C |
| 5 . | -25 +70 °C -40 +80 °C |
| during storage Application possessing to IFC | |
| environmental category during operation according to IEC 60721 | 3M6, 3S2, 3B2, 3C3 (without salt spray), 3K6 (with relative humidity of 10 95%, no condensation in operation permitted) |
| nstallation/ mounting/ dimensions | The second secon |
| fastening method | front plate mounting |
| of modules and accessories | Front plate mounting |
| height | 34 mm |
| width | 9.8 mm |
| depth | 49.7 mm |
| suitability for integration | 10.7 1/1111 |
| plastic enclosure | No |
| | No No |
| metal enclosure Continue to a control of the | No |
| Certificates/ approvals | |
| General Product Approval | Declaration of Con formity |
| Confirmation (CCCC UL | EFIC CE |

| Declaration of Conformity | Test Certificates | Marine / Shipping | |
|---------------------------|-------------------|-------------------|--|
|---------------------------|-------------------|-------------------|--|



Type Test Certificates/Test Report

Special Test Certificate







Marine / Shipping

other

Environment



Confirmation

Environmental Confirmations

Further information

Siemens has decided to exit the Russian market (see here).

https://press.siemens.com/global/en/pressrelease/siemens-wind-down-russian-business

Siemens is working on the renewal of the current EAC certificates.

Please contact your local Siemens office on the status of validity of the EAC certification if you intend to import or offer to supply these products to an EAC relevant market (other than the sanctioned EAEU member states Russia or Belarus).

Information on the packaging

https://support.industry.siemens.com/cs/ww/en/view/109813875

Information- and Downloadcenter (Catalogs, Brochures,...)

https://www.siemens.com/ic10

Industry Mall (Online ordering system)

https://mall.industry.siemens.com/mall/en/en/Catalog/product?mlfb=3SU1400-1AA10-1GA0

Cax online generator

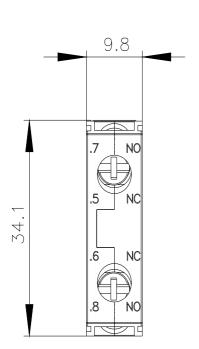
http://support.automation.siemens.com/WW/CAXorder/default.aspx?lang=en&mlfb=3SU1400-1AA10-1GA0

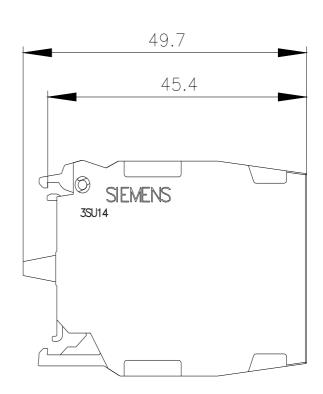
Service&Support (Manuals, Certificates, Characteristics, FAQs,...)

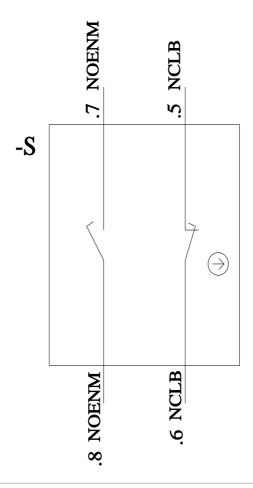
https://support.industry.siemens.com/cs/ww/en/ps/3SU1400-1AA10-1GA0

Image database (product images, 2D dimension drawings, 3D models, device circuit diagrams, EPLAN macros, ...)

http://www.automation.siemens.com/bilddb/cax_de.aspx?mlfb=3SU1400-1AA10-1GA0&lang=en







last modified: 3/9/2022 🖸

Mouser Electronics

Authorized Distributor

Click to View Pricing, Inventory, Delivery & Lifecycle Information:

Siemens:

3SU14001AA101GA0