
SIEMENS

Data sheet

3SU1156-0AB30-3FA0-Z X90



Illuminated pushbutton, 22 mm, round, metal, shiny, yellow, pushbutton, flat, momentary contact type, with holder, 1 NO+1 NC, LED module with integrated LED 230 V AC, spring-type terminal, Z=20-unit packaging

product brand name	SIRIUS ACT
product designation	Illuminated pushbuttons
design of the product	Complete unit
product type designation	3SU1
product line	Metal, shiny, 22 mm
manufacturer's article number	
 of supplied contact module at position 1 	<u>3SU1400-1AA10-3FA0</u>
 of supplied LED module 	<u>3SU1401-1BF30-3AA0</u>
 of the supplied holder 	<u>3SU1550-0AA10-0AA0</u>
 of the supplied actuator 	<u>3SU1051-0AB30-0AA0</u>
number of command points	1
Actuator	
design of the actuating element	Button, flat
principle of operation of the actuating element	momentary contact type
product extension optional light source	Yes
color of the actuating element	yellow
material of the actuating element	plastic
shape of the actuating element	round
outer diameter of the actuating element	29.45 mm
number of contact modules	1
Front ring	
product component front ring	Yes
design of the front ring	Standard
material of the front ring	Metal, high gloss
color of the front ring	silver
Holder	
material of the holder	Plastic
Display	
number of LED modules	1
General technical data	
product function positive opening	Yes
product component light source	Yes
insulation voltage rated value	320 V
degree of pollution	3
type of voltage of the operating voltage	AC/DC
surge voltage resistance rated value	4 kV
protection class IP	IP66, IP67, IP69(IP69K)
of the terminal	IP20
degree of protection NEMA rating	1, 2, 3, 3R, 4, 4X, 12, 13
shock resistance	

according to IEC 60068-2-27	sinusoidal half-wave 15g / 11 ms
vibration resistance	
according to IEC 60068-2-6	10 500 Hz: 5g
operating frequency maximum	3 600 1/h
mechanical service life (operating cycles) typical	3 000 000
electrical endurance (operating cycles) typical	10 000 000
thermal current	10 A
reference code according to IEC 81346-2	S
continuous current of the C characteristic MCB	10 A; for a short-circuit current smaller than 400 A
continuous current of the quick DIAZED fuse link	10 A
continuous current of the DIAZED fuse link gG	10 A
Substance Prohibitance (Date)	10/01/2014
operating voltage	
• at AC	
— at 50 Hz rated value	5 500 V
— at 60 Hz rated value	5 500 V
at DC rated value	5 500 V
Power Electronics	
contact reliability	One maloperation per 100 million (17 V, 5 mA), one maloperation per 10 million (5 V, 1 mA)
Supply voltage	
type of voltage of the supply voltage of the light source	AC
supply voltage of the light source at AC	
• at 50 Hz rated value	230 V
at 60 Hz rated value	230 V
Control circuit/ Control	
inrush current of LED module maximum	3 A
Auxiliary circuit	
design of the contact of auxiliary contacts	Silver alloy
number of NC contacts for auxiliary contacts	1
number of NO contacts for auxiliary contacts	1
number of NO contacts for auxiliary contacts Connections/ Terminals	1
Connections/ Terminals	
Connections/ Terminals type of electrical connection	spring-loaded terminals
Connections/ Terminals type of electrical connection • of modules and accessories	
Connections/ Terminals type of electrical connection • of modules and accessories type of connectable conductor cross-sections	spring-loaded terminals Spring-type terminal
Connections/ Terminals type of electrical connection • of modules and accessories type of connectable conductor cross-sections • solid without core end processing	spring-loaded terminals Spring-type terminal 2x (0.25 1.5 mm ²)
Connections/ Terminals type of electrical connection of modules and accessories type of connectable conductor cross-sections of without core end processing of inely stranded with core end processing	spring-loaded terminals Spring-type terminal 2x (0.25 1.5 mm ²) 2x (0.25 0.75 mm ²)
Connections/ Terminals type of electrical connection • of modules and accessories type of connectable conductor cross-sections • solid without core end processing • finely stranded with core end processing • finely stranded without core end processing	spring-loaded terminals Spring-type terminal 2x (0.25 1.5 mm ²) 2x (0.25 0.75 mm ²) 2x (0.25 1.5 mm ²)
Connections/ Terminals type of electrical connection • of modules and accessories type of connectable conductor cross-sections • solid without core end processing • finely stranded with core end processing • finely stranded without core end processing • for AWG cables	spring-loaded terminals Spring-type terminal 2x (0.25 1.5 mm ²) 2x (0.25 0.75 mm ²) 2x (0.25 1.5 mm ²) 2x (24 16)
Connections/ Terminals type of electrical connection • of modules and accessories type of connectable conductor cross-sections • solid without core end processing • finely stranded with core end processing • finely stranded without core end processing	spring-loaded terminals Spring-type terminal 2x (0.25 1.5 mm ²) 2x (0.25 0.75 mm ²) 2x (0.25 1.5 mm ²)
Connections/ Terminals type of electrical connection • of modules and accessories type of connectable conductor cross-sections • solid without core end processing • finely stranded with core end processing • finely stranded without core end processing • for AWG cables tightening torque of the screws in the bracket Lamp	spring-loaded terminals Spring-type terminal 2x (0.25 1.5 mm ²) 2x (0.25 0.75 mm ²) 2x (0.25 1.5 mm ²) 2x (24 16)
Connections/ Terminals type of electrical connection • of modules and accessories type of connectable conductor cross-sections • solid without core end processing • finely stranded with core end processing • finely stranded without core end processing • for AWG cables tightening torque of the screws in the bracket Lamp type of light source	spring-loaded terminals Spring-type terminal 2x (0.25 1.5 mm ²) 2x (0.25 0.75 mm ²) 2x (0.25 1.5 mm ²) 2x (24 16) 1 1.2 N·m LED
Connections/ Terminals type of electrical connection • of modules and accessories type of connectable conductor cross-sections • solid without core end processing • finely stranded with core end processing • finely stranded without core end processing • for AWG cables tightening torque of the screws in the bracket Lamp type of light source color of the light source	spring-loaded terminals Spring-type terminal 2x (0.25 1.5 mm ²) 2x (0.25 0.75 mm ²) 2x (0.25 1.5 mm ²) 2x (24 16) 1 1.2 N·m LED yellow
Connections/ Terminals type of electrical connection • of modules and accessories type of connectable conductor cross-sections • solid without core end processing • finely stranded with core end processing • finely stranded without core end processing • for AWG cables tightening torque of the screws in the bracket Lamp type of light source	spring-loaded terminals Spring-type terminal 2x (0.25 1.5 mm ²) 2x (0.25 0.75 mm ²) 2x (0.25 1.5 mm ²) 2x (24 16) 1 1.2 N·m LED
Connections/ Terminals type of electrical connection • of modules and accessories type of connectable conductor cross-sections • solid without core end processing • finely stranded with core end processing • finely stranded without core end processing • for AWG cables tightening torque of the screws in the bracket Lamp type of light source color of the light source light intensity	spring-loaded terminals Spring-type terminal 2x (0.25 1.5 mm ²) 2x (0.25 0.75 mm ²) 2x (0.25 1.5 mm ²) 2x (24 16) 1 1.2 N·m LED yellow
Connections/ Terminals type of electrical connection • of modules and accessories type of connectable conductor cross-sections • solid without core end processing • finely stranded with core end processing • finely stranded without core end processing • for AWG cables tightening torque of the screws in the bracket Lamp type of light source color of the light source light intensity Ambient conditions	spring-loaded terminals Spring-type terminal 2x (0.25 1.5 mm ²) 2x (0.25 0.75 mm ²) 2x (0.25 1.5 mm ²) 2x (24 16) 1 1.2 N·m LED yellow
Connections/ Terminals type of electrical connection • of modules and accessories type of connectable conductor cross-sections • solid without core end processing • finely stranded with core end processing • finely stranded without core end processing • for AWG cables tightening torque of the screws in the bracket Lamp type of light source color of the light source light intensity Ambient conditions ambient temperature • during operation	spring-loaded terminals Spring-type terminal 2x (0.25 1.5 mm ²) 2x (0.25 0.75 mm ²) 2x (0.25 1.5 mm ²) 2x (24 16) 1 1.2 N·m LED yellow 900 1 400 mcd
Connections/ Terminals type of electrical connection • of modules and accessories type of connectable conductor cross-sections • solid without core end processing • finely stranded with core end processing • finely stranded without core end processing • for AWG cables tightening torque of the screws in the bracket Lamp type of light source color of the light source light intensity Ambient conditions ambient temperature	spring-loaded terminals Spring-type terminal 2x (0.25 1.5 mm ²) 2x (0.25 0.75 mm ²) 2x (0.25 1.5 mm ²) 2x (24 16) 1 1.2 N·m LED yellow 900 1 400 mcd -25 +70 °C
Connections/ Terminals type of electrical connection • of modules and accessories type of connectable conductor cross-sections • solid without core end processing • finely stranded with core end processing • finely stranded without core end processing • for AWG cables tightening torque of the screws in the bracket Lamp type of light source color of the light source light intensity Ambient conditions ambient temperature • during operation • during storage environmental category during operation according to IEC	spring-loaded terminals Spring-type terminal 2x (0.25 1.5 mm ²) 2x (0.25 0.75 mm ²) 2x (0.25 1.5 mm ²) 2x (24 16) 1 1.2 N·m LED yellow 900 1 400 mcd -25 +70 °C -40 +80 °C 3M6, 3S2, 3B2, 3K6 (with relative air humidity of 10 95%, no condensation in
Connections/ Terminals type of electrical connection • of modules and accessories type of connectable conductor cross-sections • solid without core end processing • finely stranded with core end processing • finely stranded without core end processing • for AWG cables tightening torque of the screws in the bracket Lamp type of light source color of the light source light intensity Ambient conditions ambient temperature • during operation • during storage environmental category during operation according to IEC 60721	spring-loaded terminals Spring-type terminal 2x (0.25 1.5 mm ²) 2x (0.25 0.75 mm ²) 2x (0.25 1.5 mm ²) 2x (24 16) 1 1.2 N·m LED yellow 900 1 400 mcd -25 +70 °C -40 +80 °C 3M6, 3S2, 3B2, 3K6 (with relative air humidity of 10 95%, no condensation in
Connections/ Terminals type of electrical connection • of modules and accessories type of connectable conductor cross-sections • solid without core end processing • finely stranded with core end processing • finely stranded without core end processing • for AWG cables tightening torque of the screws in the bracket Lamp type of light source color of the light source light intensity Ambient conditions ambient temperature • during operation • during storage environmental category during operation according to IEC 60721 Installation/ mounting/ dimensions	spring-loaded terminals Spring-type terminal 2x (0.25 1.5 mm²) 2x (0.25 0.75 mm²) 2x (0.25 1.5 mm²) 2x (24 16) 1 1.2 N·m LED yellow 900 1 400 mcd -25 +70 °C -40 +80 °C 3M6, 3S2, 3B2, 3K6 (with relative air humidity of 10 95%, no condensation in operation permitted for all devices behind front panel)
Connections/ Terminals type of electrical connection • of modules and accessories type of connectable conductor cross-sections • solid without core end processing • finely stranded with core end processing • finely stranded without core end processing • finely stranded without core end processing • for AWG cables tightening torque of the screws in the bracket Lamp type of light source color of the light source light intensity Ambient conditions ambient temperature • during operation • during storage environmental category during operation according to IEC 60721 Installation/ mounting/ dimensions fastening method	spring-loaded terminals Spring-type terminal 2x (0.25 1.5 mm²) 2x (0.25 0.75 mm²) 2x (0.25 1.5 mm²) 2x (24 16) 1 1.2 N·m LED yellow 900 1 400 mcd -25 +70 °C -40 +80 °C 3M6, 3S2, 3B2, 3K6 (with relative air humidity of 10 95%, no condensation in operation permitted for all devices behind front panel)
Connections/ Terminals type of electrical connection • of modules and accessories type of connectable conductor cross-sections • solid without core end processing • finely stranded with core end processing • finely stranded without core end processing • finely stranded without core end processing • for AWG cables tightening torque of the screws in the bracket Lamp type of light source color of the light source light intensity Ambient conditions ambient temperature • during operation • during storage environmental category during operation according to IEC 60721 Installation/ mounting/ dimensions fastening method • of modules and accessories	spring-loaded terminals Spring-type terminal 2x (0.25 1.5 mm ²) 2x (0.25 0.75 mm ²) 2x (0.25 1.5 mm ²) 2x (0.25 1.5 mm ²) 2x (24 16) 1 1.2 N·m LED yellow 900 1 400 mcd -25 +70 °C -40 +80 °C 3M6, 3S2, 3B2, 3K6 (with relative air humidity of 10 95%, no condensation in operation permitted for all devices behind front panel) front plate mounting Front plate mounting
Connections/ Terminals type of electrical connection • of modules and accessories type of connectable conductor cross-sections • solid without core end processing • finely stranded with core end processing • finely stranded without core end processing • for AWG cables tightening torque of the screws in the bracket Lamp type of light source color of the light source light intensity Ambient conditions ambient temperature • during operation • during storage environmental category during operation according to IEC 60721 Installation/ mounting/ dimensions fastening method • of modules and accessories height	spring-loaded terminals Spring-type terminal 2x (0.25 1.5 mm ²) 2x (0.25 0.75 mm ²) 2x (0.25 1.5 mm ²) 2x (24 16) 1 1.2 N·m LED yellow 900 1 400 mcd -25 +70 °C -40 +80 °C 3M6, 3S2, 3B2, 3K6 (with relative air humidity of 10 95%, no condensation in operation permitted for all devices behind front panel) front plate mounting Front plate mounting Front plate mounting Front plate mounting 40 mm
Connections/ Terminals type of electrical connection • of modules and accessories type of connectable conductor cross-sections • solid without core end processing • finely stranded with core end processing • finely stranded without core end processing • finely stranded without core end processing • for AWG cables tightening torque of the screws in the bracket Lamp type of light source color of the light source light intensity Ambient conditions ambient temperature • during operation • during storage environmental category during operation according to IEC 60721 Installation/ mounting/ dimensions fastening method • of modules and accessories height width	spring-loaded terminals Spring-type terminal 2x (0.25 1.5 mm²) 2x (0.25 0.75 mm²) 2x (0.25 1.5 mm²) 2x (24 16) 1 1.2 N·m LED yellow 900 1 400 mcd
Connections/ Terminals type of electrical connection • of modules and accessories type of connectable conductor cross-sections • solid without core end processing • finely stranded with core end processing • finely stranded without core end processing • finely stranded without core end processing • for AWG cables tightening torque of the screws in the bracket Lamp type of light source color of the light source light intensity Ambient conditions ambient temperature • during operation • during storage environmental category during operation according to IEC 60721 Installation/ mounting/ dimensions fastening method • of modules and accessories height width shape of the installation opening	spring-loaded terminals Spring-type terminal 2x (0.25 1.5 mm²) 2x (0.25 0.75 mm²) 2x (0.25 1.5 mm²) 2x (24 16) 1 1.2 N·m LED yellow 900 1 400 mcd
Connections/ Terminals type of electrical connection • of modules and accessories type of connectable conductor cross-sections • solid without core end processing • finely stranded with core end processing • finely stranded without core end processing • finely stranded without core end processing • finely stranded without core end processing • for AWG cables tightening torque of the screws in the bracket Lamp type of light source color of the light source light intensity Ambient conditions ambient temperature • during operation • during storage environmental category during operation according to IEC 60721 Installation/ mounting/ dimensions fastening method • of modules and accessories height width shape of the installation opening mounting diameter	spring-loaded terminals Spring-type terminal 2x (0.25 1.5 mm²) 2x (0.25 0.75 mm²) 2x (0.25 1.5 mm²) 2x (0.25 1.5 mm²) 2x (24 16) 1 1.2 N·m LED yellow 900 1 400 mcd -25 +70 °C -40 +80 °C 3M6, 3S2, 3B2, 3K6 (with relative air humidity of 10 95%, no condensation in operation permitted for all devices behind front panel) front plate mounting Front plate mounting 40 mm 30 mm round 22.3 mm
Connections/ Terminals type of electrical connection • of modules and accessories type of connectable conductor cross-sections • solid without core end processing • finely stranded with core end processing • finely stranded with core end processing • finely stranded with core end processing • finely stranded without core end processing • for AWG cables tightening torque of the screws in the bracket Lamp type of light source color of the light source light intensity Ambient conditions ambient temperature • during operation • during storage environmental category during operation according to IEC 60721 Installation/ mounting/ dimensions fastening method • of modules and accessories height width shape of the installation opening mounting diameter positive tolerance of installation diameter	spring-loaded terminals Spring-type terminal 2x (0.25 1.5 mm²) 2x (0.25 0.75 mm²) 2x (0.25 1.5 mm²) 2x (24 16) 1 1.2 N·m LED yellow 900 1 400 mcd -25 +70 °C -40 +80 °C 3M6, 3S2, 3B2, 3K6 (with relative air humidity of 10 95%, no condensation in operation permitted for all devices behind front panel) front plate mounting Front plate mounting 40 mm 30 mm round 22.3 mm 0.4 mm
Connections/ Terminals type of electrical connection of modules and accessories type of connectable conductor cross-sections solid without core end processing finely stranded with core end processing finely stranded without core end processing finely stranded without core end processing finely stranded without core end processing for AWG cables tightening torque of the screws in the bracket Lamp type of light source color of the light source light intensity Ambient conditions ambient temperature during operation during storage environmental category during operation according to IEC 60721 Installation/ mounting/ dimensions fastening method of modules and accessories height width shape of the installation opening mounting diameter positive tolerance of installation diameter mounting height 	spring-loaded terminals Spring-type terminal 2x (0.25 1.5 mm²) 2x (0.25 0.75 mm²) 2x (0.25 1.5 mm²) 2x (24 16) 1 1.2 N·m LED yellow 900 1 400 mcd -25 +70 °C -40 +80 °C 3M6, 3S2, 3B2, 3K6 (with relative air humidity of 10 95%, no condensation in operation permitted for all devices behind front panel) front plate mounting Front plate mounting Front plate mounting 40 mm 30 mm round 22.3 mm 0.4 mm 11 mm

Certificates/ approvals

Further information

Siemens has decided to exit the Russian market (see here).

https://press.siemens.com/global/en/pressrelease/siemens-wind-down-russian-business

Siemens is working on the renewal of the current EAC certificates.

Please contact your local Siemens office on the status of validity of the EAC certification if you intend to import or offer to supply these products to an EAC relevant market (other than the sanctioned EAEU member states Russia or Belarus).

Information on the packaging

https://support.industry.siemens.com/cs/ww/en/view/109813875

Information- and Downloadcenter (Catalogs, Brochures,...)

https://www.siemens.com/ic10

Industry Mall (Online ordering system)

https://mall.industry.siemens.com/mall/en/en/Catalog/product?mlfb=3SU1156-0AB30-3FA0-Z X90

Cax online generator

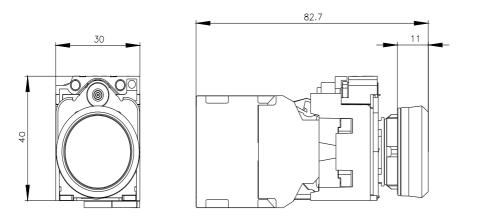
http://support.automation.siemens.com/WW/CAXorder/default.aspx?lang=en&mlfb=3SU1156-0AB30-3FA0-Z X90

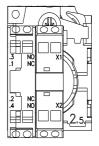
Service&Support (Manuals, Certificates, Characteristics, FAQs,...)

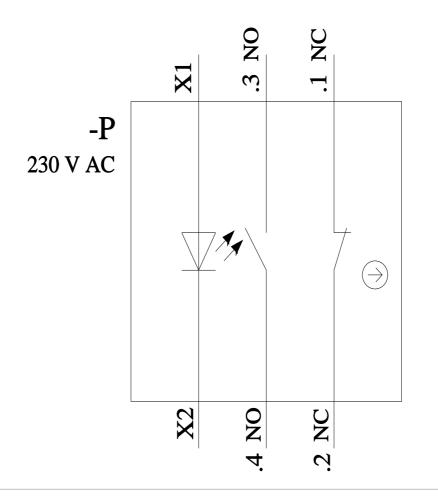
https://support.industry.siemens.com/cs/ww/en/ps/3SU1156-0AB30-3FA0-Z X90

Image database (product images, 2D dimension drawings, 3D models, device circuit diagrams, EPLAN macros, ...)

http://www.automation.siemens.com/bilddb/cax_de.aspx?mlfb=3SU1156-0AB30-3FA0-Z X90&lang=en







last modified:

1/26/2022 🖸

Mouser Electronics

Authorized Distributor

Click to View Pricing, Inventory, Delivery & Lifecycle Information:

Siemens: A6X30144488