3SU1156-0AB20-3FA0

Data sheet



Illuminated pushbutton, 22 mm, round, metal, shiny, red, pushbutton, flat, momentary contact type, with holder, 1 NO+1 NC, LED module with integrated LED 230 V AC, Spring-type terminal

product brand name	SIRIUS ACT
product designation	Illuminated pushbuttons
design of the product	Complete unit
product type designation	3SU1
product line	Metal, shiny, 22 mm
manufacturer's article number	
 of supplied contact module at position 1 	3SU1400-1AA10-3FA0
 of supplied LED module 	3SU1401-1BF20-3AA0
 of the supplied holder 	3SU1550-0AA10-0AA0
 of the supplied actuator 	3SU1051-0AB20-0AA0
number of command points	1
Actuator	
design of the actuating element	Button, flat
principle of operation of the actuating element	momentary contact type
product extension optional light source	Yes
color of the actuating element	red
material of the actuating element	plastic
shape of the actuating element	round
outer diameter of the actuating element	29.45 mm
number of contact modules	1
Front ring	
product component front ring	Yes
design of the front ring	Standard
material of the front ring	Metal, high gloss
color of the front ring	silver
Holder	
material of the holder	Plastic
Display	
number of LED modules	1
General technical data	
product function positive opening	Yes
product component light source	Yes
insulation voltage rated value	320 V
degree of pollution	3
type of voltage of the operating voltage	AC/DC
surge voltage resistance rated value	4 kV
protection class IP	IP66, IP67, IP69(IP69K)
of the terminal	IP20
degree of protection NEMA rating	1, 2, 3, 3R, 4, 4X, 12, 13
shock resistance	

• according to IEC 60068-2-27	sinusoidal half-wave 15g / 11 ms
vibration resistance	Sillusolual Hall-wave Tog / TT His
according to IEC 60068-2-6	10 500 Hz: 5g
operating frequency maximum	3 600 1/h
mechanical service life (operating cycles) typical	3 000 000
electrical endurance (operating cycles) typical	10 000 000
thermal current	10 A
reference code according to IEC 81346-2	S
continuous current of the C characteristic MCB	10 A; for a short-circuit current smaller than 400 A
continuous current of the quick DIAZED fuse link	10 A
continuous current of the Quick BIAZED fase link gG	10 A
Substance Prohibitance (Date)	10/01/2014
operating voltage	10/01/2014
• at AC	
— at 50 Hz rated value	5 500 V
— at 60 Hz rated value	5 500 V
at DC rated value	5 500 V
Power Electronics	· 333 ·
contact reliability	One maloperation per 100 million (17 V, 5 mA), one maloperation per 10 million
Contact renability	(5 V, 1 mA)
Supply voltage	
type of voltage of the supply voltage of the light source	AC
supply voltage of the light source at AC	
at 50 Hz rated value	230 V
• at 60 Hz rated value	230 V
Control circuit/ Control	
inrush current of LED module maximum	3 A
Auxiliary circuit	
design of the contact of auxiliary contacts	Silver alloy
number of NC contacts for auxiliary contacts	1
number of NO contacts for auxiliary contacts	1
Connections/ Terminals	
	spring-loaded terminals
Connections/ Terminals	
Connections/ Terminals type of electrical connection	spring-loaded terminals
Connections/ Terminals type of electrical connection • of modules and accessories	spring-loaded terminals
type of electrical connection of modules and accessories type of connectable conductor cross-sections	spring-loaded terminals Spring-type terminal
type of electrical connection of modules and accessories type of connectable conductor cross-sections solid without core end processing	spring-loaded terminals Spring-type terminal 2x (0.25 1.5 mm²)
type of electrical connection	spring-loaded terminals Spring-type terminal 2x (0.25 1.5 mm²) 2x (0.25 0.75 mm²)
type of electrical connection	spring-loaded terminals Spring-type terminal 2x (0.25 1.5 mm²) 2x (0.25 0.75 mm²) 2x (0.25 1.5 mm²)
type of electrical connection	spring-loaded terminals Spring-type terminal 2x (0.25 1.5 mm²) 2x (0.25 0.75 mm²) 2x (0.25 1.5 mm²) 2x (0.24 16)
type of electrical connection	spring-loaded terminals Spring-type terminal 2x (0.25 1.5 mm²) 2x (0.25 0.75 mm²) 2x (0.25 1.5 mm²) 2x (0.24 16)
type of electrical connection	spring-loaded terminals Spring-type terminal 2x (0.25 1.5 mm²) 2x (0.25 0.75 mm²) 2x (0.25 1.5 mm²) 2x (24 16) 1 1.2 N·m
type of electrical connection	spring-loaded terminals Spring-type terminal 2x (0.25 1.5 mm²) 2x (0.25 0.75 mm²) 2x (0.25 1.5 mm²) 2x (0.25 1.5 mm²) 1 1.2 N·m
type of electrical connection	spring-loaded terminals Spring-type terminal 2x (0.25 1.5 mm²) 2x (0.25 0.75 mm²) 2x (0.25 1.5 mm²) 2x (0.25 1.5 mm²) LED red
type of electrical connection	spring-loaded terminals Spring-type terminal 2x (0.25 1.5 mm²) 2x (0.25 0.75 mm²) 2x (0.25 1.5 mm²) 2x (0.25 1.5 mm²) LED red
type of electrical connection	spring-loaded terminals Spring-type terminal 2x (0.25 1.5 mm²) 2x (0.25 0.75 mm²) 2x (0.25 1.5 mm²) 2x (0.25 1.5 mm²) LED red
type of electrical connection	spring-loaded terminals Spring-type terminal 2x (0.25 1.5 mm²) 2x (0.25 0.75 mm²) 2x (0.25 1.5 mm²) 2x (24 16) 1 1.2 N·m LED red 450 1 120 mcd
type of electrical connection	spring-loaded terminals Spring-type terminal 2x (0.25 1.5 mm²) 2x (0.25 0.75 mm²) 2x (0.25 1.5 mm²) 2x (24 16) 1 1.2 N·m LED red 450 1 120 mcd
type of electrical connection	spring-loaded terminals Spring-type terminal 2x (0.25 1.5 mm²) 2x (0.25 0.75 mm²) 2x (0.25 1.5 mm²) 2x (24 16) 1 1.2 N·m LED red 450 1 120 mcd -25 +70 °C -40 +80 °C 3M6, 3S2, 3B2, 3K6 (with relative air humidity of 10 95%, no condensation in
type of electrical connection	spring-loaded terminals Spring-type terminal 2x (0.25 1.5 mm²) 2x (0.25 0.75 mm²) 2x (0.25 1.5 mm²) 2x (24 16) 1 1.2 N·m LED red 450 1 120 mcd -25 +70 °C -40 +80 °C 3M6, 3S2, 3B2, 3K6 (with relative air humidity of 10 95%, no condensation in
type of electrical connection	spring-loaded terminals Spring-type terminal 2x (0.25 1.5 mm²) 2x (0.25 0.75 mm²) 2x (0.25 1.5 mm²) 2x (24 16) 1 1.2 N·m LED red 450 1 120 mcd -25 +70 °C -40 +80 °C 3M6, 3S2, 3B2, 3K6 (with relative air humidity of 10 95%, no condensation in operation permitted for all devices behind front panel)
type of electrical connection	spring-loaded terminals Spring-type terminal 2x (0.25 1.5 mm²) 2x (0.25 0.75 mm²) 2x (0.25 1.5 mm²) 2x (24 16) 1 1.2 N·m LED red 450 1 120 mcd -25 +70 °C -40 +80 °C 3M6, 3S2, 3B2, 3K6 (with relative air humidity of 10 95%, no condensation in operation permitted for all devices behind front panel)
type of electrical connection	spring-loaded terminals Spring-type terminal 2x (0.25 1.5 mm²) 2x (0.25 0.75 mm²) 2x (0.25 1.5 mm²) 2x (24 16) 1 1.2 N·m LED red 450 1 120 mcd -25 +70 °C -40 +80 °C 3M6, 3S2, 3B2, 3K6 (with relative air humidity of 10 95%, no condensation in operation permitted for all devices behind front panel) front plate mounting Front plate mounting
type of electrical connection	spring-loaded terminals Spring-type terminal 2x (0.25 1.5 mm²) 2x (0.25 0.75 mm²) 2x (0.25 1.5 mm²) 2x (24 16) 1 1.2 N·m LED red 450 1 120 mcd -25 +70 °C -40 +80 °C 3M6, 3S2, 3B2, 3K6 (with relative air humidity of 10 95%, no condensation in operation permitted for all devices behind front panel) front plate mounting Front plate mounting Front plate mounting Front plate mounting 40 mm
type of electrical connection	spring-loaded terminals Spring-type terminal 2x (0.25 1.5 mm²) 2x (0.25 0.75 mm²) 2x (0.25 1.5 mm²) 2x (24 16) 1 1.2 N·m LED red 450 1 120 mcd -25 +70 °C -40 +80 °C 3M6, 3S2, 3B2, 3K6 (with relative air humidity of 10 95%, no condensation in operation permitted for all devices behind front panel) front plate mounting Front plate mounting Front plate mounting 40 mm 30 mm
type of electrical connection	spring-loaded terminals Spring-type terminal 2x (0.25 1.5 mm²) 2x (0.25 0.75 mm²) 2x (0.25 1.5 mm²) 2x (24 16) 1 1.2 N·m LED red 450 1 120 mcd -25 +70 °C -40 +80 °C 3M6, 3S2, 3B2, 3K6 (with relative air humidity of 10 95%, no condensation in operation permitted for all devices behind front panel) front plate mounting Front plate mounting 40 mm 30 mm round
type of electrical connection	spring-loaded terminals Spring-type terminal 2x (0.25 1.5 mm²) 2x (0.25 0.75 mm²) 2x (0.25 1.5 mm²) 2x (24 16) 1 1.2 N·m LED red 450 1 120 mcd -25 +70 °C -40 +80 °C 3M6, 3S2, 3B2, 3K6 (with relative air humidity of 10 95%, no condensation in operation permitted for all devices behind front panel) front plate mounting Front plate mounting Front plate mounting 40 mm 30 mm round 22.3 mm
type of electrical connection	spring-loaded terminals Spring-type terminal 2x (0.25 1.5 mm²) 2x (0.25 0.75 mm²) 2x (0.25 1.5 mm²) 2x (24 16) 1 1.2 N·m LED red 450 1 120 mcd -25 +70 °C -40 +80 °C 3M6, 3S2, 3B2, 3K6 (with relative air humidity of 10 95%, no condensation in operation permitted for all devices behind front panel) front plate mounting Front plate mounting Front plate mounting 40 mm 30 mm round 22.3 mm 0.4 mm

Certificates/ approvals

General Product Approval

Declaration of Conformity





Confirmation







Declaration of Conformity

Test Certificates

Marine / Shipping



Type Test Certificates/Test Report

Special Test Certificate







Marine / Shipping

other

Environment



Confirmation

Environmental Confirmations

Further information

Siemens has decided to exit the Russian market (see here).

https://press.siemens.com/global/en/pressrelease/siemens-wind-down-russian-business

Siemens is working on the renewal of the current EAC certificates.

Please contact your local Siemens office on the status of validity of the EAC certification if you intend to import or offer to supply these products to an EAC relevant market (other than the sanctioned EAEU member states Russia or Belarus).

Information on the packaging

https://support.industry.siemens.com/cs/ww/en/view/109813875

Information- and Downloadcenter (Catalogs, Brochures,...)

https://www.siemens.com/ic10

Industry Mall (Online ordering system)

https://mall.industry.siemens.com/mall/en/en/Catalog/product?mlfb=3SU1156-0AB20-3FA0

Cax online generator

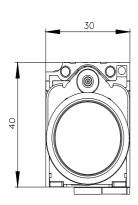
http://support.automation.siemens.com/WW/CAXorder/default.aspx?lang=en&mlfb=3SU1156-0AB20-3FA0

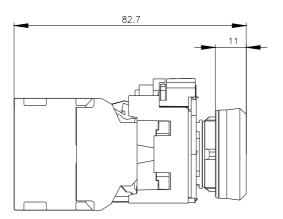
Service&Support (Manuals, Certificates, Characteristics, FAQs,...)

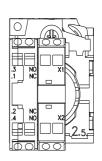
https://support.industry.siemens.com/cs/ww/en/ps/3SU1156-0AB20-3FA0

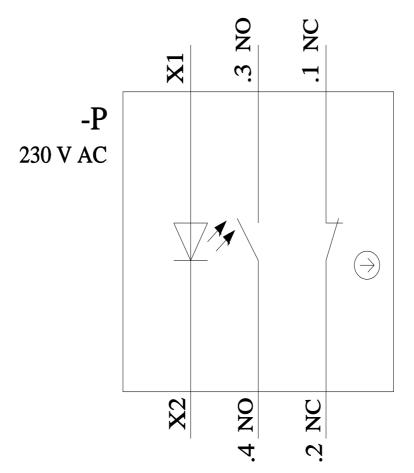
 $Image\ database\ (product\ images,\ 2D\ dimension\ drawings,\ 3D\ models,\ device\ circuit\ diagrams,\ EPLAN\ macros,\ ...)$

http://www.automation.siemens.com/bilddb/cax_de.aspx?mlfb=3SU1156-0AB20-3FA0&lang=en









last modified:

1/26/2022



Mouser Electronics

Authorized Distributor

Click to View Pricing, Inventory, Delivery & Lifecycle Information:

Siemens:

3SU11560AB203FA0