SIEMENS

Data sheet



Illuminated pushbutton, 22 mm, round, metal, shiny, white, pushbutton, flat, momentary contact type, with holder, 1 NO+1 NC, LED module with integrated LED 24 V AC/DC, spring-type terminal, Z=20-unit packaging

product brand name	SIRIUS ACT
product designation	Illuminated pushbuttons
design of the product	Complete unit
product type designation	3SU1
product line	Metal, shiny, 22 mm
manufacturer's article number	
 of supplied contact module at position 1 	3SU1400-1AA10-3FA0
 of supplied LED module 	3SU1401-1BB60-3AA0
 of the supplied holder 	3SU1550-0AA10-0AA0
of the supplied actuator	3SU1051-0AB60-0AA0
number of command points	1
Actuator	
design of the actuating element	Button, flat
principle of operation of the actuating element	momentary contact type
product extension optional light source	Yes
color of the actuating element	white
material of the actuating element	plastic
shape of the actuating element	round
outer diameter of the actuating element	29.45 mm
number of contact modules	1
Front ring	
product component front ring	Yes
design of the front ring	Standard
material of the front ring	Metal, high gloss
color of the front ring	silver
Holder	
material of the holder	Plastic
Display	
number of LED modules	1
General technical data	
product function positive opening	Yes
product component light source	Yes
insulation voltage rated value	320 V
degree of pollution	3
type of voltage of the operating voltage	AC/DC
surge voltage resistance rated value	4 kV
protection class IP	IP66, IP67, IP69(IP69K)
of the terminal	IP20
degree of protection NEMA rating	1, 2, 3, 3R, 4, 4X, 12, 13
shock resistance	

• according to IEC 60068-2-27	sinusoidal half-wave 15g / 11 ms
according to IEC 60068-2-27 vibration resistance	Siliusuluai Ilali-wave 1397 11 IIIS
according to IEC 60068-2-6	10 500 Hz: 5g
operating frequency maximum	3 600 1/h
mechanical service life (operating cycles) typical	3 000 000
electrical endurance (operating cycles) typical	10 000 000
thermal current	10 A
	S .
reference code according to IEC 81346-2 continuous current of the C characteristic MCB	10 A; for a short-circuit current smaller than 400 A
continuous current of the C characteristic MCB	10 A
·	10 A
continuous current of the DIAZED fuse link gG	10/01/2014
Substance Prohibitance (Date)	10/01/2014
operating voltage ● at AC	
— at 50 Hz rated value	5 500 V
— at 60 Hz rated value	5 500 V
at DC rated value at DC rated value	5 500 V
	3 300 V
Power Electronics	One melanoration per 100 million (47.1/ 5 m/l) and melanoration per 40 million
contact reliability	One maloperation per 100 million (17 V, 5 mA), one maloperation per 10 million (5 V, 1 mA)
Supply voltage	
type of voltage of the supply voltage of the light source	AC/DC
supply voltage of the light source at AC	
at 50 Hz rated value	24 V
at 60 Hz rated value	24 V
supply voltage 1 of the light source at DC rated value	24 V
Control circuit/ Control	
inrush current of LED module maximum	2 A
Auxiliary circuit	
design of the contact of auxiliary contacts	Silver alloy
number of NC contacts for auxiliary contacts	1
number of NO contacts for auxiliary contacts	1
Connections/ Terminals	
type of electrical connection	spring-loaded terminals
of modules and accessories	Spring-type terminal
type of connectable conductor cross-sections	
 solid without core end processing 	2x (0.25 1.5 mm²)
 finely stranded with core end processing 	2x (0.25 0.75 mm²)
 finely stranded without core end processing 	2x (0.25 1.5 mm²)
for AWG cables	2x (24 16)
tightening torque of the screws in the bracket	1 1.2 N·m
Lamp	
type of light source	LED
color of the light source	white
light intensity	900 1 400 mcd
Ambient conditions	
ambient temperature	
during operation	-25 +70 °C
during storage	-40 +80 °C
during storage	
environmental category during operation according to IEC 60721	3M6,3S2,3K6 (with relative air humidity of 10 95%, no condensation in operation permitted for all devices behind front panel)
environmental category during operation according to IEC	
environmental category during operation according to IEC 60721	
environmental category during operation according to IEC 60721 Installation/ mounting/ dimensions	operation permitted for all devices behind front panel)
environmental category during operation according to IEC 60721 Installation/ mounting/ dimensions fastening method	operation permitted for all devices behind front panel) front plate mounting
environmental category during operation according to IEC 60721 Installation/ mounting/ dimensions fastening method • of modules and accessories	operation permitted for all devices behind front panel) front plate mounting Front plate mounting
environmental category during operation according to IEC 60721 Installation/ mounting/ dimensions fastening method • of modules and accessories height	operation permitted for all devices behind front panel) front plate mounting Front plate mounting 40 mm
environmental category during operation according to IEC 60721 Installation/ mounting/ dimensions fastening method • of modules and accessories height width	operation permitted for all devices behind front panel) front plate mounting Front plate mounting 40 mm 30 mm
environmental category during operation according to IEC 60721 Installation/ mounting/ dimensions fastening method • of modules and accessories height width shape of the installation opening	operation permitted for all devices behind front panel) front plate mounting Front plate mounting 40 mm 30 mm round
environmental category during operation according to IEC 60721 Installation/ mounting/ dimensions fastening method • of modules and accessories height width shape of the installation opening mounting diameter	operation permitted for all devices behind front panel) front plate mounting Front plate mounting 40 mm 30 mm round 22.3 mm
environmental category during operation according to IEC 60721 Installation/ mounting/ dimensions fastening method • of modules and accessories height width shape of the installation opening mounting diameter positive tolerance of installation diameter	operation permitted for all devices behind front panel) front plate mounting Front plate mounting 40 mm 30 mm round 22.3 mm 0.4 mm

installation depth

71.7 mm

<u>Certificates/</u> approvals

Further information

Siemens has decided to exit the Russian market (see here).

https://press.siemens.com/global/en/pressrelease/siemens-wind-down-russian-business

Siemens is working on the renewal of the current EAC certificates.

Please contact your local Siemens office on the status of validity of the EAC certification if you intend to import or offer to supply these products to an EAC relevant market (other than the sanctioned EAEU member states Russia or Belarus).

Information on the packaging

https://support.industry.siemens.com/cs/ww/en/view/109813875

Information- and Downloadcenter (Catalogs, Brochures,...)

https://www.siemens.com/ic10

Industry Mall (Online ordering system)

https://mall.industry.siemens.com/mall/en/en/Catalog/product?mlfb=3SU1152-0AB60-3FA0-Z X90

Cax online generator

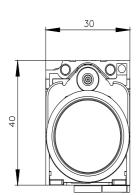
 $\underline{\text{http://support.automation.siemens.com/WW/CAXorder/default.aspx?lang=en\&mlfb=3SU1152-0AB60-3FA0-Z~X90}$

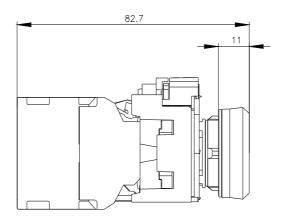
Service&Support (Manuals, Certificates, Characteristics, FAQs,...)

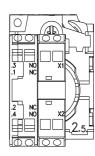
https://support.industry.siemens.com/cs/ww/en/ps/3SU1152-0AB60-3FA0-Z X90

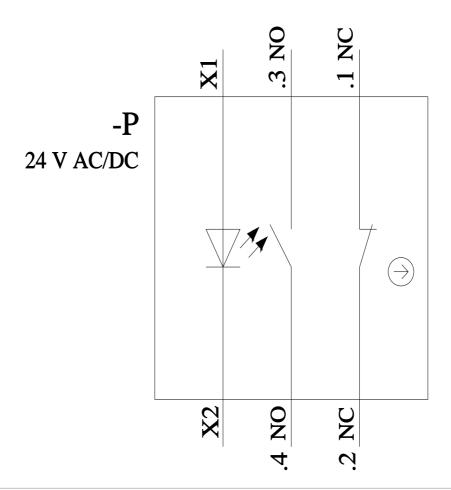
Image database (product images, 2D dimension drawings, 3D models, device circuit diagrams, EPLAN macros, ...)

http://www.automation.siemens.com/bilddb/cax_de.aspx?mlfb=3SU1152-0AB60-3FA0-Z X90&lang=en









last modified: 1/15/2023 🖸

Mouser Electronics

Authorized Distributor

Click to View Pricing, Inventory, Delivery & Lifecycle Information:

Siemens:

A6X30144341