# **SIEMENS**

## **Data sheet**



Illuminated pushbutton, 22 mm, round, metal, shiny, blue, pushbutton, flat, momentary contact type, with holder, 1NO, LED module with integrated LED 24 V AC/DC, spring-type terminal, Z=20-unit packaging

product brand name	SIRIUS ACT
product designation	Illuminated pushbuttons
design of the product	Complete unit
product type designation	3SU1
product line	Metal, shiny, 22 mm
manufacturer's article number	
<ul> <li>of supplied contact module at position 1</li> </ul>	3SU1400-1AA10-3BA0
<ul> <li>of supplied LED module</li> </ul>	3SU1401-1BB50-3AA0
<ul> <li>of the supplied holder</li> </ul>	3SU1550-0AA10-0AA0
<ul> <li>of the supplied actuator</li> </ul>	3SU1051-0AB50-0AA0
number of command points	1
Actuator	
design of the actuating element	Button, flat
principle of operation of the actuating element	momentary contact type
product extension optional light source	Yes
color of the actuating element	blue
material of the actuating element	plastic
shape of the actuating element	round
outer diameter of the actuating element	29.45 mm
number of contact modules	1
Front ring	
product component front ring	Yes
design of the front ring	Standard
material of the front ring	Metal, high gloss
color of the front ring	silver
Holder	
material of the holder	Plastic
Display	
number of LED modules	1
General technical data	
product function positive opening	No
product component light source	Yes
insulation voltage rated value	320 V
degree of pollution	3
type of voltage of the operating voltage	AC/DC
surge voltage resistance rated value	4 kV
protection class IP	IP66, IP67, IP69(IP69K)
of the terminal	IP20
degree of protection NEMA rating	1, 2, 3, 3R, 4, 4X, 12, 13
shock resistance	

e according to IEC 60068-2-27	sinusoidal half-wave 15g / 11 ms
according to IEC 60068-2-27  vibration resistance	Siliusolual Itali-wave 1397 11 IIIS
according to IEC 60068-2-6	10 500 Hz: 5g
	3 600 1/h
operating frequency maximum	3 000 000
mechanical service life (operating cycles) typical	
electrical endurance (operating cycles) typical	10 000 000
thermal current	10 A
reference code according to IEC 81346-2	S
continuous current of the C characteristic MCB	10 A; for a short-circuit current smaller than 400 A
continuous current of the quick DIAZED fuse link	10 A
continuous current of the DIAZED fuse link gG	10 A
Substance Prohibitance (Date)	10/01/2014
operating voltage	
• at AC	
— at 50 Hz rated value	5 500 V
— at 60 Hz rated value	5 500 V
at DC rated value	5 500 V
Power Electronics	
contact reliability	One maloperation per 100 million (17 V, 5 mA), one maloperation per 10 million (5 V, 1 mA)
Supply voltage	
type of voltage of the supply voltage of the light source	AC/DC
supply voltage of the light source at AC	
<ul> <li>at 50 Hz rated value</li> </ul>	24 V
at 60 Hz rated value	24 V
supply voltage 1 of the light source at DC rated value	24 V
Control circuit/ Control	
inrush current of LED module maximum	2 A
Auxiliary circuit	
design of the contact of auxiliary contacts	Silver alloy
number of NC contacts for auxiliary contacts	0
number of NO contacts for auxiliary contacts	1
number of NO contacts for auxiliary contacts  Connections/ Terminals	
	1 spring-loaded terminals
Connections/ Terminals	
Connections/ Terminals type of electrical connection	spring-loaded terminals
type of electrical connection  • of modules and accessories	spring-loaded terminals
type of electrical connection  of modules and accessories  type of connectable conductor cross-sections	spring-loaded terminals Spring-type terminal
type of electrical connection  of modules and accessories  type of connectable conductor cross-sections solid without core end processing	spring-loaded terminals Spring-type terminal  2x (0.25 1.5 mm²)
type of electrical connection	spring-loaded terminals Spring-type terminal  2x (0.25 1.5 mm²) 2x (0.25 0.75 mm²)
type of electrical connection	spring-loaded terminals Spring-type terminal  2x (0.25 1.5 mm²) 2x (0.25 0.75 mm²) 2x (0.25 1.5 mm²)
type of electrical connection	spring-loaded terminals Spring-type terminal  2x (0.25 1.5 mm²) 2x (0.25 0.75 mm²) 2x (0.25 1.5 mm²) 2x (0.24 1.5 mm²)
type of electrical connection	spring-loaded terminals Spring-type terminal  2x (0.25 1.5 mm²) 2x (0.25 0.75 mm²) 2x (0.25 1.5 mm²) 2x (0.24 1.5 mm²)
type of electrical connection	spring-loaded terminals Spring-type terminal  2x (0.25 1.5 mm²) 2x (0.25 0.75 mm²) 2x (0.25 1.5 mm²) 2x (24 16) 1 1.2 N·m
type of electrical connection	spring-loaded terminals Spring-type terminal  2x (0.25 1.5 mm²) 2x (0.25 0.75 mm²) 2x (0.25 1.5 mm²) 2x (24 16) 1 1.2 N·m
type of electrical connection	spring-loaded terminals Spring-type terminal  2x (0.25 1.5 mm²) 2x (0.25 0.75 mm²) 2x (0.25 1.5 mm²) 2x (24 16) 1 1.2 N·m
type of electrical connection	spring-loaded terminals Spring-type terminal  2x (0.25 1.5 mm²) 2x (0.25 0.75 mm²) 2x (0.25 1.5 mm²) 2x (24 16) 1 1.2 N·m
type of electrical connection	spring-loaded terminals Spring-type terminal  2x (0.25 1.5 mm²) 2x (0.25 0.75 mm²) 2x (0.25 1.5 mm²) 2x (24 16) 1 1.2 N·m  LED blue 280 710 mcd
type of electrical connection	spring-loaded terminals Spring-type terminal  2x (0.25 1.5 mm²) 2x (0.25 0.75 mm²) 2x (0.25 1.5 mm²) 2x (24 16) 1 1.2 N·m  LED blue 280 710 mcd
type of electrical connection	spring-loaded terminals Spring-type terminal  2x (0.25 1.5 mm²) 2x (0.25 0.75 mm²) 2x (0.25 1.5 mm²) 2x (24 16) 1 1.2 N·m  LED blue 280 710 mcd  -25 +70 °C -40 +80 °C 3M6, 3S2, 3B2, 3K6 (with relative air humidity of 10 95%, no condensation in
type of electrical connection	spring-loaded terminals Spring-type terminal  2x (0.25 1.5 mm²) 2x (0.25 0.75 mm²) 2x (0.25 1.5 mm²) 2x (24 16) 1 1.2 N·m  LED blue 280 710 mcd
type of electrical connection	spring-loaded terminals  Spring-type terminal  2x (0.25 1.5 mm²) 2x (0.25 0.75 mm²) 2x (0.25 1.5 mm²) 2x (24 16) 1 1.2 N·m  LED blue 280 710 mcd  -25 +70 °C -40 +80 °C  3M6, 3S2, 3B2, 3K6 (with relative air humidity of 10 95%, no condensation in operation permitted for all devices behind front panel)
type of electrical connection	spring-loaded terminals  Spring-type terminal  2x (0.25 1.5 mm²)  2x (0.25 0.75 mm²)  2x (0.25 1.5 mm²)  2x (24 16)  1 1.2 N·m  LED  blue  280 710 mcd  -25 +70 °C  -40 +80 °C  3M6, 3S2, 3B2, 3K6 (with relative air humidity of 10 95%, no condensation in operation permitted for all devices behind front panel)  front plate mounting
type of electrical connection	spring-loaded terminals  Spring-type terminal  2x (0.25 1.5 mm²)  2x (0.25 0.75 mm²)  2x (0.25 1.5 mm²)  2x (24 16)  1 1.2 N·m  LED  blue  280 710 mcd  -25 +70 °C  -40 +80 °C  3M6, 3S2, 3B2, 3K6 (with relative air humidity of 10 95%, no condensation in operation permitted for all devices behind front panel)  front plate mounting  Front plate mounting
type of electrical connection	spring-loaded terminals Spring-type terminal  2x (0.25 1.5 mm²) 2x (0.25 0.75 mm²) 2x (0.25 1.5 mm²) 2x (24 16) 1 1.2 N·m  LED blue 280 710 mcd  -25 +70 °C -40 +80 °C 3M6, 3S2, 3B2, 3K6 (with relative air humidity of 10 95%, no condensation in operation permitted for all devices behind front panel)  front plate mounting Front plate mounting Front plate mounting 40 mm
type of electrical connection	spring-loaded terminals Spring-type terminal  2x (0.25 1.5 mm²) 2x (0.25 0.75 mm²) 2x (0.25 1.5 mm²) 2x (24 16) 1 1.2 N·m  LED blue 280 710 mcd  -25 +70 °C -40 +80 °C 3M6, 3S2, 3B2, 3K6 (with relative air humidity of 10 95%, no condensation in operation permitted for all devices behind front panel)  front plate mounting Front plate mounting Front plate mounting 40 mm 30 mm
type of electrical connection	spring-loaded terminals Spring-type terminal  2x (0.25 1.5 mm²) 2x (0.25 0.75 mm²) 2x (0.25 1.5 mm²) 2x (24 16) 1 1.2 N·m  LED blue 280 710 mcd  -25 +70 °C -40 +80 °C 3M6, 3S2, 3B2, 3K6 (with relative air humidity of 10 95%, no condensation in operation permitted for all devices behind front panel)  front plate mounting Front plate mounting Front plate mounting 40 mm 30 mm round
type of electrical connection	spring-loaded terminals Spring-type terminal  2x (0.25 1.5 mm²) 2x (0.25 0.75 mm²) 2x (0.25 1.5 mm²) 2x (24 16) 1 1.2 N·m  LED blue 280 710 mcd  -25 +70 °C -40 +80 °C 3M6, 3S2, 3B2, 3K6 (with relative air humidity of 10 95%, no condensation in operation permitted for all devices behind front panel)  front plate mounting Front plate mounting 40 mm 30 mm round 22.3 mm
type of electrical connection	spring-loaded terminals Spring-type terminal  2x (0.25 1.5 mm²) 2x (0.25 0.75 mm²) 2x (0.25 1.5 mm²) 2x (0.25 1.5 mm²) 2x (24 16) 1 1.2 N·m  LED blue 280 710 mcd  -25 +70 °C -40 +80 °C 3M6, 3S2, 3B2, 3K6 (with relative air humidity of 10 95%, no condensation in operation permitted for all devices behind front panel)  front plate mounting Front plate mounting 40 mm 30 mm round 22.3 mm 0.4 mm
type of electrical connection	spring-loaded terminals Spring-type terminal  2x (0.25 1.5 mm²) 2x (0.25 0.75 mm²) 2x (0.25 1.5 mm²) 2x (24 16) 1 1.2 N·m  LED blue 280 710 mcd  -25 +70 °C -40 +80 °C 3M6, 3S2, 3B2, 3K6 (with relative air humidity of 10 95%, no condensation in operation permitted for all devices behind front panel)  front plate mounting Front plate mounting 40 mm 30 mm round 22.3 mm

# <u>Certificates/</u> approvals

#### **Further information**

Siemens has decided to exit the Russian market (see here).

https://press.siemens.com/global/en/pressrelease/siemens-wind-down-russian-business

#### Siemens is working on the renewal of the current EAC certificates.

Please contact your local Siemens office on the status of validity of the EAC certification if you intend to import or offer to supply these products to an EAC relevant market (other than the sanctioned EAEU member states Russia or Belarus).

## Information on the packaging

https://support.industry.siemens.com/cs/ww/en/view/109813875

Information- and Downloadcenter (Catalogs, Brochures,...)

https://www.siemens.com/ic10

Industry Mall (Online ordering system)

https://mall.industry.siemens.com/mall/en/en/Catalog/product?mlfb=3SU1152-0AB50-3BA0-Z X90

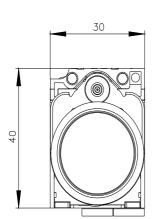
Cax online generator

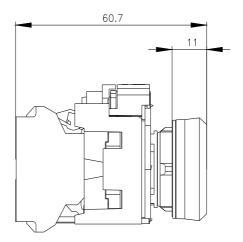
Service&Support (Manuals, Certificates, Characteristics, FAQs,...)

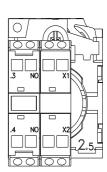
https://support.industry.siemens.com/cs/ww/en/ps/3SU1152-0AB50-3BA0-Z X90

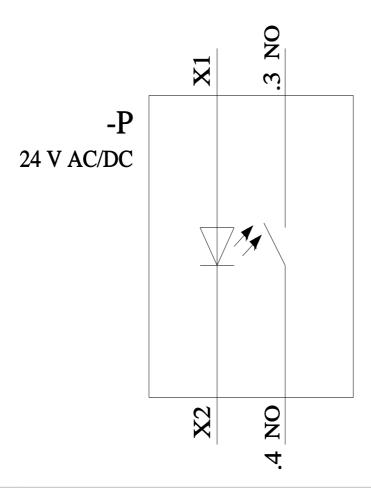
Image database (product images, 2D dimension drawings, 3D models, device circuit diagrams, EPLAN macros, ...)

http://www.automation.siemens.com/bilddb/cax\_de.aspx?mlfb=3SU1152-0AB50-3BA0-Z X90&lang=en









last modified: 1/26/2022 🖸

# **Mouser Electronics**

**Authorized Distributor** 

Click to View Pricing, Inventory, Delivery & Lifecycle Information:

Siemens:

A6X30143284