3SU1150-4BF11-3BA0

Data sheet



RONIS key-operated switch, 22 mm, round, metal, shiny, lock number SB30, with 2 keys, 2 switch positions O-I, latching, actuating angle 90°, 10:30h/13:30h, key removal O+I, with holder, 1 NO, spring-type terminal, possible special locks: SB31, 421, 455

product brand name	SIRIUS ACT
product designation	Key-operated switches
design of the product	Complete unit
product type designation	3SU1
product line	Metal, shiny, 22 mm
manufacturer's article number	
• of included key	3SU1950-0FB80-0AA0
of supplied contact module	3SU1400-1AA10-3BA0
 of supplied contact module at position 1 	3SU1400-1AA10-3BA0
 of the supplied holder 	3SU1550-0AA10-0AA0
 of the supplied actuator 	3SU1050-4BF11-0AA0
Enclosure	
shape of the enclosure front	round
number of command points	1
Actuator	
principle of operation of the actuating element	latching, 90° (10:30 h/13:30 h)
product extension optional light source	No
color of the actuating element	silver
material of the actuating element	metal
shape of the actuating element	Key
outer diameter of the actuating element	29.5 mm
number of contact modules	1
number of switching positions	2
switch position for key distraction	O+I
actuating angle	
• clockwise	90°
lock make	RONIS
key number	SB30
Front ring	
product component front ring	Yes
design of the front ring	Standard
material of the front ring	Metal, high gloss
color of the front ring	silver
Holder	
material of the holder	Metal
General technical data	
product function positive opening	No
product component light source	No
insulation voltage rated value	500 V
degree of pollution	3

type of voltage of the operating voltage	AC/DC		
surge voltage resistance rated value	6 kV		
protection class IP	IP66, IP67, IP69(IP69K)		
of the terminal	IP20		
degree of protection NEMA rating	1, 2, 3, 3R, 4, 4X, 12, 13		
shock resistance			
• according to IEC 60068-2-27	sinusoidal half-wave 15g / 11 ms		
vibration resistance			
• according to IEC 60068-2-6	10 500 Hz: 5g		
operating frequency maximum	1 800 1/h		
mechanical service life (operating cycles) typical	300 000		
electrical endurance (operating cycles) typical	10 000 000		
thermal current	10 A		
reference code according to IEC 81346-2	S		
continuous current of the C characteristic MCB	10 A; for a short-circuit current smaller than 400 A		
continuous current of the quick DIAZED fuse link	10 A		
continuous current of the DIAZED fuse link gG	10 A		
Substance Prohibitance (Date)	10/01/2014		
operating voltage			
• rated value	5 500 V		
• at AC			
— at 50 Hz rated value	5 500 V		
— at 60 Hz rated value	5 500 V		
at DC rated value	5 500 V		
Power Electronics			
contact reliability	One maloperation per 100 million (17 V, 5 mA), one malo	operation per 10 million	
Auxiliary circuit	(5 V, 1 mA)	_	
design of the contact of auxiliary contacts	Silver alloy		
number of NC contacts for auxiliary contacts	0		
number of NO contacts for auxiliary contacts	1		
Connections/ Terminals			
type of electrical connection			
of modules and accessories	Spring-type terminal		
type of connectable conductor cross-sections			
 solid without core end processing 	2x (0.25 1.5 mm²)		
finely stranded with core end processing	2x (0.25 0.75 mm²)		
 finely stranded without core end processing 	2x (0.25 1.5 mm²)		
• for AWG cables	2x (24 16)		
tightening torque of the screws in the bracket	1 1.2 N·m		
Ambient conditions			
ambient temperature			
during operation	-25 +70 °C		
during storage	-40 +80 °C		
environmental category during operation according to IEC 60721	3M6, 3S2, 3B2, 3C3, 3K6 (with relative air humidity of 10 95%, no condensation in operation permitted for all devices behind front panel)		
Installation/ mounting/ dimensions	Condensation in operation permitted for all devices berill	a none paner)	
fastening method			
of modules and accessories	Front plate mounting		
height	40 mm		
width	30 mm		
shape of the installation opening	round		
mounting diameter	22.3 mm		
positive tolerance of installation diameter	0.4 mm		
mounting height	49.4 mm		
installation width	29.5 mm		
installation depth	49.7 mm		
Certificates/ approvals			





Confirmation







Declaration of Conformity

Test Certificates

Marine / Shipping



Type Test Certificates/Test Report

Special Test Certificate







Marine / Shipping

other

Environment



Confirmation

Environmental Confirmations

Further information

Siemens has decided to exit the Russian market (see here).

https://press.siemens.com/global/en/pressrelease/siemens-wind-down-russian-business

Siemens is working on the renewal of the current EAC certificates.

Please contact your local Siemens office on the status of validity of the EAC certification if you intend to import or offer to supply these products to an EAC relevant market (other than the sanctioned EAEU member states Russia or Belarus).

Information on the packaging

https://support.industry.siemens.com/cs/ww/en/view/109813875

Information- and Downloadcenter (Catalogs, Brochures,...)

https://www.siemens.com/ic10

Industry Mall (Online ordering system)

https://mall.industry.siemens.com/mall/en/en/Catalog/product?mlfb=3SU1150-4BF11-3BA0

Cax online generator

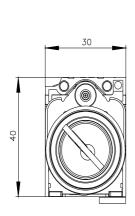
 $\underline{\text{http://support.automation.siemens.com/WW/CAXorder/default.aspx?lang=en\&mlfb=3SU1150-4BF11-3BA00} \\ \underline{\text{http://support.automation.siemens.com/WW/CAXorder/default.aspx?lang=en\&mlfb=3SU1150-4BF11-3BA00} \\ \underline{\text{http://support.automation.siemens.com/WW/CAXorder/default.aspx.automation.siemens.com/WW/CAXorder/default$

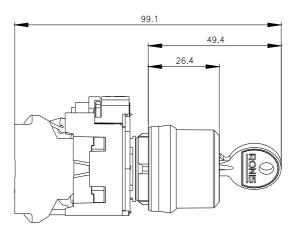
Service&Support (Manuals, Certificates, Characteristics, FAQs,...)

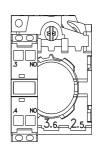
https://support.industry.siemens.com/cs/ww/en/ps/3SU1150-4BF11-3BA0

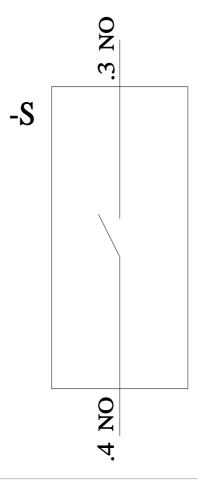
Image database (product images, 2D dimension drawings, 3D models, device circuit diagrams, EPLAN macros, ...)

http://www.automation.siemens.com/bilddb/cax_de.aspx?mlfb=3SU1150-4BF11-3BA0&lang=en









last modified: 1/27/2022 🖸



Mouser Electronics

Authorized Distributor

Click to View Pricing, Inventory, Delivery & Lifecycle Information:

Siemens:

3SU11504BF113BA0