## SIEMENS

## Data sheet

## 3SU1150-2BM60-1LA0-Z X90



Selector switch, illuminable, 22 mm, round, metal, shiny, white, selector switch, short, 3 switch positions I>O<II, momentary contact type, actuating angle 2x45°, 10:30h/12h/13:30h, with holder, 2 x 1 NO+1 NC, screw terminal, Z=20-unit packaging

product brand name	SIRIUS ACT
product designation	Selector switches
design of the product	Complete unit
product type designation	3SU1
product line	Metal, shiny, 22 mm
manufacturer's article number	
<ul> <li>of supplied contact module at position 1</li> </ul>	<u>3SU1400-1AA10-1FA0</u>
<ul> <li>of supplied contact module at position 2</li> </ul>	<u>3SU1400-1AA10-1FA0</u>
<ul> <li>of the supplied holder</li> </ul>	<u>3SU1550-0AA10-0AA0</u>
<ul> <li>of the supplied actuator</li> </ul>	<u>3SU1052-2BM60-0AA0</u>
Enclosure	
number of command points	1
Actuator	
design of the actuating element	Selector, short
principle of operation of the actuating element	momentary contact, 2x45° (10:30 h/12 h/13:30 h), return on both sides
product extension optional light source	Yes
color of the actuating element	white
material of the actuating element	plastic
shape of the actuating element	round
outer diameter of the actuating element	32.3 mm
number of contact modules	2
number of switching positions	3
actuating angle	
clockwise	45°
anticlockwise	45°
Front ring	
product component front ring	Yes
design of the front ring	standard
material of the front ring	Metal, high gloss
color of the front ring	silver
Holder	
material of the holder	Plastic
Display	
number of LED modules	0
General technical data	
product function positive opening	Yes
product component light source	No
insulation voltage rated value	500 V
degree of pollution	3
type of voltage of the operating voltage	AC/DC

surge voltage resistance rated value	6 kV
protection class IP	IP66, IP67, IP69(IP69K)
of the terminal	IP20, clamping screw tightened
degree of protection NEMA rating	1, 2, 3, 3R, 4, 4X, 12, 13
shock resistance	
<ul> <li>according to IEC 60068-2-27</li> </ul>	sinusoidal half-wave 15g / 11 ms
vibration resistance	
according to IEC 60068-2-6	10 500 Hz: 5g
operating frequency maximum	1 800 1/h
mechanical service life (operating cycles) typical	1 000 000
electrical endurance (operating cycles) typical	10 000 000
thermal current	10 A
reference code according to IEC 81346-2	S
continuous current of the C characteristic MCB	10 A; for a short-circuit current smaller than 400 A
continuous current of the quick DIAZED fuse link	10 A
continuous current of the DIAZED fuse link gG	10 A
Substance Prohibitance (Date)	10/01/2014
	10/0 1/2014
operating voltage • at AC	
	5 500 \/
— at 50 Hz rated value	5 500 V
— at 60 Hz rated value	5 500 V
at DC rated value	5 500 V
Power Electronics	
contact reliability	One maloperation per 100 million (17 V, 5 mA), one maloperation per 10 million (5 V, 1 mA)
Auxiliary circuit	
	Cilvereller
design of the contact of auxiliary contacts	Silver alloy
number of NC contacts for auxiliary contacts	2
number of NO contacts for auxiliary contacts	2
Connections/ Terminals	
type of electrical connection	screw-type terminals
• • • • •	
of modules and accessories	Screw-type terminal
type of connectable conductor cross-sections	
	Screw-type terminal 2x (0.5 0.75 mm²)
type of connectable conductor cross-sections	
type of connectable conductor cross-sections <ul> <li>solid with core end processing</li> </ul>	2x (0.5 0.75 mm²)
<ul> <li>type of connectable conductor cross-sections</li> <li>solid with core end processing</li> <li>solid without core end processing</li> </ul>	2x (0.5 0.75 mm²) 2x (1.0 1.5 mm²)
<ul> <li>type of connectable conductor cross-sections</li> <li>solid with core end processing</li> <li>solid without core end processing</li> <li>finely stranded with core end processing</li> </ul>	2x (0.5 0.75 mm <sup>2</sup> ) 2x (1.0 1.5 mm <sup>2</sup> ) 2x (0.5 1.5 mm <sup>2</sup> )
<ul> <li>type of connectable conductor cross-sections</li> <li>solid with core end processing</li> <li>solid without core end processing</li> <li>finely stranded with core end processing</li> <li>finely stranded without core end processing</li> </ul>	2x (0.5 0.75 mm <sup>2</sup> ) 2x (1.0 1.5 mm <sup>2</sup> ) 2x (0.5 1.5 mm <sup>2</sup> ) 2x (1,0 1,5 mm <sup>2</sup> )
<ul> <li>type of connectable conductor cross-sections</li> <li>solid with core end processing</li> <li>solid without core end processing</li> <li>finely stranded with core end processing</li> <li>finely stranded without core end processing</li> <li>for AWG cables</li> </ul>	2x (0.5 0.75 mm <sup>2</sup> ) 2x (1.0 1.5 mm <sup>2</sup> ) 2x (0.5 1.5 mm <sup>2</sup> ) 2x (1,0 1,5 mm <sup>2</sup> ) 2x (18 14)
<ul> <li>type of connectable conductor cross-sections</li> <li>solid with core end processing</li> <li>solid without core end processing</li> <li>finely stranded with core end processing</li> <li>finely stranded without core end processing</li> <li>for AWG cables</li> <li>tightening torque of the screws in the bracket</li> </ul>	2x (0.5 0.75 mm <sup>2</sup> ) 2x (1.0 1.5 mm <sup>2</sup> ) 2x (0.5 1.5 mm <sup>2</sup> ) 2x (1,0 1,5 mm <sup>2</sup> ) 2x (18 14) 1 1.2 N⋅m
<ul> <li>type of connectable conductor cross-sections <ul> <li>solid with core end processing</li> <li>solid without core end processing</li> <li>finely stranded with core end processing</li> <li>finely stranded without core end processing</li> <li>for AWG cables</li> </ul> </li> <li>tightening torque of the screws in the bracket</li> <li>tightening torque with screw-type terminals</li> </ul>	2x (0.5 0.75 mm <sup>2</sup> ) 2x (1.0 1.5 mm <sup>2</sup> ) 2x (0.5 1.5 mm <sup>2</sup> ) 2x (1,0 1,5 mm <sup>2</sup> ) 2x (18 14) 1 1.2 N⋅m
type of connectable conductor cross-sections         • solid with core end processing         • solid without core end processing         • finely stranded with core end processing         • finely stranded without core end processing         • for AWG cables         tightening torque of the screws in the bracket         tightening torque with screw-type terminals         Safety related data	2x (0.5 0.75 mm <sup>2</sup> ) 2x (1.0 1.5 mm <sup>2</sup> ) 2x (0.5 1.5 mm <sup>2</sup> ) 2x (1,0 1,5 mm <sup>2</sup> ) 2x (18 14) 1 1.2 N·m 0.8 0.9 N·m
type of connectable conductor cross-sections         • solid with core end processing         • solid without core end processing         • finely stranded with core end processing         • finely stranded without core end processing         • for AWG cables         tightening torque of the screws in the bracket         tightening torque with screw-type terminals         Safety related data         B10 value with high demand rate according to SN 31920	2x (0.5 0.75 mm <sup>2</sup> ) 2x (1.0 1.5 mm <sup>2</sup> ) 2x (0.5 1.5 mm <sup>2</sup> ) 2x (1,0 1,5 mm <sup>2</sup> ) 2x (18 14) 1 1.2 N·m 0.8 0.9 N·m
type of connectable conductor cross-sections         • solid with core end processing         • solid without core end processing         • finely stranded with core end processing         • finely stranded without core end processing         • for AWG cables         tightening torque of the screws in the bracket         tightening torque with screw-type terminals         Safety related data         B10 value with high demand rate according to SN 31920         proportion of dangerous failures	2x (0.5 0.75 mm <sup>2</sup> ) 2x (1.0 1.5 mm <sup>2</sup> ) 2x (0.5 1.5 mm <sup>2</sup> ) 2x (1,0 1,5 mm <sup>2</sup> ) 2x (18 14) 1 1.2 N·m 0.8 0.9 N·m 300 000
type of connectable conductor cross-sections         • solid with core end processing         • solid without core end processing         • finely stranded with core end processing         • finely stranded without core end processing         • for AWG cables         tightening torque of the screws in the bracket         tightening torque with screw-type terminals         Safety related data         B10 value with high demand rate according to SN 31920         proportion of dangerous failures         • with low demand rate according to SN 31920	2x (0.5 0.75 mm <sup>2</sup> ) 2x (1.0 1.5 mm <sup>2</sup> ) 2x (0.5 1.5 mm <sup>2</sup> ) 2x (1,0 1,5 mm <sup>2</sup> ) 2x (18 14) 1 1.2 N·m 0.8 0.9 N·m 300 000 20 %
type of connectable conductor cross-sections         • solid with core end processing         • solid without core end processing         • finely stranded with core end processing         • finely stranded without core end processing         • for AWG cables         tightening torque of the screws in the bracket         tightening torque with screw-type terminals         Safety related data         B10 value with high demand rate according to SN 31920         proportion of dangerous failures         • with low demand rate according to SN 31920         • with high demand rate according to SN 31920         failure rate [FIT] with low demand rate according to SN 31920	2x (0.5 0.75 mm <sup>2</sup> ) 2x (1.0 1.5 mm <sup>2</sup> ) 2x (0.5 1.5 mm <sup>2</sup> ) 2x (1,0 1,5 mm <sup>2</sup> ) 2x (18 14) 1 1.2 N·m 0.8 0.9 N·m 300 000 20 % 20 %
type of connectable conductor cross-sections         • solid with core end processing         • solid without core end processing         • finely stranded with core end processing         • finely stranded without core end processing         • for AWG cables         tightening torque of the screws in the bracket         tightening torque with screw-type terminals         Safety related data         B10 value with high demand rate according to SN 31920         proportion of dangerous failures         • with low demand rate according to SN 31920         failure rate [FIT] with low demand rate according to SN 31920         Ambient conditions	2x (0.5 0.75 mm <sup>2</sup> ) 2x (1.0 1.5 mm <sup>2</sup> ) 2x (0.5 1.5 mm <sup>2</sup> ) 2x (1,0 1,5 mm <sup>2</sup> ) 2x (18 14) 1 1.2 N·m 0.8 0.9 N·m 300 000 20 % 20 %
type of connectable conductor cross-sections         • solid with core end processing         • solid without core end processing         • finely stranded with core end processing         • finely stranded without core end processing         • for AWG cables         tightening torque of the screws in the bracket         tightening torque with screw-type terminals         Safety related data         B10 value with high demand rate according to SN 31920         proportion of dangerous failures         • with low demand rate according to SN 31920         failure rate [FIT] with low demand rate according to SN 31920         Ambient conditions         ambient temperature	2x (0.5 0.75 mm <sup>2</sup> ) 2x (1.0 1.5 mm <sup>2</sup> ) 2x (0.5 1.5 mm <sup>2</sup> ) 2x (1,0 1,5 mm <sup>2</sup> ) 2x (18 14) 1 1.2 N·m 0.8 0.9 N·m 300 000 20 % 20 % 100 FIT
type of connectable conductor cross-sections         • solid with core end processing         • solid without core end processing         • finely stranded with core end processing         • finely stranded without core end processing         • for AWG cables         tightening torque of the screws in the bracket         tightening torque with screw-type terminals         Safety related data         B10 value with high demand rate according to SN 31920         proportion of dangerous failures         • with low demand rate according to SN 31920         failure rate [FIT] with low demand rate according to SN 31920         Ambient conditions         ambient temperature         • during operation	2x (0.5 0.75 mm <sup>2</sup> ) 2x (1.0 1.5 mm <sup>2</sup> ) 2x (0.5 1.5 mm <sup>2</sup> ) 2x (1,0 1,5 mm <sup>2</sup> ) 2x (18 14) 1 1.2 N·m 0.8 0.9 N·m 300 000 20 % 20 % 100 FIT -25 +70 °C
type of connectable conductor cross-sections         • solid with core end processing         • solid without core end processing         • finely stranded with core end processing         • finely stranded without core end processing         • for AWG cables         tightening torque of the screws in the bracket         tightening torque with screw-type terminals         Safety related data         B10 value with high demand rate according to SN 31920         proportion of dangerous failures         • with low demand rate according to SN 31920         failure rate [FIT] with low demand rate according to SN 31920         Ambient conditions         ambient temperature         • during operation         • during storage	2x (0.5 0.75 mm <sup>2</sup> ) 2x (1.0 1.5 mm <sup>2</sup> ) 2x (0.5 1.5 mm <sup>2</sup> ) 2x (1,0 1,5 mm <sup>2</sup> ) 2x (18 14) 1 1.2 N·m 0.8 0.9 N·m 300 000 20 % 20 % 100 FIT -25 +70 °C -40 +80 °C
type of connectable conductor cross-sections         • solid with core end processing         • solid without core end processing         • finely stranded with core end processing         • finely stranded without core end processing         • for AWG cables         tightening torque of the screws in the bracket         tightening torque with screw-type terminals         Safety related data         B10 value with high demand rate according to SN 31920         proportion of dangerous failures         • with low demand rate according to SN 31920         failure rate [FIT] with low demand rate according to SN 31920         Ambient conditions         ambient temperature         • during operation	2x (0.5 0.75 mm <sup>2</sup> ) 2x (1.0 1.5 mm <sup>2</sup> ) 2x (0.5 1.5 mm <sup>2</sup> ) 2x (1,0 1,5 mm <sup>2</sup> ) 2x (18 14) 1 1.2 N·m 0.8 0.9 N·m 300 000 20 % 20 % 100 FIT -25 +70 °C
type of connectable conductor cross-sections         • solid with core end processing         • solid without core end processing         • finely stranded with core end processing         • finely stranded without core end processing         • for AWG cables         tightening torque of the screws in the bracket         tightening torque with screw-type terminals         Safety related data         B10 value with high demand rate according to SN 31920         proportion of dangerous failures         • with low demand rate according to SN 31920         failure rate [FIT] with low demand rate according to SN 31920         Ambient conditions         ambient temperature         • during operation         • during storage         environmental category during operation according to IEC	2x (0.5 0.75 mm <sup>2</sup> ) 2x (1.0 1.5 mm <sup>2</sup> ) 2x (0.5 1.5 mm <sup>2</sup> ) 2x (1,0 1,5 mm <sup>2</sup> ) 2x (18 14) 1 1.2 N·m 0.8 0.9 N·m 300 000 20 % 20 % 20 % 100 FIT -25 +70 °C -40 +80 °C 3M6, 3S2, 3B2, 3C3, 3K6 (with relative air humidity of 10 95%, no
type of connectable conductor cross-sections         • solid with core end processing         • solid without core end processing         • finely stranded with core end processing         • finely stranded without core end processing         • for AWG cables         tightening torque of the screws in the bracket         tightening torque with screw-type terminals         Safety related data         B10 value with high demand rate according to SN 31920         proportion of dangerous failures         • with low demand rate according to SN 31920         failure rate [FIT] with low demand rate according to SN 31920         Ambient conditions         ambient temperature         • during operation         • during storage         environmental category during operation according to IEC 60721	2x (0.5 0.75 mm <sup>2</sup> ) 2x (1.0 1.5 mm <sup>2</sup> ) 2x (0.5 1.5 mm <sup>2</sup> ) 2x (1,0 1,5 mm <sup>2</sup> ) 2x (18 14) 1 1.2 N·m 0.8 0.9 N·m 300 000 20 % 20 % 20 % 100 FIT -25 +70 °C -40 +80 °C 3M6, 3S2, 3B2, 3C3, 3K6 (with relative air humidity of 10 95%, no
type of connectable conductor cross-sections         • solid with core end processing         • solid without core end processing         • finely stranded with core end processing         • finely stranded without core end processing         • finely stranded without core end processing         • for AWG cables         tightening torque of the screws in the bracket         tightening torque with screw-type terminals         Safety related data         B10 value with high demand rate according to SN 31920         proportion of dangerous failures         • with low demand rate according to SN 31920         failure rate [FIT] with low demand rate according to SN 31920         Ambient conditions         ambient temperature         • during operation         • during storage         environmental category during operation according to IEC 60721         Installation/ mounting/ dimensions	2x (0.5 0.75 mm <sup>2</sup> ) 2x (1.0 1.5 mm <sup>2</sup> ) 2x (0.5 1.5 mm <sup>2</sup> ) 2x (1.0 1,5 mm <sup>2</sup> ) 2x (18 14) 1 1.2 N·m 0.8 0.9 N·m 300 000 20 % 20 % 20 % 20 % 100 FIT -25 +70 °C -40 +80 °C 3M6, 3S2, 3B2, 3C3, 3K6 (with relative air humidity of 10 95%, no condensation in operation permitted for all devices behind front panel)
type of connectable conductor cross-sections         • solid with core end processing         • solid without core end processing         • finely stranded with core end processing         • finely stranded without core end processing         • for AWG cables         tightening torque of the screws in the bracket         tightening torque with screw-type terminals         Safety related data         B10 value with high demand rate according to SN 31920         proportion of dangerous failures         • with low demand rate according to SN 31920         failure rate [FIT] with low demand rate according to SN 31920         Ambient conditions         ambient temperature         • during operation         • during storage         environmental category during operation according to IEC 60721         Installation/ mounting/ dimensions         fastening method         • of modules and accessories	2x (0.5 0.75 mm <sup>2</sup> ) 2x (1.0 1.5 mm <sup>2</sup> ) 2x (0.5 1.5 mm <sup>2</sup> ) 2x (1,0 1,5 mm <sup>2</sup> ) 2x (18 14) 1 1.2 N·m 0.8 0.9 N·m 300 000 20 % 20 % 20 % 20 % 100 FIT -25 +70 °C -40 +80 °C 3M6, 3S2, 3B2, 3C3, 3K6 (with relative air humidity of 10 95%, no condensation in operation permitted for all devices behind front panel) Front plate mounting
type of connectable conductor cross-sections         • solid with core end processing         • solid without core end processing         • finely stranded with core end processing         • finely stranded without core end processing         • for AWG cables         tightening torque of the screws in the bracket         tightening torque with screw-type terminals         Safety related data         B10 value with high demand rate according to SN 31920         proportion of dangerous failures         • with low demand rate according to SN 31920         failure rate [FIT] with low demand rate according to SN 31920         Ambient conditions         ambient temperature         • during operation         • during storage         environmental category during operation according to IEC 60721         Installation/ mounting/ dimensions         fastening method         • of modules and accessories         height	2x (0.5 0.75 mm <sup>2</sup> ) 2x (1.0 1.5 mm <sup>2</sup> ) 2x (0.5 1.5 mm <sup>2</sup> ) 2x (1,0 1,5 mm <sup>2</sup> ) 2x (18 14) 1 1.2 N·m 0.8 0.9 N·m 300 000 20 % 20 % 20 % 100 FIT -25 +70 °C -40 +80 °C 3M6, 3S2, 3B2, 3C3, 3K6 (with relative air humidity of 10 95%, no condensation in operation permitted for all devices behind front panel) Front plate mounting 40 mm
type of connectable conductor cross-sections         • solid with core end processing         • solid without core end processing         • finely stranded with core end processing         • finely stranded without core end processing         • for AWG cables         tightening torque of the screws in the bracket         tightening torque with screw-type terminals         Safety related data         B10 value with high demand rate according to SN 31920         proportion of dangerous failures         • with low demand rate according to SN 31920         failure rate [FIT] with low demand rate according to SN 31920         Ambient conditions         ambient temperature         • during operation         • during storage         environmental category during operation according to IEC 60721         Installation/ mounting/ dimensions         fastening method         • of modules and accessories         height         width	2x (0.5 0.75 mm <sup>2</sup> ) 2x (1.0 1.5 mm <sup>2</sup> ) 2x (0.5 1.5 mm <sup>2</sup> ) 2x (1,0 1,5 mm <sup>2</sup> ) 2x (18 14) 1 1.2 N·m 0.8 0.9 N·m 300 000 20 % 20 % 20 % 100 FIT -25 +70 °C -40 +80 °C 3M6, 3S2, 3B2, 3C3, 3K6 (with relative air humidity of 10 95%, no condensation in operation permitted for all devices behind front panel) Front plate mounting 40 mm 32.3 mm
type of connectable conductor cross-sections         • solid with core end processing         • solid without core end processing         • finely stranded with core end processing         • finely stranded without core end processing         • for AWG cables         tightening torque of the screws in the bracket         tightening torque with screw-type terminals         Safety related data         B10 value with high demand rate according to SN 31920         proportion of dangerous failures         • with low demand rate according to SN 31920         failure rate [FIT] with low demand rate according to SN 31920         Ambient conditions         ambient temperature         • during operation         • during storage         environmental category during operation according to IEC 60721         Installation/ mounting/ dimensions         fastening method         • of modules and accessories         height         width	2x (0.5 0.75 mm <sup>2</sup> ) 2x (1.0 1.5 mm <sup>2</sup> ) 2x (0.5 1.5 mm <sup>2</sup> ) 2x (1,0 1,5 mm <sup>2</sup> ) 2x (18 14) 1 1.2 N·m 0.8 0.9 N·m 300 000 20 % 20 % 20 % 20 % 100 FIT -25 +70 °C -40 +80 °C 3M6, 3S2, 3B2, 3C3, 3K6 (with relative air humidity of 10 95%, no condensation in operation permitted for all devices behind front panel) Front plate mounting 40 mm 32.3 mm round
type of connectable conductor cross-sections         • solid with core end processing         • solid without core end processing         • finely stranded with core end processing         • finely stranded without core end processing         • for AWG cables         tightening torque of the screws in the bracket         tightening torque with screw-type terminals         Safety related data         B10 value with high demand rate according to SN 31920         proportion of dangerous failures         • with low demand rate according to SN 31920         failure rate [FIT] with low demand rate according to SN 31920         Ambient conditions         ambient temperature         • during operation         • during storage         environmental category during operation according to IEC 60721         Installation/ mounting/ dimensions         fastening method         • of modules and accessories         height         width         shape of the installation opening         mounting diameter	2x (0.5 0.75 mm <sup>2</sup> ) 2x (1.0 1.5 mm <sup>2</sup> ) 2x (0.5 1.5 mm <sup>2</sup> ) 2x (1,0 1,5 mm <sup>2</sup> ) 2x (18 14) 1 1.2 N·m 0.8 0.9 N·m 300 000 20 % 20 % 20 % 20 % 100 FIT -25 +70 °C -40 +80 °C 3M6, 3S2, 3B2, 3C3, 3K6 (with relative air humidity of 10 95%, no condensation in operation permitted for all devices behind front panel) Front plate mounting 40 mm 32.3 mm round 22.3 mm
type of connectable conductor cross-sections         • solid with core end processing         • solid without core end processing         • finely stranded with core end processing         • finely stranded without core end processing         • for AWG cables         tightening torque of the screws in the bracket         tightening torque with screw-type terminals         Safety related data         B10 value with high demand rate according to SN 31920         proportion of dangerous failures         • with low demand rate according to SN 31920         failure rate [FIT] with low demand rate according to SN 31920         Ambient conditions         ambient temperature         • during operation         • during storage         environmental category during operation according to IEC 60721         Installation/ mounting/ dimensions         fastening method         • of modules and accessories         height         width	2x (0.5 0.75 mm <sup>2</sup> ) 2x (1.0 1.5 mm <sup>2</sup> ) 2x (0.5 1.5 mm <sup>2</sup> ) 2x (1,0 1,5 mm <sup>2</sup> ) 2x (18 14) 1 1.2 N·m 0.8 0.9 N·m 300 000 20 % 20 % 20 % 20 % 100 FIT -25 +70 °C -40 +80 °C 3M6, 3S2, 3B2, 3C3, 3K6 (with relative air humidity of 10 95%, no condensation in operation permitted for all devices behind front panel) Front plate mounting 40 mm 32.3 mm round

installation width	32.3 mm
installation depth	71.7 mm
Certificates/ approvals	

Further information

Siemens has decided to exit the Russian market (see here).

https://press.siemens.com/global/en/pressrelease/siemens-wind-down-russian-business

Siemens is working on the renewal of the current EAC certificates.

Please contact your local Siemens office on the status of validity of the EAC certification if you intend to import or offer to supply these products to an EAC relevant market (other than the sanctioned EAEU member states Russia or Belarus).

Information on the packaging

https://support.industry.siemens.com/cs/ww/en/view/109813875

Information- and Downloadcenter (Catalogs, Brochures,...)

https://www.siemens.com/ic10

Industry Mall (Online ordering system)

https://mall.industry.siemens.com/mall/en/en/Catalog/product?mlfb=3SU1150-2BM60-1LA0-Z X90

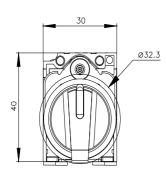
Cax online generator

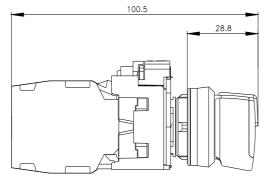
http://support.automation.siemens.com/WW/CAXorder/default.aspx?lang=en&mlfb=3SU1150-2BM60-1LA0-Z X90

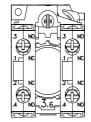
Service&Support (Manuals, Certificates, Characteristics, FAQs,...)

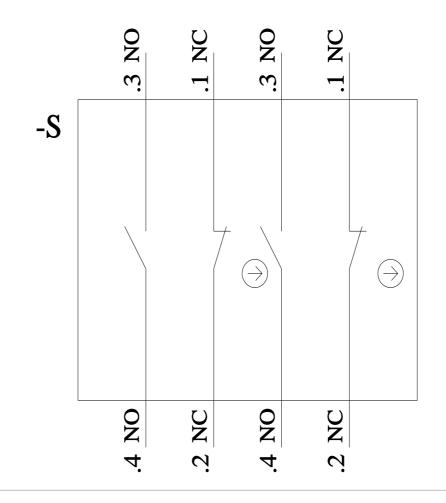
https://support.industry.siemens.com/cs/ww/en/ps/3SU1150-2BM60-1LA0-Z X90

Image database (product images, 2D dimension drawings, 3D models, device circuit diagrams, EPLAN macros, ...) http://www.automation.siemens.com/bilddb/cax\_de.aspx?mlfb=3SU1150-2BM60-1LA0-Z X90&lang=en









last modified:

1/26/2022 🖸

## **Mouser Electronics**

Authorized Distributor

Click to View Pricing, Inventory, Delivery & Lifecycle Information:

Siemens: A6X30143168