SIEMENS

Data sheet

3SU1150-2BL60-3LA0



Selector switch, illuminable, 22 mm, round, metal, shiny, white, selector switch, short, 3 switch positions I-O-II, latching, actuating angle 2x45°, 10:30h/12h/13:30h, with holder, 2x1NO+1NC, Spring-type terminal

product brand name	SIRIUS ACT		
product designation	Selector switches		
design of the product	Complete unit		
product type designation	3SU1		
product line	Metal, shiny, 22 mm		
manufacturer's article number			
 of supplied contact module at position 1 	<u>3SU1400-1AA10-3FA0</u>		
 of supplied contact module at position 2 	3SU1400-1AA10-3FA0		
 of the supplied holder 	<u>3SU1550-0AA10-0AA0</u>		
 of the supplied actuator 	<u>3SU1052-2BL60-0AA0</u>		
Enclosure			
number of command points	1		
Actuator			
design of the actuating element	Selector, short		
principle of operation of the actuating element	latching, 2x45° (10:30 h/12 h/13:30 h)		
product extension optional light source	Yes		
color of the actuating element	white		
material of the actuating element	plastic		
shape of the actuating element	round		
outer diameter of the actuating element	32.3 mm		
number of contact modules	2		
number of switching positions	3		
actuating angle			
clockwise	45°		
anticlockwise	45°		
Front ring			
product component front ring	Yes		
design of the front ring	standard		
material of the front ring	Metal, high gloss		
color of the front ring	silver		
Holder			
material of the holder	Plastic		
Display			
number of LED modules	0		
General technical data			
product function positive opening	Yes		
product component light source	No		
insulation voltage rated value	500 V		
degree of pollution	3		
type of voltage of the operating voltage	AC/DC		

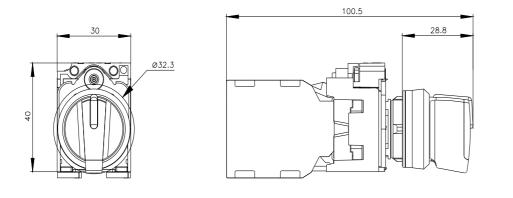
	=		
surge voltage resistance rated value	6 kV		
protection class IP	IP66, IP67, IP69(IP69K)		
of the terminal	IP20		
degree of protection NEMA rating	1, 2, 3, 3R, 4, 4X, 12, 13		
shock resistance			
 according to IEC 60068-2-27 	sinusoidal half-wave 15g / 11 ms		
vibration resistance			
according to IEC 60068-2-6	10 500 Hz: 5g		
operating frequency maximum	1 800 1/h		
mechanical service life (operating cycles) typical			
	1 000 000		
electrical endurance (operating cycles) typical	10 000 000		
thermal current	10 A		
reference code according to IEC 81346-2	S		
continuous current of the C characteristic MCB	10 A; for a short-circuit current smaller than 400 A		
continuous current of the quick DIAZED fuse link	10 A		
continuous current of the DIAZED fuse link gG	10 A		
Substance Prohibitance (Date)	10/01/2014		
operating voltage			
• at AC			
— at 50 Hz rated value	5 500 V		
— at 60 Hz rated value	5 500 V		
at DC rated value	5 500 V		
Power Electronics			
contact reliability	One maloperation per 100 million (17 V, 5 mA), one maloperation per 10 million		
contact reliability	(5 V, 1 mA)		
Auxiliary circuit			
design of the contact of auxiliary contacts	Silver alloy		
number of NC contacts for auxiliary contacts	2		
· · · · · · · · · · · · · · · · · · ·	2		
number of NO contacts for auxiliary contacts	2		
Connections/ Terminals			
type of electrical connection	spring-loaded terminals		
of modules and accessories	Spring-type terminal		
type of connectable conductor cross-sections			
 solid without core end processing 	2x (0.25 1.5 mm²)		
 finely stranded with core end processing 	2x (0.25 0.75 mm²)		
- finally atranded without care and pressering	2x (0.25 1.5 mm²)		
 finely stranded without core end processing 	· · · ·		
 Intely stranded without core end processing for AWG cables 	2x (24 16)		
for AWG cables	2x (24 16)		
for AWG cables tightening torque of the screws in the bracket Safety related data	2x (24 16)		
for AWG cables tightening torque of the screws in the bracket Safety related data B10 value with high demand rate according to SN 31920	2x (24 16) 1 1.2 N·m		
for AWG cables tightening torque of the screws in the bracket Safety related data B10 value with high demand rate according to SN 31920 proportion of dangerous failures	2x (24 16) 1 1.2 N·m 300 000		
for AWG cables tightening torque of the screws in the bracket Safety related data B10 value with high demand rate according to SN 31920 proportion of dangerous failures with low demand rate according to SN 31920	2x (24 16) 1 1.2 N·m 300 000 20 %		
for AWG cables tightening torque of the screws in the bracket Safety related data B10 value with high demand rate according to SN 31920 proportion of dangerous failures with low demand rate according to SN 31920 with high demand rate according to SN 31920	2x (24 16) 1 1.2 N·m 300 000 20 % 20 %		
for AWG cables tightening torque of the screws in the bracket Safety related data B10 value with high demand rate according to SN 31920 proportion of dangerous failures with low demand rate according to SN 31920 with high demand rate according to SN 31920 failure rate [FIT] with low demand rate according to SN 31920	2x (24 16) 1 1.2 N·m 300 000 20 %		
for AWG cables tightening torque of the screws in the bracket Safety related data B10 value with high demand rate according to SN 31920 proportion of dangerous failures with low demand rate according to SN 31920 with high demand rate according to SN 31920 failure rate [FIT] with low demand rate according to SN 31920 Ambient conditions	2x (24 16) 1 1.2 N·m 300 000 20 % 20 %		
for AWG cables tightening torque of the screws in the bracket Safety related data B10 value with high demand rate according to SN 31920 proportion of dangerous failures with low demand rate according to SN 31920 with high demand rate according to SN 31920 with high demand rate according to SN 31920 failure rate [FIT] with low demand rate according to SN 31920 Ambient conditions ambient temperature	2x (24 16) 1 1.2 N·m 300 000 20 % 20 % 100 FIT		
for AWG cables tightening torque of the screws in the bracket Safety related data B10 value with high demand rate according to SN 31920 proportion of dangerous failures with low demand rate according to SN 31920 with high demand rate according to SN 31920 with high demand rate according to SN 31920 failure rate [FIT] with low demand rate according to SN 31920 Ambient conditions ambient temperature o during operation	2x (24 16) 1 1.2 N·m 300 000 20 % 20 % 100 FIT -25 +70 °C		
for AWG cables tightening torque of the screws in the bracket Safety related data B10 value with high demand rate according to SN 31920 proportion of dangerous failures with low demand rate according to SN 31920 with high demand rate according to SN 31920 with high demand rate according to SN 31920 failure rate [FIT] with low demand rate according to SN 31920 Ambient conditions ambient temperature	2x (24 16) 1 1.2 N·m 300 000 20 % 20 % 100 FIT -25 +70 °C -40 +80 °C		
for AWG cables tightening torque of the screws in the bracket Safety related data B10 value with high demand rate according to SN 31920 proportion of dangerous failures with low demand rate according to SN 31920 with high demand rate according to SN 31920 with high demand rate according to SN 31920 failure rate [FIT] with low demand rate according to SN 31920 Ambient conditions ambient temperature	2x (24 16) 1 1.2 N·m 300 000 20 % 20 % 100 FIT -25 +70 °C		
for AWG cables tightening torque of the screws in the bracket Safety related data B10 value with high demand rate according to SN 31920 proportion of dangerous failures with low demand rate according to SN 31920 with high demand rate according to SN 31920 with high demand rate according to SN 31920 failure rate [FIT] with low demand rate according to SN 31920 failure rate [FIT] with low demand rate according to SN 31920 Ambient conditions ambient temperature	2x (24 16) 1 1.2 N·m 300 000 20 % 20 % 20 % 100 FIT -25 +70 °C -40 +80 °C 3M6, 3S2, 3B2, 3C3, 3K6 (with relative air humidity of 10 95%, no		
for AWG cables tightening torque of the screws in the bracket Safety related data B10 value with high demand rate according to SN 31920 proportion of dangerous failures with low demand rate according to SN 31920 with high demand rate according to SN 31920 with high demand rate according to SN 31920 failure rate [FIT] with low demand rate according to SN 31920 Ambient conditions ambient temperature	2x (24 16) 1 1.2 N·m 300 000 20 % 20 % 20 % 100 FIT -25 +70 °C -40 +80 °C 3M6, 3S2, 3B2, 3C3, 3K6 (with relative air humidity of 10 95%, no		
for AWG cables tightening torque of the screws in the bracket Safety related data B10 value with high demand rate according to SN 31920 proportion of dangerous failures with low demand rate according to SN 31920 with high demand rate according to SN 31920 with high demand rate according to SN 31920 failure rate [FIT] with low demand rate according to SN 31920 failure rate [FIT] with low demand rate according to SN 31920 Ambient conditions ambient temperature	2x (24 16) 1 1.2 N·m 300 000 20 % 20 % 100 FIT -25 +70 °C -40 +80 °C 3M6, 3S2, 3B2, 3C3, 3K6 (with relative air humidity of 10 95%, no		
for AWG cables tightening torque of the screws in the bracket Safety related data B10 value with high demand rate according to SN 31920 proportion of dangerous failures with low demand rate according to SN 31920 with high demand rate according to SN 31920 with high demand rate according to SN 31920 failure rate [FIT] with low demand rate according to SN 31920 failure rate [FIT] with low demand rate according to SN 31920 Ambient conditions ambient temperature	2x (24 16) 1 1.2 N·m 300 000 20 % 20 % 20 % 100 FIT -25 +70 °C -40 +80 °C 3M6, 3S2, 3B2, 3C3, 3K6 (with relative air humidity of 10 95%, no condensation in operation permitted for all devices behind front panel)		
 for AWG cables tightening torque of the screws in the bracket Safety related data B10 value with high demand rate according to SN 31920 proportion of dangerous failures with low demand rate according to SN 31920 with high demand rate according to SN 31920 with high demand rate according to SN 31920 with high demand rate according to SN 31920 failure rate [FIT] with low demand rate according to SN 31920 Ambient conditions ambient temperature during operation during storage environmental category during operation according to IEC 60721 Installation/ mounting/ dimensions fastening method of modules and accessories 	2x (24 16) 1 1.2 N·m 300 000 20 % 20 % 100 FIT -25 +70 °C -40 +80 °C 3M6, 3S2, 3B2, 3C3, 3K6 (with relative air humidity of 10 95%, no condensation in operation permitted for all devices behind front panel) Front plate mounting		
for AWG cables tightening torque of the screws in the bracket Safety related data B10 value with high demand rate according to SN 31920 proportion of dangerous failures with low demand rate according to SN 31920 with high demand rate according to SN 31920 with high demand rate according to SN 31920 failure rate [FIT] with low demand rate according to SN 31920 Ambient conditions ambient temperature	2x (24 16) 1 1.2 N·m 300 000 20 % 20 % 100 FIT -25 +70 °C -40 +80 °C 3M6, 3S2, 3B2, 3C3, 3K6 (with relative air humidity of 10 95%, no condensation in operation permitted for all devices behind front panel) Front plate mounting 40 mm		
 for AWG cables tightening torque of the screws in the bracket Safety related data B10 value with high demand rate according to SN 31920 proportion of dangerous failures with low demand rate according to SN 31920 with high demand rate according to SN 31920 with high demand rate according to SN 31920 with high demand rate according to SN 31920 failure rate [FIT] with low demand rate according to SN 31920 Ambient conditions ambient temperature during operation during storage environmental category during operation according to IEC 60721 Installation/ mounting/ dimensions fastening method of modules and accessories height width shape of the installation opening 	2x (24 16) 1 1.2 N·m 300 000 20 % 20 % 20 % 100 FIT -25 +70 °C -40 +80 °C 3M6, 3S2, 3B2, 3C3, 3K6 (with relative air humidity of 10 95%, no condensation in operation permitted for all devices behind front panel) Front plate mounting 40 mm 32.3 mm		
 for AWG cables tightening torque of the screws in the bracket Safety related data B10 value with high demand rate according to SN 31920 proportion of dangerous failures with low demand rate according to SN 31920 with high demand rate according to SN 31920 with high demand rate according to SN 31920 with high demand rate according to SN 31920 failure rate [FIT] with low demand rate according to SN 31920 Ambient conditions ambient temperature during operation during storage environmental category during operation according to IEC 60721 Installation/ mounting/ dimensions fastening method of modules and accessories height width shape of the installation opening mounting diameter 	2x (24 16) 1 1.2 N·m 300 000 20 % 20 % 100 FIT -25 +70 °C -40 +80 °C 3M6, 3S2, 3B2, 3C3, 3K6 (with relative air humidity of 10 95%, no condensation in operation permitted for all devices behind front panel) Front plate mounting 40 mm 32.3 mm round 22.3 mm		
 for AWG cables tightening torque of the screws in the bracket Safety related data B10 value with high demand rate according to SN 31920 proportion of dangerous failures with low demand rate according to SN 31920 with high demand rate according to SN 31920 with high demand rate according to SN 31920 with high demand rate according to SN 31920 with high demand rate according to SN 31920 failure rate [FIT] with low demand rate according to SN 31920 Ambient conditions ambient temperature during operation during storage environmental category during operation according to IEC 60721 Installation/ mounting/ dimensions fastening method of modules and accessories height width shape of the installation opening mounting diameter positive tolerance of installation diameter 	2x (24 16) 1 1.2 N·m 300 000 20 % 20 % 20 % 100 FIT -25 +70 °C -40 +80 °C 3M6, 3S2, 3B2, 3C3, 3K6 (with relative air humidity of 10 95%, no condensation in operation permitted for all devices behind front panel) Front plate mounting 40 mm 32.3 mm round 22.3 mm 0.4 mm		
 for AWG cables tightening torque of the screws in the bracket Safety related data B10 value with high demand rate according to SN 31920 proportion of dangerous failures with low demand rate according to SN 31920 with high demand rate according to SN 31920 with high demand rate according to SN 31920 failure rate [FIT] with low demand rate according to SN 31920 Ambient conditions ambient temperature during operation during storage environmental category during operation according to IEC 60721 Installation/ mounting/ dimensions fastening method of modules and accessories height width shape of the installation opening mounting diameter positive tolerance of installation diameter mounting height 	2x (24 16) 1 1.2 N·m 300 000 20 % 20 % 20 % 100 FIT -25 +70 °C -40 +80 °C 3M6, 3S2, 3B2, 3C3, 3K6 (with relative air humidity of 10 95%, no condensation in operation permitted for all devices behind front panel) Front plate mounting 40 mm 32.3 mm round 22.3 mm 0.4 mm 28.8 mm		
 for AWG cables tightening torque of the screws in the bracket Safety related data B10 value with high demand rate according to SN 31920 proportion of dangerous failures with low demand rate according to SN 31920 with high demand rate according to SN 31920 with high demand rate according to SN 31920 with high demand rate according to SN 31920 with high demand rate according to SN 31920 failure rate [FIT] with low demand rate according to SN 31920 Ambient conditions ambient temperature during operation during storage environmental category during operation according to IEC 60721 Installation/ mounting/ dimensions fastening method of modules and accessories height width shape of the installation opening mounting diameter positive tolerance of installation diameter 	2x (24 16) 1 1.2 N·m 300 000 20 % 20 % 20 % 100 FIT -25 +70 °C -40 +80 °C 3M6, 3S2, 3B2, 3C3, 3K6 (with relative air humidity of 10 95%, no condensation in operation permitted for all devices behind front panel) Front plate mounting 40 mm 32.3 mm round 22.3 mm 0.4 mm		

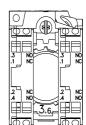
Certificates/ approvals						
General Product App	roval				Declaration of Con- formity	
(SP) M		<u>Confirmation</u>		EHC	CE EG-Konf.	
Declaration of Con- formity	Test Certificates		Marine / Shipping			
UK CA	Special Test Certific- ate	Type Test Certific- ates/Test Report	ABS	Llovd's Register uts	PRS	
Marine / Shipping	other	Environment				
RINA	<u>Confirmation</u>	Environmental Con- firmations				
Further information Siemens has decided to exit the Russian market (see here). https://press.siemens.com/global/en/pressrelease/siemens-wind-down-russian-business Siemens is working on the renewal of the current EAC certificates. Please contact your local Siemens office on the status of validity of the EAC certification if you intend to import or offer to supply these products to an EAC relevant market (other than the sanctioned EAEU member states Russia or Belarus). Information on the packaging https://support.industry.siemens.com/cs/ww/en/view/109813875 Information- and Downloadcenter (Catalogs, Brochures,) https://www.siemens.com/ic10						

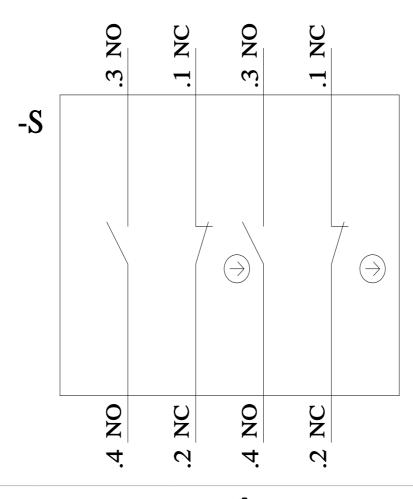
Industry Mall (Online ordering system) https://mall.industry.siemens.com/mall/en/en/Catalog/product?mlfb=3SU1150-2BL60-3LA0

Cax online generator

Cax online generator <u>http://support.automation.siemens.com/WW/CAXorder/default.aspx?lang=en&mlfb=3SU1150-2BL60-3LA0</u> Service&Support (Manuals, Certificates, Characteristics, FAQs,...) <u>https://support.industry.siemens.com/cs/ww/en/ps/3SU1150-2BL60-3LA0</u> Image database (product images, 2D dimension drawings, 3D models, device circuit diagrams, EPLAN macros, ...) <u>http://www.automation.siemens.com/bilddb/cax_de.aspx?mlfb=3SU1150-2BL60-3LA0&lang=en</u>







last modified:

1/26/2022 🖸

Subject to change without notice © Copyright Siemens

Mouser Electronics

Authorized Distributor

Click to View Pricing, Inventory, Delivery & Lifecycle Information:

Siemens: 3SU11502BL603LA0